State Report : Tamil Nadu (Key Findings at a Glance)

Submitted to :

National Commission for Protection of Child Rights, 5th Floor, Chanderlok Building, 36, Janpath, New Delhi 110001

Submitted by :



Social Audit of CCIs

State Report : Tamil Nadu (Key Findings at a Glance)

Submitted to :

National Commission for Protection of Child Rights, 5th Floor, Chanderlok Building, 36, Janpath, New Delhi 110001

Submitted by :



Contents: List of Tables

Table -1 :	Type of CCIs	1
Table -2 :	Distribution of CCIs by the Gender of Children	1
Table -3 :	Type of Management of CCI	2
Table -4 :	Registration of CCIs under SR/ Trust/ Companies Act	2
Table -5 :	Registration of CCIs under JJ Act	2
Table -6 :	Constitution of Management Committee (MC)	3
Table -7 :	MC Meetings Conducted as per JJ Act	3
Table -8 :	Proportion of CCIs having Adequate Staffing as per JJ Act	4
Table -9 :	Training Organised for the Staff on Key Topics	4
Table -10 :	Physical Infrastructure as per JJ Act	5
Table -11 :	Display of Essential Details	6
Table -12 :	Availability of Clear Guidelines regarding Access of Staff/ Visitors in Identified Areas	; 6
Table -13 :	Privacy in Toilets and Bathing Areas	7
Table -14 :	Availability of Basic Emergency Medical Care Equipment	7
Table -15 :	Availability of Child Friendly Exclusive Bathrooms/ Bathing Areas as per Norms.	8
Table -16 :	Availability of Child Friendly Exclusive Toilets as per Norms	8
Table -17 :	Availability of Safe & Purified Drinking Water Storage	8
Table -18 :	Availability and Accessibility of Enough/ Safe Toys for Children	9
Table -19 :	Availability and Provision of Individual Beds to Children	9
Table -20 :	Segregation of Children according to Age-Group for Stay & Activities	9
Table -21 :	Availability of Written Child Protection Policy	10
Table -22 :	Adherence to the Child Protection Policy by Staff & Management	10
Table -23 :	Availability of Grievance Redressal Mechanisms	11
Table -24 :	Adequate Measures to Prevent Any Form of Physical/ Emotional Abuse of Children that Results in Mental or Physical Pain/ Discomfort/ Trauma	t 11
Table -25 :	Following of a Daily Routine of Activities	12

Table -26:	Daily routine Prepared in Consultation with the Children's Committee and/ or with	
	Children's Participation	12
Table -27 :	Meals Planned in Consultation with Children	12
Table -28 :	Meals Provided in accordance with Prescribed Norms/ Diet Scale	13
Table -29 :	Provision of Individual, Clean, Seasonal & Age Appropriate Clothes, Articles & Toilet as per Norms	ries 13
Table -30 :	Provision of Individual, Clean, Seasonally Appropriate Mats & Sleeping Materials as Norms	per 13
Table -31:	Health Check-up of Every Child at the Time of Admission	14
Table -32 :	Educational Assessment of Every Child and Addressing their Need based on the Same	14
Table -33 :	Provision of Age appropriate Formal Education to All Children	15
Table -34 :	Availability of Counselor's Report/ Case History of Each Child	15
Table -35:	Availability of Initial Reports of Interaction with the Child	15
Table -36 :	Maintenance of Prescribed Registers	16
Table -37:	Availability of Detailed Information about the Sources of Funding	17
Table -38:	Various Sources of Funding Reported by the CCIs	17
Table -38a:	Number of Sources of Funding Reported by the CCIs	18
Table -38b :	: FCRA Funding vis-à-vis FCRA Registration in CCIs	18
Table -39 :	Inspection of the CCIs by the Inspection Committee	19
Table -40 :	Provision of Feedback by the Inspection Committee	19
Table -41 :	Nature of Feedback Provided by the Inspection Committee	19
Table -42:	Inspection of the CCIs by the Child Welfare Committee/ JJ Board	20
Table -43 :	Provision of Feedback by the Child Welfare Committee/ JJ Board	20
Table -44 :	Nature of Feedback Provided by the Child Welfare Committee/ JJ Board	20
Table -45 :	Established Linkages of CCIs for Restoration & Rehabilitation of Children	21

Contents: List of Charts

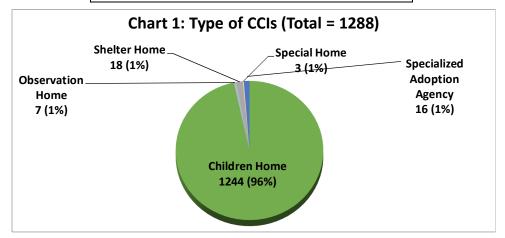
Chart -1 :	Type of CCIs	1
Chart -2 :	Distribution of CCIs by the Gender of Children	1
Chart -3 :	Type of Management of CCI	2
Chart -4 :	Registration of CCIs under SR/ Trust/ Companies Act	2
Chart -5 :	Registration of CCIs under JJ Act	2
Chart -6 :	Constitution of Management Committee (MC)	3
Chart -7 :	MC Meetings Conducted as per JJ Act	3
Chart -8 :	Proportion of CCIs having Adequate Staffing as per JJ Act	4
Chart -9 :	Training Organised for the Staff on Key Topics	5
Chart -10 :	Physical Infrastructure as per JJ Act	5
Chart -11 :	Display of Essential Details	6
Chart -12 :	Availability of Clear Guidelines regarding Access of Staff/ Visitors in Identified Areas	56
Chart -13 :	Privacy in Toilets and Bathing Areas	7
Chart -14 :	Availability of Basic Emergency Medical Care Equipment	7
Chart -15 :	Availability of Child Friendly Exclusive Bathrooms/ Bathing Areas as per Norms.	8
Chart -16 :	Availability of Child Friendly Exclusive Toilets as per Norms	8
Chart -17 :	Availability of Safe & Purified Drinking Water Storage	8
Chart -18 :	Availability and Accessibility of Enough/ Safe Toys for Children	9
Chart -19 :	Availability and Provision of Individual Beds to Children	9
Chart -20 :	Segregation of Children according to Age-Group for Stay & Activities	9
Chart -21 :	Availability of Written Child Protection Policy	10
Chart -22 :	Adherence to the Child Protection Policy by Staff & Management	10
Chart -23 :	Availability of Grievance Redressal Mechanisms	11
Chart -24 :	Adequate Measures to Prevent Any Form of Physical/Emotional Abuse of Children that Results in Mental or Physical Pain/Discomfort/Trauma	t 11
Chart -25 :	Following of a Daily Routine of Activities	12

Chart -26:	Daily routine Prepared in Consultation with the Children's Committee and/ or with	
	Children's Participation	12
Chart -27 :	Meals Planned in Consultation with Children	12
Chart -28 :	Meals Provided in accordance with Prescribed Norms/ Diet Scale	13
Chart -29 :	Provision of Individual, Clean, Seasonal & Age Appropriate Clothes, Articles & Toilet as per Norms	ries 13
Chart -30 :	Provision of Individual, Clean, Seasonally Appropriate Mats & Sleeping Materials as	per
	Norms	13
Chart -31:	Health Check-up of Every Child at the Time of Admission	14
Chart -32 :	Educational Assessment of Every Child and Addressing their Need based on the Same	14
Chart -33 :	Provision of Age appropriate Formal Education to All Children	15
Chart -34 :	Availability of Counselor's Report/ Case History of Each Child	15
Chart -35:	Availability of Initial Reports of Interaction with the Child	15
Chart -36 :	Maintenance of Prescribed Registers	16
Chart -37:	Availability of Detailed Information about the Sources of Funding	17
Chart -38:	Various Sources of Funding Reported by the CCIs	17
Chart -38a:	Number of Sources of Funding Reported by the CCIs	18
Chart -38b:	FCRA Funding vis-à-vis FCRA Registration in CCIs	18
Chart -39 :	Inspection of the CCIs by the Inspection Committee	19
Chart -40 :	Provision of Feedback by the Inspection Committee	19
Chart -41 :	Nature of Feedback Provided by the Inspection Committee	19
Chart -42:	Inspection of the CCIs by the Child Welfare Committee/ JJ Board	20
Chart -43 :	Provision of Feedback by the Child Welfare Committee/ JJ Board	20
Chart -44 :	Nature of Feedback Provided by the Child Welfare Committee/ JJ Board	20
Chart -45 :	Established Linkages of CCIs for Restoration & Rehabilitation of Children	21

1. Type of CCIs (Total = 1288)

There are five types of Juvenile Justice Institutions/ Child Care Institutions (CCI) that exist in India – Children's Home/ Fit Facility, Shelter Home/ Open Shelter, Specialized Adoption Agency, Observation Home, and Special Home/ Place of Safety. The following table (Table 1) gives the CCI wise break-up for the state of Tamil Nadu.

Table 1: Types of CCIs				
ССІ Туре	Count	%		
Children Home	1244	96.6		
Observation Home	7	.5		
Shelter Home	18	1.4		
Special Home	3	.2		
Specialized Adoption Agency	16	1.2		
Total	1288	100.0		
Based on observation and records of CCIs.				



2. Distribution of CCIs by the Gender of Children

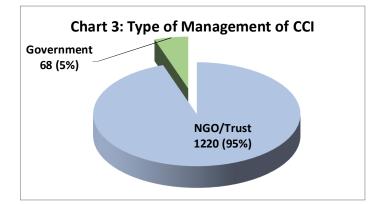
Tamil Nadu has a total of 1288 CCIs for accommodating children; either girls or boys or both. The Table below (Table 2) gives details of the distribution of CCIs by the gender of the children.

Table 2: Distrib Gender	ution of CC of Children	-	Chart 2: Distribution o of Chil	-
Gender Type	Number	Percent	or chi	uren
Only Boys	398	30.9		
Only Girls	443	34.4	Both Boys	
Both Boys & Girls	447	34.7	& Girls	Only Boys
Total	1288	100.0	447 (35%)	398 (31%)
Based on observation and	d records of CCI	s.		
			Only 443 (

3. Type of Management of CCI

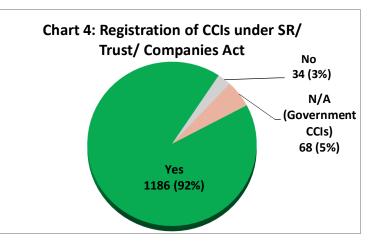
As per the provisions laid out under Section 50(1) of JJ Act 2015, CCIs could be established by every district or group of districts, either by itself or through voluntary or non-governmental organizations. The CCI wise break-up on basis of type of management is tabulated below (Table 3).

Table 3: Type of Management of CCI				
Management Type Number Percent				
NGO,Trust	1220	94.7		
Government 68 5.3				
Total 1288 100.0				
Based on responses of the management of CCIs.				



4. Registration of CCIs under SR/ Trust/ Companies Act

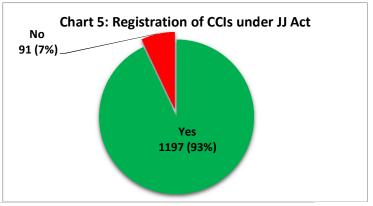
Table 4 : Registration of CCIs under SR/ Trust/ Companies Act				
Response	Number	Percent		
Yes	1186	92.1		
No	34	2.6		
N/A* (Government CCls)	68	5.3		
Total	1288	100.0		
*: Government CCIs need not be registered under SR/ Trust/ Companies Act. Based on records and responses given by the management of CCIs.				



5. Registration of CCIs under JJ Act

According to Rule 21 (JJ Model Rules, 2016) and Section 41 (JJ Act, 2015), at the time of registration, the State Government shall determine and record capacity & purpose of the institution; and shall register the institution as a Children's Home/ Open Shelter/ Specialized Adoption Agency/ Observation Home/ Special Home (Place of Safety), as the case may be.

Table 5: Registration of CCIs under JJ Act						
Response Number Percent						
Yes	1197	92.9				
No	91	7.1				
Total 1288 100.0						
Based on records and responses given by the management of CCIs.						

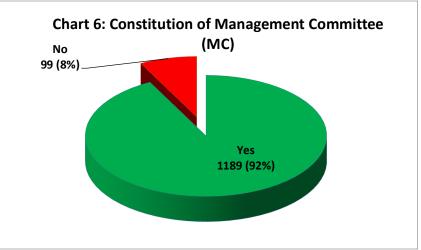


6. Constitution of Management Committee (MC):

According to the JJ Model Rules, 2016; Rule 39(1), every Child Care Institution shall have a Management Committee for the management of the institution and monitoring the progress of

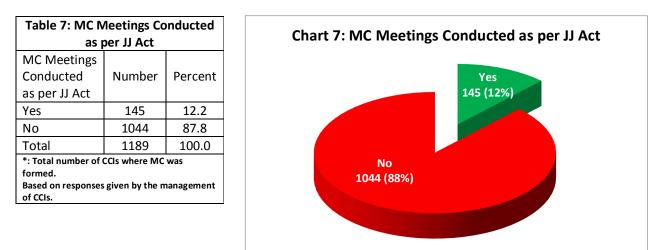
Table 6: Constitution of Management Committee (MC)					
Response Number Percent					
Yes	1189	92.3			
No	99	7.7			
Total 1288 100.0					
Based on responses given by the management of CCIs.					

every child.



7. MC Meetings Conducted as per JJ Act

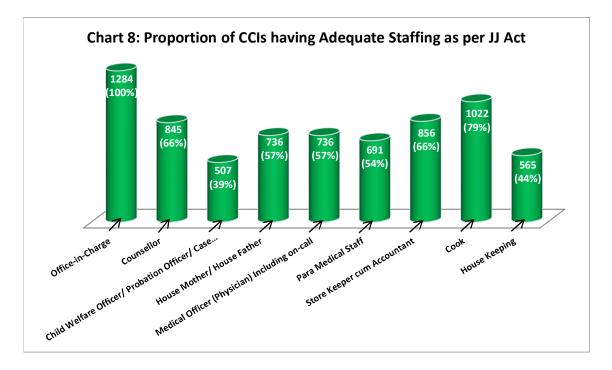
According to the JJ Model Rules, 2016; Rule 39(4), the Management Committee shall meet at least once every month to consider and review the functioning of Child Care Institution.



8. Proportion of CCIs having Adequate Staffing as per JJ Act

According to the JJ Model Rules, 2016, staffing pattern for a Child Care Institution has been specified in Rule 26(7). The number of posts in each category of staff shall be fixed on the basis of capacity of the institution and shall proportionately increase with the increase in the capacity of the institution [Rule 26(3)]. Abiding by these rules, the staffing pattern was thus adjusted for Child Care Institutions covered in this study.

Table 8 : Proportion of CCIs having Adequate Staffing as per JJ Act			
Ctaff Damagned	Ye	Yes	
Staff Personnel	Count	%	
Office-in-Charge	1284	99.7%	
Counsellor	845	65.6%	
Child Welfare Officer/ Probation Officer/ Case Worker	507	39.4%	
House Mother/ House Father	736	57.1%	
Medical Officer (Physician) Including on-call	736	57.1%	
Para Medical Staff	691	53.6%	
Store Keeper cum Accountant	856	66.5%	
Cook	1022	79.3%	
House Keeping	565	43.9%	
The total of percentages may exceed 100 due to multiple responses. Based on observation and records of CCIs.			

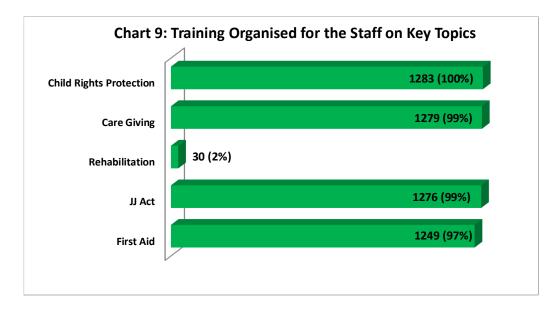


9. Training Organised for the Staff on Key Topics

According to Rule 89(1) [JJ Model Rules, 2016], the State Government shall provide for training of personnel appointed under the Act and the rules and each category of staff, keeping in view with their statutory responsibilities and specific job requirements. In addition, Rule 34[3(vi]) suggests that every institution to have first aid kit and all staff to be trained in handling first aid.

Table 9: Training Organised for the Staff on Key Topics				
KauTaniaa	Y	'es		
Key Topics	Count	%		
Child Rights Protection	1283	99.6%		
Care Giving	1279	99.3%		

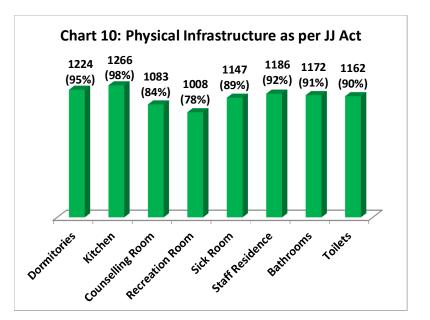
Rehabilitation	30	2.3%	
JJ Act	1276	99.1%	
First Aid	1249	97.0%	
The total of percentages may exceed 100 due to			
multiple responses.			
Based on records of CCIs.			



10. Physical Infrastructure as per JJ Act

According to Rule 10(i) (JJ Model Rules, 2016), all institutions shall make provision of first-aid kit, fire extinguishers in kitchen, recreation room, dormitories, store rooms and counseling room.

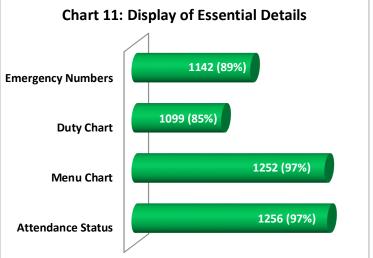
Table 10: Physical Infrastructure as per		
11	Act	
Physical	Yes	
Infrastructure	Count	%
Dormitories	1224	95.0%
Kitchen	1266	98.3%
Counselling Room	1083	84.1%
Recreation Room	1008	78.3%
Sick Room	1147	89.1%
Staff Residence	1186	92.1%
Bathrooms	1172	91.0%
Toilets	1162	90.2%
The total of percentages may exceed 100 due to multiple responses. Based on observation of CCIs.		



11. Display of Essential Details

- According to Rule 67[5(iii)] (JJ Model Rules, 2016), a duty roster shall be prepared and displayed at some prominent place in the premises of the Child Care Institution by the Person-in-charge.
- According to Rule 33(5) (JJ Model Rules, 2016), the menu for the day shall be prepared in consultation with the Children's Committee and shall be displayed in the dining hall.
- According to Rule 77(1) (JJ Model Rules, 2016), the Person-In-Charge shall maintain registers and forms under the JJ Model rules, 2016.
- According to Rule 36(5) (JJ Model Rules, 2016), regularity of the education programme and attendance of the children shall be ensured.


Essential Details		Yes	
Essential Details	Count	%	
Emergency Numbers	1142	88.7%	Emer
Duty Chart	1099	85.3%	
Menu Chart	1252	97.2%	
Attendance Status	1256	97.5%	
The total of percentages ma multiple responses. Based on observation of CCIs.	ay exceed 10	00 due to	



12. Availability of Clear Guidelines regarding Access of Staff/ Visitors in Identified Areas

According to Rule 78(5), the Person-In-Charge shall take all steps to inform the visitors to maintain the dignity of the children.

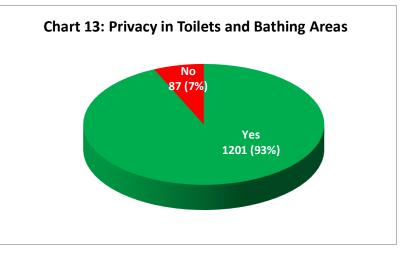
Table 12: Availability of Clear Guidelines regarding Access of Staff/ Visitors in Identified Areas			
Response	Number	Percent	
Yes	1122	87.1	
No	166	12.9	
Total 1288 100.0			
Based on observation of CCIs.			



13. Privacy in Toilets and Bathing Areas

According to Rule 67(12) [JJ Model Rules, 2016], Closed Circuit Television cameras may be installed at all key points such as all entry and exit points to the Child Care Institution, reception, corridors, kitchen, pantry or store room, dormitories, entry and exit points of the washrooms with due regard to the privacy and dignity of the children.

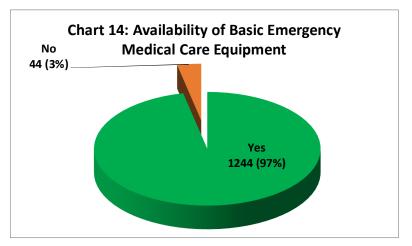
Table 13: Privacy in Toilets and Bathing Areas		
Response	Number	Percent
Yes	1201	93.2
No	87	6.8
Total	1288	100.0
Based on observation of CCIs.		



14. Availability of Basic Emergency Medical Care Equipment

According to Rule 34(6) [JJ Model Rules, 2016], the State Government through the District Child Protection Unit shall make provisions for those children diagnosed with special problems such as hormonal problems, immuno-compromised diseases, physical and mental disabilities on the recommendation of the medical officer.

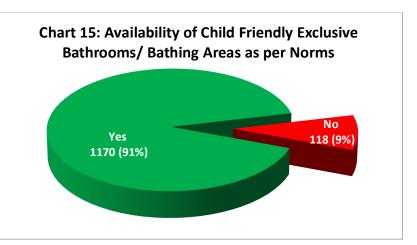
Table 14: Availability of Basic Emergency Medical Care Equipment		
Response	Number	Percent
Yes	1244	96.6
No	44	3.4
Total	1288	100.0
Based on observation of CCIs.		



15. Availability of Child Friendly Exclusive Bathrooms/ Bathing Areas as per Norms

According to Rule 31[1(viii)] (JJ Model Rules, 2016), every Child Care Institution shall have sufficient number of well-lit and airy bathrooms with proper fittings in the proportion of at least one bath room for ten children.

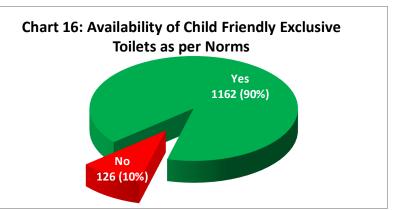
Table 15: Availability of Child Friendly Exclusive Bathrooms/ Bathing Areas as per Norms			
Response	Number	Percent	
Yes	1170	90.8	
No 118 9.2			
Total	1288	100.0	
Based on observation of CCIs.			



16. Availability of Child Friendly Exclusive Toilets as per Norms

According to Rule 31[1(vii)] (JJ Model Rules, 2016), every Child Care Institution shall have sufficient number of well-lit and airy toilets with proper fittings in the proportion of at least one toilet for seven children.

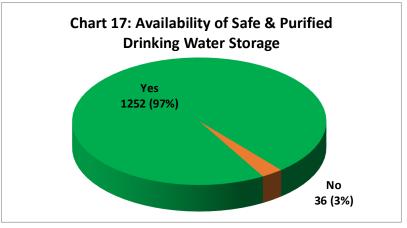
Table 16: Availability of Child		
Friendly Exclusive Toilets as		
per Norms		
Response	Number	Percent
Yes	1162	90.2
No 126 9.8		
Total	1288	100.0
Based on observation of CCIs.		



17. Availability of Safe & Purified Drinking Water Storage

According to Rule 31[1(i)] (JJ Model Rules, 2016), every Child Care Institution shall have sufficient treated drinking water; water filters or RO shall be installed at multiple locations in the premises for easy access such as kitchen, dormitory, recreational rooms etc.

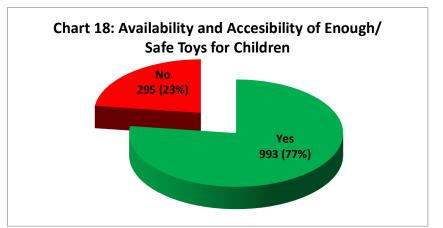
	-	y of Safe & ter Storage
Response	Number	Percent
Yes	1252	97.2
No	36	2.8
Total	1288	100.0
Based on obse	rvation of CCIs.	•



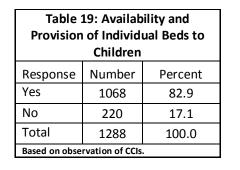
18. Availability and Accessibility of Enough/ Safe Toys for Children

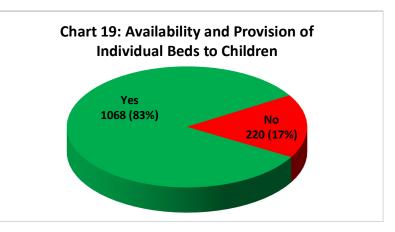
According to Rule 38(2) (JJ Model Rules, 2016), sufficient space shall be made available for outdoor sports and games.

Table 18: Availability and Accessibility of Enough/ Safe Toys for Children			
Number	Percent		
993	77.1		
295	22.9		
Total 1288 100.0			
Based on observation of CCIs.			
	5 for Childr Number 993 295 1288		



19. Availability and Provision of Individual Beds to Children



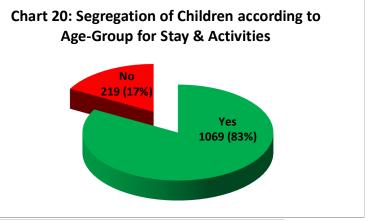


20. Segregation of Children according to Age-Group for Stay & Activities

According to Rule 39(2) (JJ Model Rules, 2016), in order to ensure proper care and treatment as per the individual care plans, children shall be grouped on the basis of age, nature of offence or kind of care required, physical and mental health and length of

stay.

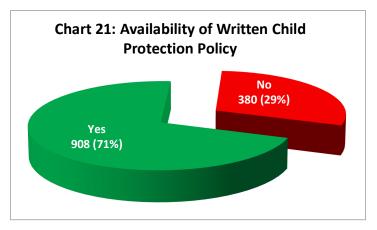
Table 20: Segregation of Children according to Age-Group for Stay & Activities		
Response	Number	Percent
Yes	1069	83.0
No	219	17.0
Total	1288	100.0
Based on observation of CCIs.		



21. Availability of Written Child Protection Policy

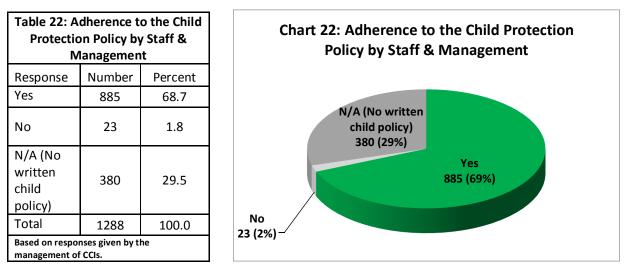
According to Rule 29(3) (JJ Model Rules, 2016), every Child Care Institution shall keep a copy of the Act and the rules framed by the State Government, for use by both the staff and children residing therein.

Table 21: Availability of Written Child Protection Policy			
Response	Number	Percent	
Yes	908	70.5	
No	380	29.5	
Total	1288	100.0	
Based on observation of CCIs.			



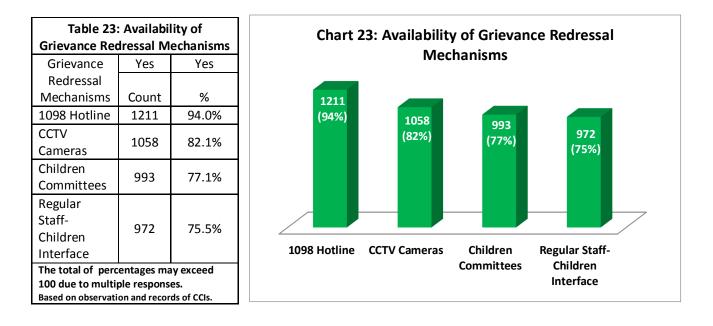
22. Adherence to the Child Protection Policy by Staff & Management

According to Rule 29(3) (JJ Model Rules, 2016), every Child Care Institution shall keep a copy of the Act and the rules framed by the State Government, for use by both the staff and children residing therein.



23. Availability of Grievance Redressal Mechanisms

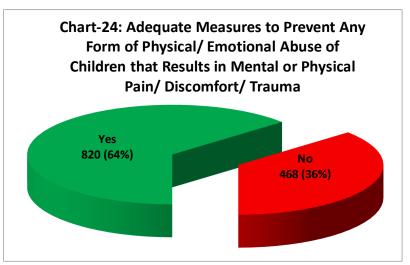
According to Rule 39(5) (JJ Model Rules, 2016), the Management Committee shall set up a complaint and redressal mechanism in every Child Care Institution and a Children's Suggestion Box shall be installed in every institution at a place easily accessible to children away from the office set up and closer to the residence or rooms or dormitories of the children.



24. Adequate Measures to Prevent Any Form of Physical/ Emotional Abuse of Children that Results in Mental or Physical Pain/ Discomfort/ Trauma

According to Rule 76(1) (JJ Model Rules, 2016), every Child Care Institution shall evolve a system of ensuring that there is no abuse, neglect and maltreatment and shall include the staff who is aware of what constitutes abuse, neglect and maltreatment, and their early indication and how to respond to these abuses.

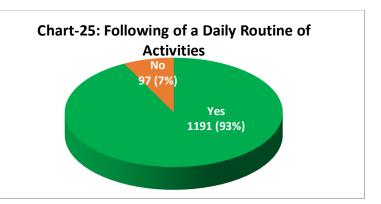
Table 24: Adequate Measures to Prevent Any Form of Physical/ Emotional Abuse of Children that Results in Mental or Physical Pain/ Discomfort/ Trauma		
Response	Number	Percent
Yes	820	63.7
No	468	36.3
Total	1288	100.0
Based on observation and records of CCIs.		



25. Following of a Daily Routine of Activities

According to Rule 32(1)/ Rule 69 [L(2)] (JJ Model Rules, 2016), every Child Care Institution shall have a daily routine for children developed in consultation with the Children's Committees, which shall be prominently displayed at various places within the Child Care Institution.

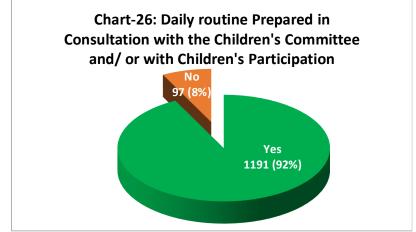
Table 25: Following of a Daily Routine of Activities		
Response	Number	Percent
Yes	1191	92.5
No	97	7.5
Total	1288	100.0
Based on observation of CCIs.		



26. Daily routine Prepared in Consultation with the Children's Committee and/ or with Children's Participation

According to Rule 32(1)/ Rule 69 [L(2)] (JJ Model Rules, 2016), every Child Care Institution shall have a daily routine for children developed in consultation with the Children's Committees, which shall be prominently displayed at various places within the Child Care Institution.

Table 26: Daily routine Prepared in Consultation with the Children's Committee and/ or with Children's Participation		
Response	Number	Percent
Yes	1191	92.5
No	97	7.5
Total	1288	100.0
Based on responses given by the management of CCIs.		



27. Meals Planned in Consultation with Children

According to Rule 33(5) (JJ Model Rules, 2016), the menu for the day shall be prepared in consultation with the Children's Committee and shall be displayed in the dining hall.

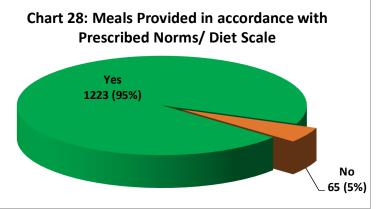
Table 27: Meals Planned in Consultation with Children		
Response	Number	Percent
Yes	1218	94.6
No	70	5.4
Total	1288	100.0
Based on observation and responses given by the management of CCIs.		



28. Meals Provided in accordance with Prescribed Norms/ Diet Scale

According to Rule 33(1) (JJ Model Rules, 2016), nutrition and diet scale shall be followed by the Child Care Institutions.

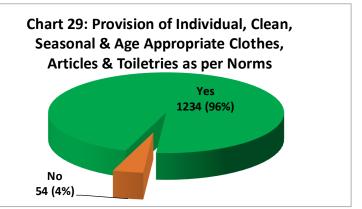
Table 28: Meals Provided in accordance with Prescribed Norms/ Diet Scale		
Response	Number	Percent
Yes	1223	95.0
No	65	5.0
Total	1288	100.0
Based on observation and responses given by the management of CCIs.		



29. Provision of Individual, Clean, Seasonal & Age Appropriate Clothes, Articles & Toiletries as per Norms

According to Rule 30(1) (JJ Model Rules, 2016), minimum standards for clothing and bedding shall be as per the scale and climatic conditions.

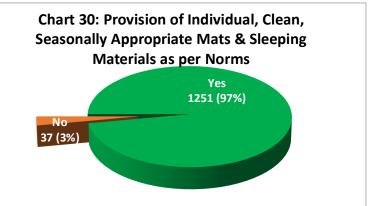
Table 29: Provision of Individual, Clean, Seasonal & Age Appropriate Clothes, Articles & Toiletries as per Norms			
Response	Number Percent		
Yes	1234	95.8	
No	54	4.2	
Total	1288	100.0	
Based on responses given by the management of CCIs.			



30. Provision of Individual, Clean, Seasonally Appropriate Mats & Sleeping Materials as per Norms

According to Rule 30(1) (JJ Model Rules, 2016), minimum standards for clothing and bedding shall be as per the scale and climatic conditions.

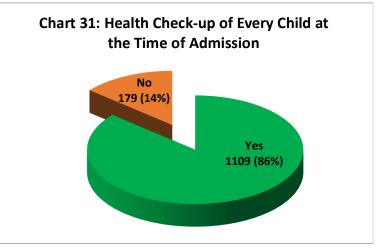
Table 30: Provision of Individual, Clean, Seasonally Appropriate Mats & Sleeping Materials as per Norms				
Response	Number Percent			
Yes	1251	97.1		
No	37	2.9		
Total	1288	100.0		
Based on responses given by the management of CCIs.				



31. Health Check-up of Every Child at the Time of Admission

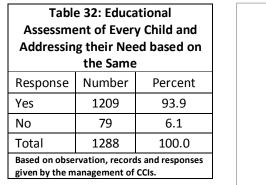
According to Rule 34[3(i)] (JJ Model Rules, 2016), every Child Care Institution shall arrange for medical examination of each child admitted in an institution by the Medical Officer within twenty-four hours of admission and in special cases or medical emergencies immediately.

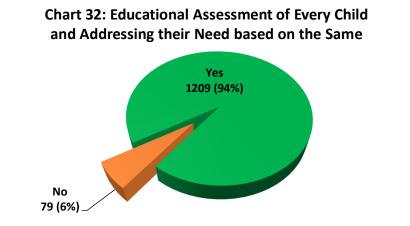
Table 31: Health Check-up of Every Child at the Time of Admission			
Response Number Percent			
Yes	1109	86.1	
No	179	13.9	
Total	1288	100.0	
Based on responses given by the management of CCIs.			



32. Educational Assessment of Every Child and Addressing their Need based on the Same

According to Rule 36(4) (JJ Model Rules, 2016), specialized trainers and experts shall be appointed to cater to the educational needs of children with special needs either physical or mental. Learning disorders shall be identified, assessed and reported in the Individual Care Plan. Further assistance shall be given to the child by trained professionals.

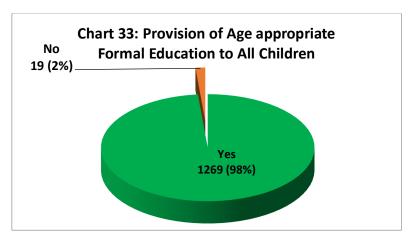




33. Provision of Age-appropriate Formal Education to All Children

According to Rule 36(1) (JJ Model Rules, 2016), every child care institution shall provide education to all children according to the age and ability, both inside the institution and outside, as per requirement.

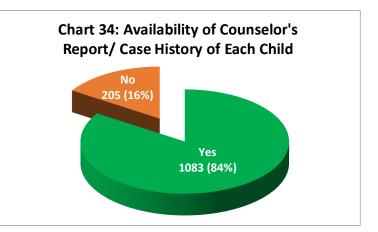
Table 33: Provision of Age appropriate Formal Education to All Children				
Response	Number	Percent		
Yes	1269	98.5		
No	19	1.5		
Total	1288 100.0			
Based on responses given by the management of CCIs.				



34. Availability of Counselor's Report/ Case History of Each Child

- According to Rule 73[3(v)], every Child Care Institution shall maintain Case History form of each child under the JJ Model rules, 2016.
- According to Rule 73[3(vii)], every Child Care Institution shall maintain Counselor's report of each child under the JJ Model rules, 2016.

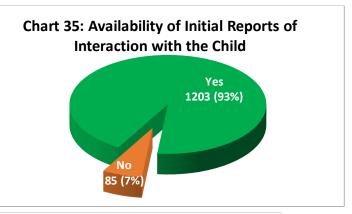
Table 34: Availability of Counselor's Report/ Case History of Each Child		
Response	Number	Percent
Yes	1083	84.1
No	205	15.9
Total	1288	100.0
Based on records of CCIs.		



35. Availability of Initial Reports of Interaction with the Child

According to Rule 73[1(ix)], every Child Care Institution shall maintain initial reports of interaction with the child under the JJ Model rules, 2016.

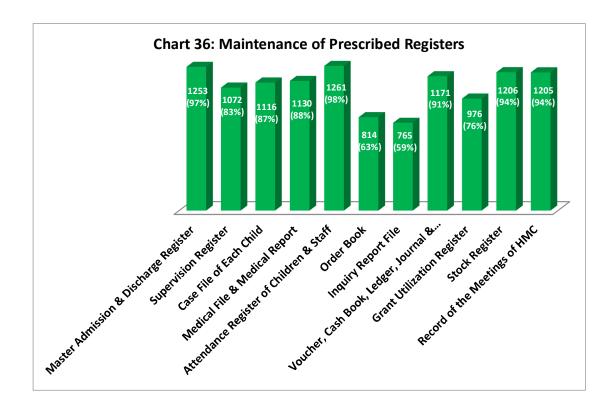
Table 35: Availability of Initial Reports of Interaction with the Child			
Response	Number Percent		
Yes	1203	93.4	
No	85	6.6	
Total	1288	100.0	
Based on records of CCIs.			



36. Maintenance of Prescribed Registers

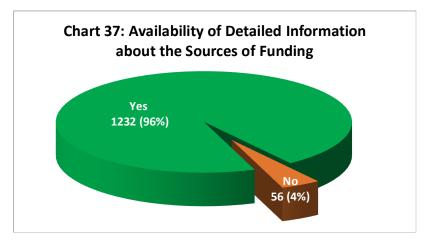
According to Rule 77(1), the Person-In-Charge shall maintain registers and forms under the JJ Model rules, 2016.

Table 36: Maintenance of Prescribed Registers			
Prescribed Registers	Count	%	
Master Admission & Discharge Register	1253	97.3%	
Supervision Register	1072	83.2%	
Case File of Each Child	1116	86.6%	
Medical File & Medical Report	1130	87.7%	
Attendance Register of Children & Staff	1261	97.9%	
Order Book	814	63.2%	
Inquiry Report File	765	59.4%	
Voucher, Cash Book, Ledger, Journal & Annual Accounts	1171	90.9%	
Grant Utilization Register	976	75.8%	
Stock Register	1206	93.6%	
Record of the Meetings of HMC	1205	93.6%	
The total of percentages may exceed 100 due to multiple responses. Based on records of CCIs.	-1		



37. Availability of Detailed Information about the Sources of Funding

Table 37: Availability of Detailed Information about the Sources of Funding				
Response	Number	Percent		
Yes	1232	95.7		
No	56	4.3		
Total 1288 100.0				
Based on records of CCIs.				



38. Various Sources of Funding Reported by the CCIs

Table 38: Various Sources of Funding Reported by the CCIs				
		Yes		
Sources of Funding		Count	%	
Govt. Aid/ Grant		360	28.0%	
National Donors		267	20.7%	
International Donors (FCRA)		319	24.8%	
Corporate Donors		79	6.1%	
Own sources		779	60.5%	
The total of percentages may exceed 100 due to multiple responses.				
Based on responses given by the management of CCIs.				

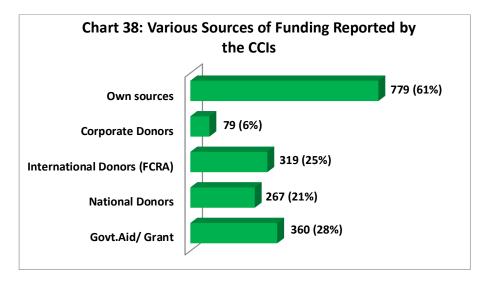
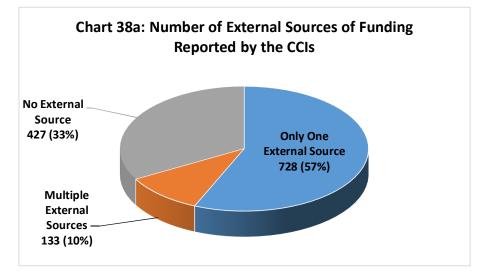


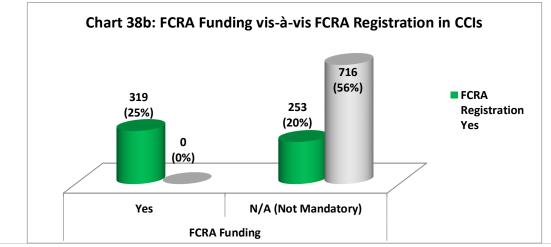
Table 38a: Number of External Sources of Funding Reported by the CCIs				
	Yes			
Number of External Sources of Funding	Count	%		
Only One External Source	728	56.5		
Multiple External Sources	133	10.3		
No External Source (Run solely through Own Sources)	427	33.2		
Total	1288	100.0		
Based on records of CCIs.	•			

38a. Number of External Sources of Funding Reported by the CCIs



38b. FCRA Funding vis-à-vis FCRA Registration in CCIs

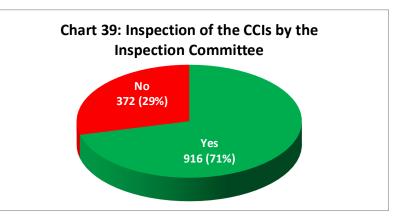
Table 38b: FCRA Funding vis-à-vis FCRA Registration in CCIs					
FCRA Funding			Total		
		Yes	N/A (Not Mandatory)	TOTAL	
FCRA	Yes	319	253	572	
Registration	N/A (Not Mandatory)	0	716	716	
	Total 319 969 1288				
Based on records of CCIs.					



39. Inspection of the CCIs by the Inspection Committee

According to Rule 73(4), the State Inspection Committee shall carry out random inspections of the institutions housing children to determine whether such institution is housing children in need of care and protection.

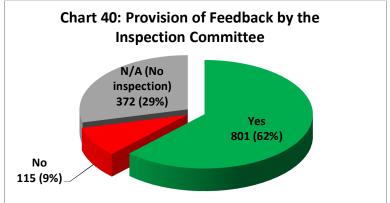
Table 39: Inspection of the CCIs by the Inspection Committee				
Response	Number	Percent		
Yes	916	71.1		
No	372	28.9		
Total	1288	100.0		
Based on records of CCIs.				



40. Provision of Feedback by the Inspection Committee

According to Rule 73(4), the State Inspection Committee shall carry out random inspections of the institutions housing children to determine whether such institution is housing children in need of care and protection.

Table 40: Provision of Feedback by the Inspection Committee			
Response	Number	Percent	
Yes	801	62.2	
No	115	8.9	
N/A (No inspection)	372	28.9	
Total	1288	100.0	
Based on records o	of CCIs.	•	115

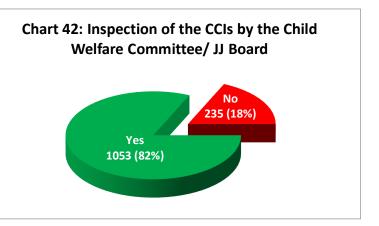


41. Nature of Feedback Provided by the Inspection Committee

Fable 41: Nature of Feedback Provided by the Inspection Committee		
Feedback	Number	Percent
Positive Feedback	752	58.4
Negative Feedback	50	3.9
No Feedback/ Not Inspected	486	37.7
Total	1288	100.0
Based on observation and r	ecords of CCIs	i.

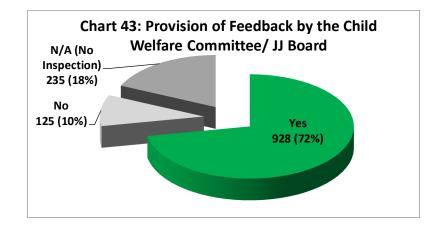
42. Inspection of the CCIs by the Child Welfare Committee/ JJ Board

Table 42: Inspection of the CCIs by the Child Welfare Committee/ JJ Board				
Response Number Percent				
Yes	1053	81.8		
No	235	18.2		
Total 1288 100.0				
Based on records of CCIs.				



Provision of Feedback by the Child Welfare Committee/ JJ Board 43.

Table 43: Provision of Feedback by the Child Welfare Committee/ JJ Board				
Response	Number	Percent		
Yes	928	72.0		
No	125	9.7		
N/A (No Inspection)	· / / / / / / / / / / / / / / / / / / /			
Total 1288 100.0				
Based on records of CCIs.				



Negative

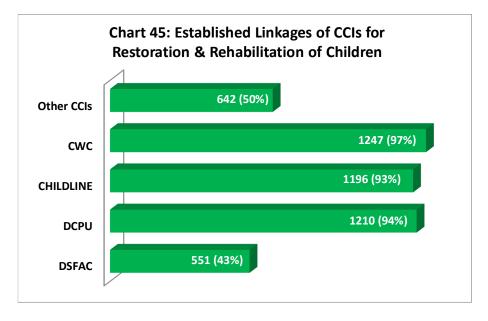
Feedback 41 (3%)

44. Nature of Feedback Provided by the Child Welfare Committee/ JJ Board

Provided b	Nature of F by the Child hittee/ JJ Be	Welfare	Chart 44: Nature of Feedback Provided by the Child Welfare Committee/ JJ Board
Feedback	Number	Percent	Ne
Positive Feedback	887	68.9	Feedback41
Negative Feedback	41	3.2	887 (69%)
No Feedback/ Not Inspected	360	28.0	No Feedback/ Not Inspected 360 (28%)
Total	1288	100.0	
Based on record	ls of CCIs.		

45. Established Linkages of CCIs for Restoration & Rehabilitation of Children

Table 45: Established Linkages of CCIs for Restoration & Rehabilitation of Children				
Linkage	Count	%		
Other CCIs	642	49.8%		
CWC	1247	96.8%		
CHILDLINE	1196	92.9%		
DCPU	1210	93.9%		
DSFAC	551	42.8%		
The total of percentages may exceed 100 due to multiple responses. Based on records and responses given by the management of CCIs.				



* * * *