State Report : Nagaland (Key Findings at a Glance)

Submitted to:

National Commission for Protection of Child Rights, 5th Floor, Chanderlok Building, 36, Janpath, New Delhi - 110001

Submitted by:



Research Consulting Training
15, Laxmanpuri, Faizabad Road, Lucknow-226016
Phone: 0522-2350825; 2352492; Fax No.: 0522 - 2350466
Email - ams@amsindia.org; Web.: www.amsindia.org

State Report : Nagaland (Key Findings at a Glance)

Submitted to:

National Commission for Protection of Child Rights, 5th Floor, Chanderlok Building, 36, Janpath, New Delhi – 110001

Submitted by:



Research Consulting Training
15, Laxmanpuri, Faizabad Road, Lucknow-226016
Phone: 0522-2350825; 2352492; Fax No.: 0522 - 2350466
Email - ams@amsindia.org; Web.: www.amsindia.org

Contents: List of Tables

Table -1 :	Type of CCIs	1
Table -2 :	Distribution of CCIs by the Gender of Children	1
Table -3 :	Type of Management of CCI	2
Table -4 :	Registration of CCIs under SR/ Trust/ Companies Act	2
Table -5 :	Registration of CCIs under JJ Act	3
Table -6 :	Constitution of Management Committee (MC)	3
Table -7 :	MC Meetings Conducted as per JJ Act	3
Table -8 :	Proportion of CCIs having Adequate Staffing as per JJ Act	4
Table -9 :	Training Organised for the Staff on Key Topics	5
Table -10 :	Physical Infrastructure as per JJ Act	5
Table -11 :	Display of Essential Details	6
Table -12 :	Availability of Clear Guidelines regarding Access of Staff/ Visitors in Identified Areas	7
Table -13 :	Privacy in Toilets and Bathing Areas	7
Table -14 :	Availability of Basic Emergency Medical Care Equipment	8
Table -15 :	Availability of Child Friendly Exclusive Bathrooms/ Bathing Areas as per Norms.	8
Table -16 :	Availability of Child Friendly Exclusive Toilets as per Norms	8
Table -17 :	Availability of Safe & Purified Drinking Water Storage	9
Table -18 :	Availability and Accessibility of Enough/ Safe Toys for Children	9
Table -19 :	Availability and Provision of Individual Beds to Children	9
Table -20 :	Segregation of Children according to Age-Group for Stay & Activities	10
Table -21 :	Availability of Written Child Protection Policy	10
Table -22 :	Adherence to the Child Protection Policy by Staff & Management	11
Table -23 :	Availability of Grievance Redressal Mechanisms	11
Table -24 :	Adequate Measures to Prevent Any Form of Physical/ Emotional Abuse of Children that Results in Mental or Physical Pain/ Discomfort/ Trauma	12
Table -25 :	Following of a Daily Routine of Activities	12

Table -26:	Daily routine Prepared in Consultation with the Children's Committee and/ or with	
	Children's Participation	12
Table -27 :	Meals Planned in Consultation with Children	13
Table -28 :	Meals Provided in accordance with Prescribed Norms/ Diet Scale	13
Table -29 :	Provision of Individual, Clean, Seasonal & Age Appropriate Clothes, Articles & Toilet as per Norms	ries 13
Table -30 :	Provision of Individual, Clean, Seasonally Appropriate Mats & Sleeping Materials as Norms	per 14
Table -31:	Health Check-up of Every Child at the Time of Admission	14
Table -32 :	Educational Assessment of Every Child and Addressing their Need based on the Same	15
Table -33 :	Provision of Age appropriate Formal Education to All Children	15
Table -34 :	Availability of Counselor's Report/ Case History of Each Child	15
Table -35:	Availability of Initial Reports of Interaction with the Child	16
Table -36 :	Maintenance of Prescribed Registers	16
Table -37:	Availability of Detailed Information about the Sources of Funding	17
Table -38:	Various Sources of Funding Reported by the CCIs	17
Table -38a:	Number of Sources of Funding Reported by the CCIs	18
Table -38b :	: FCRA Funding vis-à-vis FCRA Registration in CCIs	19
Table -39 :	Inspection of the CCIs by the Inspection Committee	19
Table -40 :	Provision of Feedback by the Inspection Committee	20
Table -41 :	Nature of Feedback Provided by the Inspection Committee	20
Table -42:	Inspection of the CCIs by the Child Welfare Committee/ JJ Board	20
Table -43 :	Provision of Feedback by the Child Welfare Committee/ JJ Board	21
Table -44 :	Nature of Feedback Provided by the Child Welfare Committee/ JJ Board	21
Table -45 :	Established Linkages of CCIs for Restoration & Rehabilitation of Children	21

Contents: List of Charts

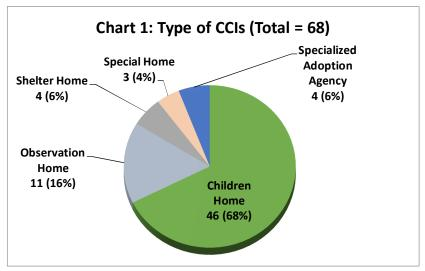
Chart -1:	Type of CCIs	1
Chart -2 :	Distribution of CCIs by the Gender of Children	1
Chart -3:	Type of Management of CCI	2
Chart -4 :	Registration of CCIs under SR/ Trust/ Companies Act	2
Chart -5 :	Registration of CCIs under JJ Act	3
Chart -6 :	Constitution of Management Committee (MC)	3
Chart -7 :	MC Meetings Conducted as per JJ Act	3
Chart -8 :	Proportion of CCIs having Adequate Staffing as per JJ Act	4
Chart -9 :	Training Organised for the Staff on Key Topics	5
Chart -10 :	Physical Infrastructure as per JJ Act	6
Chart -11 :	Display of Essential Details	6
Chart -12 :	Availability of Clear Guidelines regarding Access of Staff/ Visitors in Identified Areas	7
Chart -13 :	Privacy in Toilets and Bathing Areas	7
Chart -14 :	Availability of Basic Emergency Medical Care Equipment	8
Chart -15 :	Availability of Child Friendly Exclusive Bathrooms/ Bathing Areas as per Norms.	8
Chart -16 :	Availability of Child Friendly Exclusive Toilets as per Norms	8
Chart -17 :	Availability of Safe & Purified Drinking Water Storage	9
Chart -18 :	Availability and Accessibility of Enough/ Safe Toys for Children	9
Chart -19 :	Availability and Provision of Individual Beds to Children	9
Chart -20 :	Segregation of Children according to Age-Group for Stay & Activities	10
Chart -21 :	Availability of Written Child Protection Policy	10
Chart -22 :	Adherence to the Child Protection Policy by Staff & Management	11
Chart -23 :	Availability of Grievance Redressal Mechanisms	11
Chart -24 :	Adequate Measures to Prevent Any Form of Physical/ Emotional Abuse of Children that Results in Mental or Physical Pain/ Discomfort/ Trauma	12
Chart -25 :	Following of a Daily Routine of Activities	12

Chart -26:	Daily routine Prepared in Consultation with the Children's Committee and/ or with	
	Children's Participation	12
Chart -27 :	Meals Planned in Consultation with Children	13
Chart -28 :	Meals Provided in accordance with Prescribed Norms/ Diet Scale	13
Chart -29 :	Provision of Individual, Clean, Seasonal & Age Appropriate Clothes, Articles & Toilet	tries
	as per Norms	13
Chart -30 :	Provision of Individual, Clean, Seasonally Appropriate Mats & Sleeping Materials as Norms	per 14
Chart -31:	Health Check-up of Every Child at the Time of Admission	14
Chart -32:	Educational Assessment of Every Child and Addressing their Need based on the Same	15
Chart -33 :	Provision of Age appropriate Formal Education to All Children	15
Chart -34 :	Availability of Counselor's Report/ Case History of Each Child	15
Chart -35:	Availability of Initial Reports of Interaction with the Child	16
Chart -36:	Maintenance of Prescribed Registers	17
Chart -37:	Availability of Detailed Information about the Sources of Funding	17
Chart -38:	Various Sources of Funding Reported by the CCIs	18
Chart -38a:	Number of Sources of Funding Reported by the CCIs	18
Chart -38b:	FCRA Funding vis-à-vis FCRA Registration in CCIs	19
Chart -39 :	Inspection of the CCIs by the Inspection Committee	19
Chart -40 :	Provision of Feedback by the Inspection Committee	20
Chart -41 :	Nature of Feedback Provided by the Inspection Committee	20
Chart -42:	Inspection of the CCIs by the Child Welfare Committee/ JJ Board	20
Chart -43 :	Provision of Feedback by the Child Welfare Committee/ JJ Board	21
Chart -44:	Nature of Feedback Provided by the Child Welfare Committee/ JJ Board	21
Chart -45:	Established Linkages of CCIs for Restoration & Rehabilitation of Children	22

1. Type of CCIs (Total = 68)

There are five types of Juvenile Justice Institutions/ Child Care Institutions (CCI) that exist in India – Children's Home/ Fit Facility, Shelter Home/ Open Shelter, Specialized Adoption Agency, Observation Home, and Special Home/ Place of Safety. The following table (Table 1) gives the CCI wise break-up for the state of Nagaland.

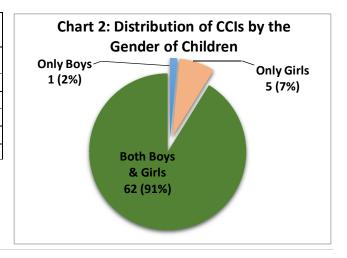
Table 1: Types of CCIs			
CCI Type	Count	%	
Children Home	46	67.6	
Observation Home	11	16.2	
Shelter Home	4	5.9	
Special Home	3	4.4	
Specialized Adoption Agency	4	5.9	
Total	68	100	
Based on observation and records of CCIs.			



2. Distribution of CCIs by the Gender of Children

Nagaland has a total of 68 CCIs for accommodating children; either girls or boys or both. The Table below (Table 2) gives details of the distribution of CCIs by the gender of the children.

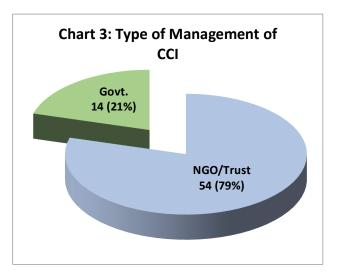
Table 2: Distribution of CCIs by the Gender of Children			
Gender Type	Number	Percent	
Only Boys	1	1.5	
Only Girls	5	7.4	
Both Boys & Girls	62	91.2	
Total	68	100.0	
Based on observation and records of CCIs.			



3. Type of Management of CCI

As per the provisions laid out under Section 50(1) of JJ Act 2015, CCIs could be established by every district or group of districts, either by itself or through voluntary or non-governmental organizations. The CCI wise break-up on basis of type of management is tabulated below (Table 3).

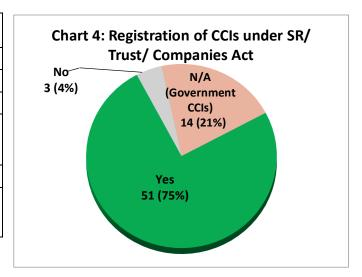
Table 3: Type of Management of CCI			
Management Type	Number	Percent	
NGO, Trust	54	79.4	
Government	14	20.6	
Total	68	100.0	
Based on responses of the management of CCIs.			



4. Registration of CCIs under SR/ Trust/ Companies Act

Table 4 : Registration of CCIs under SR/ Trust/ Companies Act			
Response	Number	Percent	
Yes	51	75.0	
No	3	4.4	
N/A* (Government CCIs)	14	20.6	
Total	68	100.0	
*: Government CCIs need not be registered			

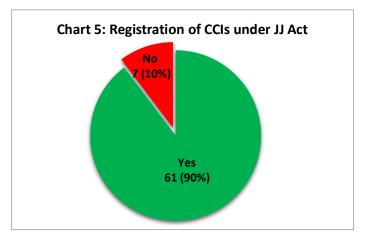
^{*:} Government CCIs need not be registered under SR/ Trust/ Companies Act. Based on records and responses given by the management of CCIs.



5. Registration of CCIs under JJ Act

According to Rule 21 (JJ Model Rules, 2016) and Section 41 (JJ Act, 2015), at the time of registration, the State Government shall determine and record capacity & purpose of the institution; and shall register the institution as a Children's Home/ Open Shelter/ Specialized Adoption Agency/ Observation Home/ Special Home (Place of Safety), as the case may be.

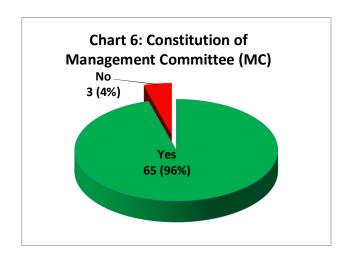
Table 5: Registration of CCIs under JJ Act			
Response	Number	Percent	
Yes	61	89.7	
No	7	10.3	
Total	68	100.0	
Based on records and responses given by the management of CCIs.			



6. Constitution of Management Committee (MC):

According to the JJ Model Rules, 2016; Rule 39(1), every Child Care Institution shall have a Management Committee for the management of the institution and monitoring the progress of every child.

Table 6: Constitution of Management Committee (MC)			
Response	Number	Percent	
Yes	65	95.6	
No	3	4.4	
Total	68	100.0	
Based on responses given by the management of CCIs.			



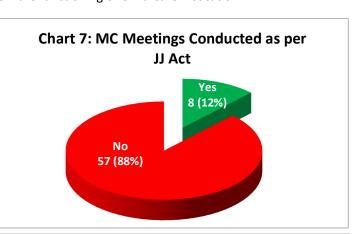
7. MC Meetings Conducted as per JJ Act

According to the JJ Model Rules, 2016; Rule 39(4), the Management Committee shall meet at least once every month to consider and review the functioning of Child Care Institution.

Table 7: MC Meetings Conducted as per JJ Act			
Number	Percent		
8	12.3		
57	87.7		
65	100.0		
	Number 8 57		

^{*:} Total number of CCIs where MC was formed.

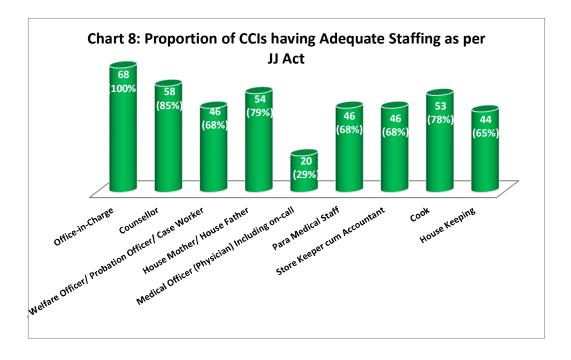
Based on responses given by the management of CCIs.



8. Proportion of CCIs having Adequate Staffing as per JJ Act

According to the JJ Model Rules, 2016, staffing pattern for a Child Care Institution has been specified in Rule 26(7). The number of posts in each category of staff shall be fixed on the basis of capacity of the institution and shall proportionately increase with the increase in the capacity of the institution [Rule 26(3)]. Abiding by these rules, the staffing pattern was thus adjusted for Child Care Institutions covered in this study.

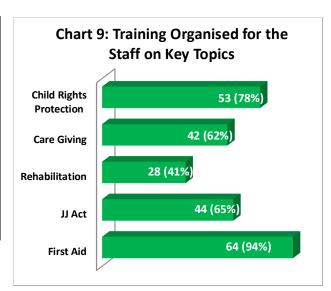
Table 8: Proportion of CCIs having Adequate Staffing as per JJ Act				
Stoff Daysonnol	Yes			
Staff Personnel	Count	%		
Office-in-Charge	68	100.0%		
Counsellor	58	85.3%		
Child Welfare Officer/ Probation Officer/ Case Worker	46	67.6%		
House Mother/ House Father	54	79.4%		
Medical Officer (Physician) Including on-call	20	29.4%		
Para Medical Staff	46	67.6%		
Store Keeper cum Accountant	46	67.6%		
Cook	53	77.9%		
House Keeping	44	64.7%		
The total of percentages may exceed 100 due to multiple responses. Based on observation and records of CCIs.				



9. Training Organised for the Staff on Key Topics

According to Rule 89(1) [JJ Model Rules, 2016], the State Government shall provide for training of personnel appointed under the Act and the rules and each category of staff, keeping in view with their statutory responsibilities and specific job requirements. In addition, Rule 34[3(vi]) suggests that every institution to have first aid kit and all staff to be trained in handling first aid.

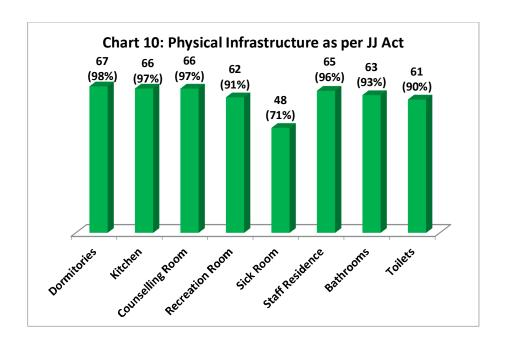
Table 9: Training Organised for the Staff on Key Topics		
Yes		
Key Topics	Count	%
Child Rights Protection	53	77.9%
Care Giving	42	61.8%
Rehabilitation	28	41.2%
JJ Act	44	64.7%
First Aid 64 94.1%		
The total of percentages may exceed 100 due to multiple responses. Based on records of CCIs.		



10. Physical Infrastructure as per JJ Act

According to Rule 10(i) (JJ Model Rules, 2016), all institutions shall make provision of first-aid kit, fire extinguishers in kitchen, recreation room, dormitories, store rooms and counseling room.

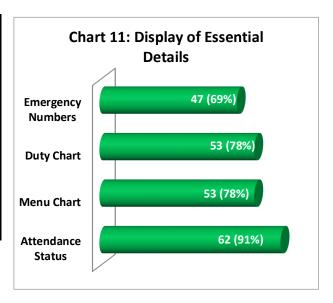
Table 10: Physical Infrastructure as per JJ Act		
Physical	Υ	'es
Infrastructure	Count	%
Dormitories	67	98.5%
Kitchen	66	97.1%
Counselling Room	66	97.1%
Recreation Room	62	91.2%
Sick Room	48	70.6%
Staff Residence	65	95.6%
Bathrooms	63	92.6%
Toilets	61	89.7%



11. Display of Essential Details

- According to Rule 67[5(iii)] (JJ Model Rules, 2016), a duty roster shall be prepared and displayed at some prominent place in the premises of the Child Care Institution by the Person-in-charge.
- According to Rule 33(5) (JJ Model Rules, 2016), the menu for the day shall be prepared in consultation with the Children's Committee and shall be displayed in the dining hall.
- According to Rule 77(1) (JJ Model Rules, 2016), the Person-In-Charge shall maintain registers and forms under the JJ Model rules, 2016.
- According to Rule 36(5) (JJ Model Rules, 2016), regularity of the education programme and attendance of the children shall be ensured.

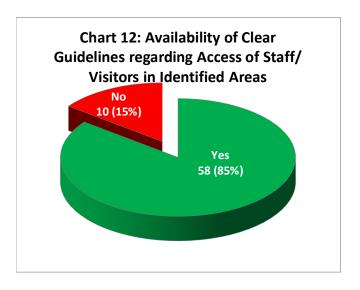
Table 11: Display of Essential Details		
Essential Details	Yes	
Essential Details	Count	%
Emergency Numbers	47	69.1%
Duty Chart	53	77.9%
Menu Chart	53	77.9%
Attendance Status 62 91.2%		
The total of percentages may exceed 100 due to multiple responses. Based on observation of CCIs.		



12. Availability of Clear Guidelines regarding Access of Staff/ Visitors in Identified Areas

According to Rule 78(5), the Person-In-Charge shall take all steps to inform the visitors to maintain the dignity of the children.

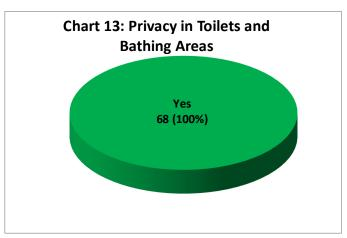
Table 12: Availability of Clear Guidelines regarding Access of Staff/ Visitors in Identified Areas		
Response	Number	Percent
Yes	58	85.3
No	10	14.7
Total	68	100.0
Based on observation of CCIs.		



13. Privacy in Toilets and Bathing Areas

According to Rule 67(12) [JJ Model Rules, 2016], Closed Circuit Television cameras may be installed at all key points such as all entry and exit points to the Child Care Institution, reception, corridors, kitchen, pantry or store room, dormitories, entry and exit points of the washrooms with due regard to the privacy and dignity of the children.

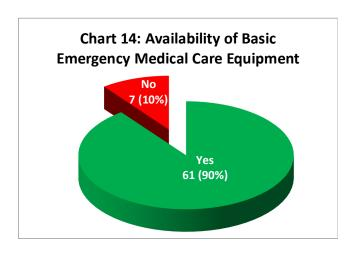
Table 13: Privacy in Toilets and Bathing Areas		
Response	Number	Percent
Yes	68	100.0
No	0	0
Total	68	100.0
Based on observation of CCIs.		



14. Availability of Basic Emergency Medical Care Equipment

According to Rule 34(6) [JJ Model Rules, 2016], the State Government through the District Child Protection Unit shall make provisions for those children diagnosed with special problems such as hormonal problems, immuno-compromised diseases, physical and mental disabilities on the recommendation of the medical officer.

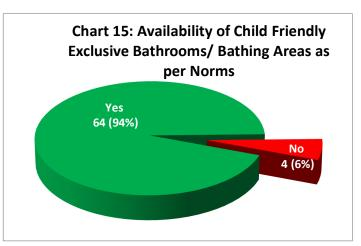
Table 14: Availability of Basic Emergency Medical Care Equipment		
Response	Number	Percent
Yes	61	89.7
No	7	10.3
Total	68	100.0
Based on observation of CCIs.		



15. Availability of Child Friendly Exclusive Bathrooms/ Bathing Areas as per Norms

According to Rule 31[1(viii)] (JJ Model Rules, 2016), every Child Care Institution shall have sufficient number of well-lit and airy bathrooms with proper fittings in the proportion of at least one bath room for ten children.

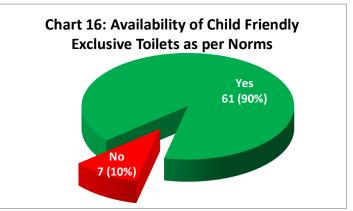
Table 15: Availability of Child Friendly Exclusive Bathrooms/ Bathing Areas as per Norms		
Response	Number	Percent
Yes	64	94.1
No	4	5.9
Total	68	100.0
Based on observation of CCIs.		



16. Availability of Child Friendly Exclusive Toilets as per Norms

According to Rule 31[1(vii)] (JJ Model Rules, 2016), every Child Care Institution shall have sufficient number of well-lit and airy toilets with proper fittings in the proportion of at least one toilet for seven children.

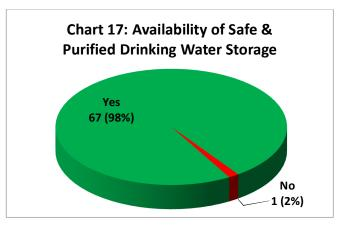
Table 16: Availability of Child Friendly Exclusive Toilets as per Norms		
Response	Number	Percent
Yes	61	89.7
No	7	10.3
Total	68	100.0
Based on observation of CCIs.		



17. Availability of Safe & Purified Drinking Water Storage

According to Rule 31[1(i)] (JJ Model Rules, 2016), every Child Care Institution shall have sufficient treated drinking water; water filters or RO shall be installed at multiple locations in the premises for easy access such as kitchen, dormitory, recreational rooms etc.

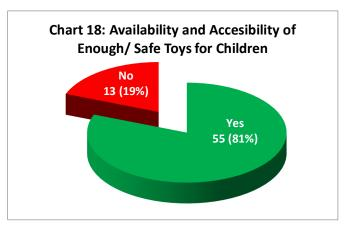
Table 17: Availability of Safe & Purified Drinking Water Storage		
Response	Number	Percent
Yes	67	98.5
No	1	1.5
Total	68	100.0
Based on observation of CCIs.		



18. Availability and Accessibility of Enough/ Safe Toys for Children

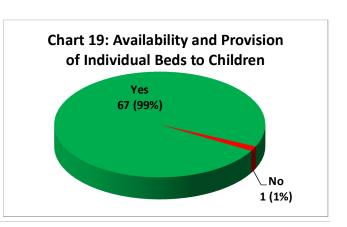
According to Rule 38(2) (JJ Model Rules, 2016), sufficient space shall be made available for outdoor sports and games.

Table 18: Availability and Accessibility of Enough/ Safe Toys for Children		
Response	Number	Percent
Yes	55	80.9
No	13	19.1
Total	68	100.0
Based on observation of CCIs.		



19. Availability and Provision of Individual Beds to Children

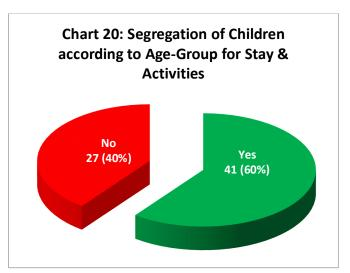
Table 19: Availability and Provision of Individual Beds to Children		
Response	Number	Percent
Yes	67	98.5
No	1	1.5
Total	68	100.0
Based on observation of CCIs.		



20. Segregation of Children according to Age-Group for Stay & Activities

According to Rule 39(2) (JJ Model Rules, 2016), in order to ensure proper care and treatment as per the individual care plans, children shall be grouped on the basis of age, nature of offence or kind of care required, physical and mental health and length of stay.

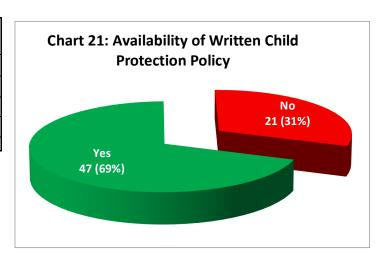
Table 20: Segregation of Children according to Age- Group for Stay & Activities		
Response	Number	Percent
Yes	41	60.3
No	27	39.7
Total	68	100.0
Based on observation of CCIs.		



21. Availability of Written Child Protection Policy

According to Rule 29(3) (JJ Model Rules, 2016), every Child Care Institution shall keep a copy of the Act and the rules framed by the State Government, for use by both the staff and children residing therein.

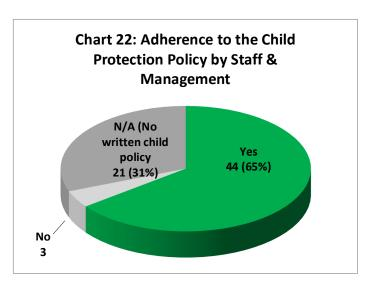
Table 21: Availability of Written Child Protection Policy			
Response	Number	Percent	
Yes	47	69.1	
No 21 30.9			
Total	68	100.0	
Based on observation of CCIs.			



22. Adherence to the Child Protection Policy by Staff & Management

According to Rule 29(3) (JJ Model Rules, 2016), every Child Care Institution shall keep a copy of the Act and the rules framed by the State Government, for use by both the staff and children residing therein.

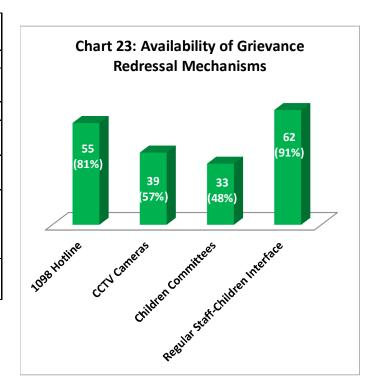
Table 22: Adherence to the Child Protection Policy by Staff & Management		
Response	Number	Percent
Yes	44	64.7
No	3	4.4
N/A (No written child policy)	21	30.9
Total	68	100.0
Based on responses given by the management of CCIs.		



23. Availability of Grievance Redressal Mechanisms

According to Rule 39(5) (JJ Model Rules, 2016), the Management Committee shall set up a complaint and redressal mechanism in every Child Care Institution and a Children's Suggestion Box shall be installed in every institution at a place easily accessible to children away from the office set up and closer to the residence or rooms or dormitories of the children.

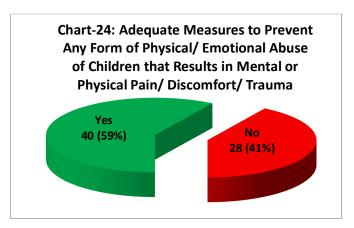
Table 23: Availability of Grievance Redressal Mechanisms				
Grievance	Yes	Yes		
Redressal				
Mechanisms	Count	%		
1098 Hotline	55	80.9%		
CCTV	39	57.4%		
Cameras	39	37.4%		
Children	33	48.5%		
Committees	55	40.5%		
Regular				
Staff- 62 91.2%				
Children	02	91.2%		
Interface				
The total of percentages may exceed				
100 due to multiple responses.				
Based on observation and records of CCIs.				



24. Adequate Measures to Prevent Any Form of Physical/ Emotional Abuse of Children that Results in Mental or Physical Pain/ Discomfort/ Trauma

According to Rule 76(1) (JJ Model Rules, 2016), every Child Care Institution shall evolve a system of ensuring that there is no abuse, neglect and maltreatment and shall include the staff who is aware of what constitutes abuse, neglect and maltreatment, and their early indication and how to respond to these abuses.

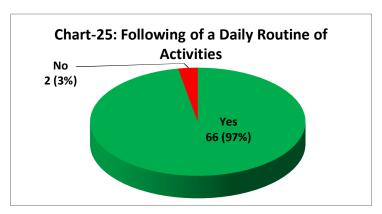
Table 24: Adequate Measures to Prevent Any Form of Physical/ **Emotional Abuse of Children that** Results in Mental or Physical Pain/ **Discomfort/Trauma** Response Number Percent Yes 40 58.8 No 28 41.2 Total 68 100.0 Based on observation and records of CCIs.



25. Following of a Daily Routine of Activities

According to Rule 32(1)/ Rule 69 [L(2)] (JJ Model Rules, 2016), every Child Care Institution shall have a daily routine for children developed in consultation with the Children's Committees, which shall be prominently displayed at various places within the Child Care Institution.

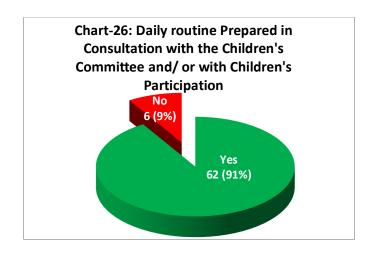
Table 25: Following of a Daily Routine of Activities		
Response	Number	Percent
Yes	66	97.1
No	2	2.9
Total	68	100.0
Based on observation of CCIs.		



26. Daily routine Prepared in Consultation with the Children's Committee and/ or with Children's Participation

According to Rule 32(1)/ Rule 69 [L(2)] (JJ Model Rules, 2016), every Child Care Institution shall have a daily routine for children developed in consultation with the Children's Committees, which shall be prominently displayed at various places within the Child Care Institution.

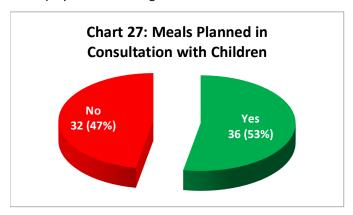
Table 26: Daily routine Prepared in Consultation with the Children's Committee and/ or with Children's Participation			
Response	Number	Percent	
Yes	62	91.2	
No	6	8.8	
Total 68 100.0			
Based on responses given by the management of CCIs.			



27. Meals Planned in Consultation with Children

According to Rule 33(5) (JJ Model Rules, 2016), the menu for the day shall be prepared in consultation with the Children's Committee and shall be displayed in the dining hall.

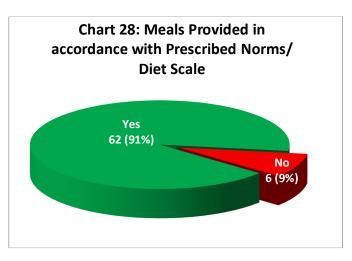
Table 27: Meals Planned in Consultation with Children		
Response	Number	Percent
Yes	36	52.9
No	32	47.1
Total	68	100.0
Based on observation and responses given by the management of CCIs.		



28. Meals Provided in accordance with Prescribed Norms/ Diet Scale

According to Rule 33(1) (JJ Model Rules, 2016), nutrition and diet scale shall be followed by the Child Care Institutions.

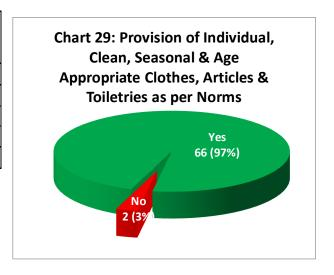
Table 28: Meals Provided in accordance with Prescribed Norms/ Diet Scale			
Response	Number	Percent	
Yes	62	91.2	
No 6 8.8			
Total 68 100.0			
Based on observation and responses given by the management of CCIs.			



29. Provision of Individual, Clean, Seasonal & Age Appropriate Clothes, Articles & Toiletries as per Norms

According to Rule 30(1) (JJ Model Rules, 2016), minimum standards for clothing and bedding shall be as per the scale and climatic conditions.

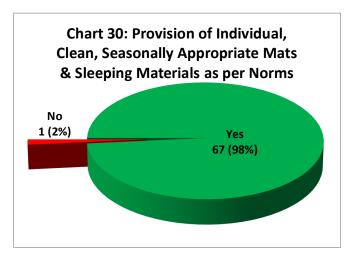
Table 29: Provision of Individual, Clean, Seasonal & Age Appropriate Clothes, Articles & Toiletries as per Norms			
Response	Number	Percent	
Yes	66	97.1	
No 2 2.9			
Total 68 100.0			
Based on responses given by the management of CCIs.			



30. Provision of Individual, Clean, Seasonally Appropriate Mats & Sleeping Materials as per Norms

According to Rule 30(1) (JJ Model Rules, 2016), minimum standards for clothing and bedding shall be as per the scale and climatic conditions.

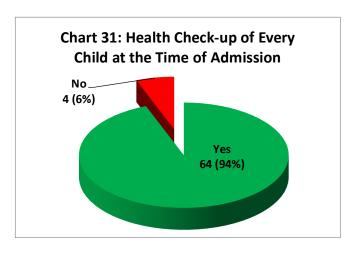
Table 30: Provision of Individual, Clean, Seasonally Appropriate Mats & Sleeping Materials as per Norms		
Response	Number	Percent
Yes	67	98.5
No	1	1.5
Total	68	100.0
Based on responses given by the management of CCIs.		



31. Health Check-up of Every Child at the Time of Admission

According to Rule 34[3(i)] (JJ Model Rules, 2016), every Child Care Institution shall arrange for medical examination of each child admitted in an institution by the Medical Officer within twenty- four hours of admission and in special cases or medical emergencies immediately.

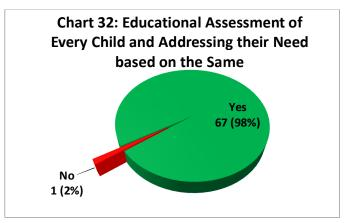
Table 31: Health Check-up of Every Child at the Time of Admission		
Response	Number	Percent
Yes	64	94.1
No	4	5.9
Total	68	100.0
Based on responses given by the management of CCIs.		



32. Educational Assessment of Every Child and Addressing their Need based on the Same

According to Rule 36(4) (JJ Model Rules, 2016), specialized trainers and experts shall be appointed to cater to the educational needs of children with special needs either physical or mental. Learning disorders shall be identified, assessed and reported in the Individual Care Plan. Further assistance shall be given to the child by trained professionals.

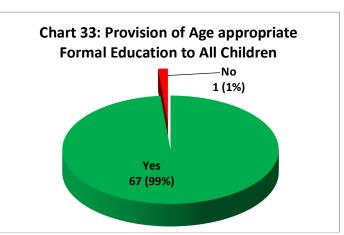
Table 32: Educational Assessment of Every Child and Addressing their Need based on the Same			
Despense			
Response	Number	Percent	
Yes	67	98.5	
No 1 1.5			
Total 68 100.0			
Based on observation, records and responses given by the management of CCIs.			



33. Provision of Age-appropriate Formal Education to All Children

According to Rule 36(1) (JJ Model Rules, 2016), every child care institution shall provide education to all children according to the age and ability, both inside the institution and outside, as per requirement.

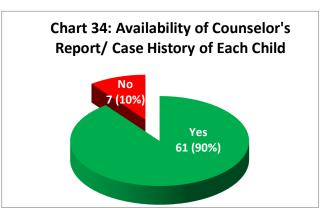
Table 33: Provision of Age appropriate Formal Education to All Children		
Response	Number	Percent
Yes	67	98.5
No	1	1.5
Total	68	100.0
Based on responses given by the management of CCIs.		



34. Availability of Counselor's Report/ Case History of Each Child

- According to Rule 73[3(v)], every Child Care Institution shall maintain Case History form of each child under the JJ Model rules, 2016.
- According to Rule 73[3(vii)], every Child Care Institution shall maintain Counselor's report of each child under the JJ Model rules, 2016.

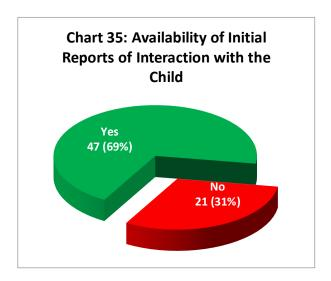
Table 34: Availability of Counselor's Report/ Case History of Each Child			
Response Number Percent			
Yes	61	89.7	
No 7 10.3			
Total	68	100.0	
Based on records of CCIs.			



35. Availability of Initial Reports of Interaction with the Child

According to Rule 73[1(ix)], every Child Care Institution shall maintain initial reports of interaction with the child under the JJ Model rules, 2016.

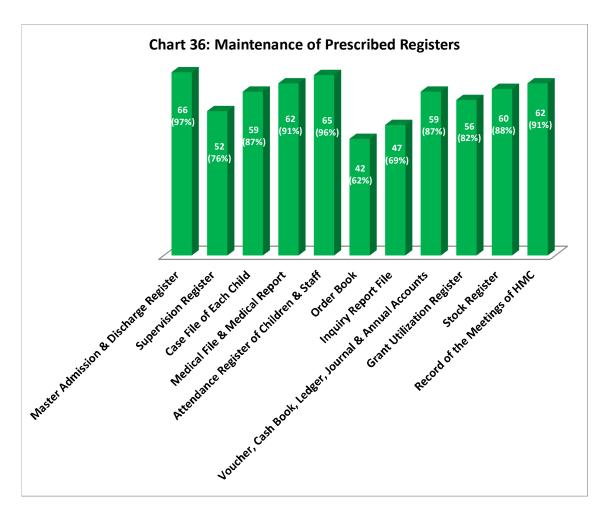
Table 35: Availability of Initial Reports of Interaction with the Child			
Response	Number	Percent	
Yes	47	69.1	
No	21	30.9	
Total	68	100.0	
Based on records of CCIs			



36. Maintenance of Prescribed Registers

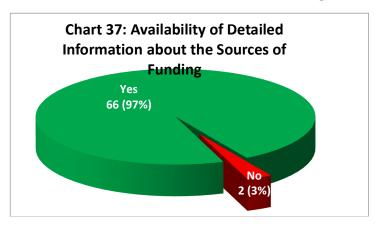
According to Rule 77(1), the Person-In-Charge shall maintain registers and forms under the JJ Model rules, 2016.

Prescribed Registers	Count	%
Master Admission & Discharge Register	66	97.1%
Supervision Register	52	76.5%
Case File of Each Child	59	86.8%
Medical File & Medical Report	62	91.2%
Attendance Register of Children & Staff	65	95.6%
Order Book	42	61.8%
Inquiry Report File	47	69.1%
Voucher, Cash Book, Ledger, Journal & Annual Accounts	59	86.8%
Grant Utilization Register	56	82.4%
Stock Register	60	88.2%
Record of the Meetings of HMC	62	91.2%



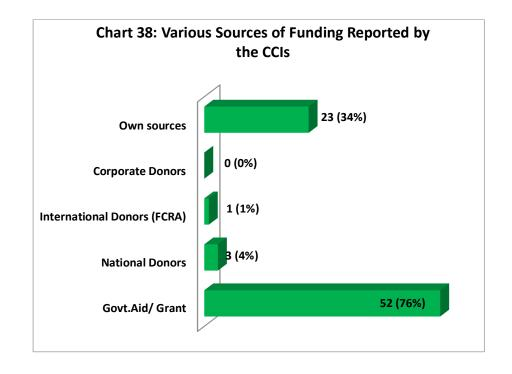
37. Availability of Detailed Information about the Sources of Funding

Table 37: Availability of Detailed Information about the Sources of Funding			
Response	Number	Percent	
Yes 66 97.1			
No 2 2.9			
Total 68 100.0			
Based on records of CCIs.			



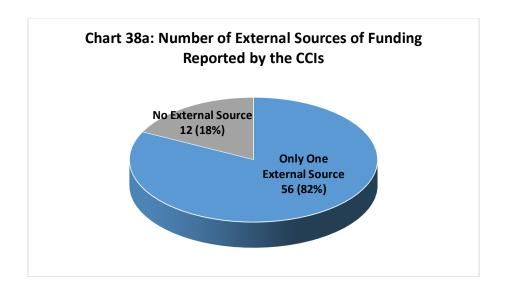
38. Various Sources of Funding Reported by the CCIs

Table 38: Various Sources of Funding Reported by the CCIs			
	Yes		es
Sources of Funding		Count	%
Govt. Aid/ Grant		52	76.5%
National Donors		3	4.4%
International Donors (FCRA)		1	1.5%
Corporate Donors		0	0.0%
Own sources		23	33.8%
The total of percentages may exceed 100 due to multiple re-	sponses.		
Based on responses given by the management of CCIs.			



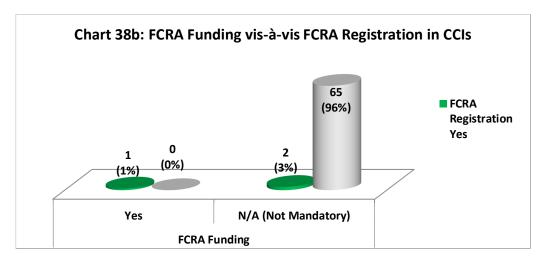
38a. Number of External Sources of Funding Reported by the CCIs

Table 38a: Number of External Sources of Funding Reported by the CCIs			
	Y	es	
Number of External Sources of Funding	Count	%	
Only One External Source	56	82.4	
Multiple External Sources	0	0	
No External Source (Run solely through Own Sources)	12	17.6	
Total	68	100.0	
Based on records of CCIs.			



38b. FCRA Funding vis-à-vis FCRA Registration in CCIs

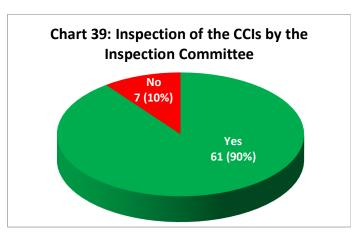
Table 38b: FCRA Funding vis-à-vis FCRA Registration in CCIs				
		FCRA Funding		Total
		Yes N/A (Not Mandatory)		Total
FCRA	Yes	1	2	3
Registration	N/A (Not Mandatory)	0	65	65
Total 1 67 68				
Based on records of CCIs.				



39. Inspection of the CCIs by the Inspection Committee

According to Rule 73(4), the State Inspection Committee shall carry out random inspections of the institutions housing children to determine whether such institution is housing children in need of care and protection.

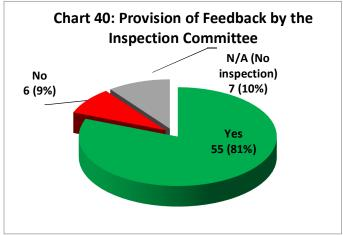
Table 39: Inspection of the CCIs by the Inspection Committee			
Response	Number	Percent	
Yes	61	89.7	
No 7 10.3			
Total 68 100.0			
Based on records of CCIs.			



40. Provision of Feedback by the Inspection Committee

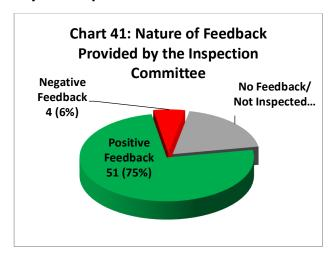
According to Rule 73(4), the State Inspection Committee shall carry out random inspections of the institutions housing children to determine whether such institution is housing children in need of care and protection.

Table 40: Provision of Feedback by the Inspection Committee			
Response	Number	Percent	
Yes 55 80.9			
No 6 8.8			
N/A (No rinspection) 7 10.3			
Total 68 100.0			
Based on records of CCIs.			



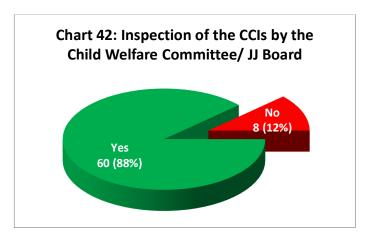
41. Nature of Feedback Provided by the Inspection Committee

Table 41: Nature of Feedback Provided by the Inspection Committee			
Feedback	Number	Percent	
Positive Feedback	51	75.0	
Negative Feedback	4	5.9	
No Feedback/ Not Inspected	13	19.1	
Total	68	100.0	
Based on observation and records of CCIs.			



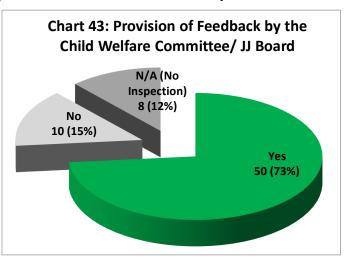
42. Inspection of the CCIs by the Child Welfare Committee/ JJ Board

Table 42: Inspection of the CCIs by the Child Welfare Committee/			
	JJ Board		
Response	Number	Percent	
Yes 60 88.2			
No 8 11.8			
Total 68 100.0			
Based on records of CCIs.			



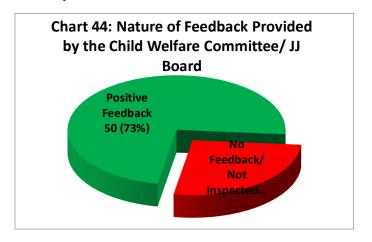
43. Provision of Feedback by the Child Welfare Committee/ JJ Board

Table 43: Provision of Feedback by the Child Welfare Committee/ JJ Board			
Response	Number	Percent	
Yes	50	73.5	
No	10	14.7	
N/A (No Inspection)	8 11.8		
Total	68 100.0		
Based on records of CCIs.			



44. Nature of Feedback Provided by the Child Welfare Committee/ JJ Board

Table 44: Nature of Feedback Provided by the Child Welfare Committee/ JJ Board					
Feedback	Number	Percent			
Positive Feedback	50	73.5			
No Feedback/ Not Inspected	18	26.5			
Total	68	100.0			
Based on records of CCIs.					



45. Established Linkages of CCIs for Restoration & Rehabilitation of Children

Table 45: Established Linkages of CCIs for Restoration & Rehabilitation of Children				
Linkage	Count	%		
Other CCIs	21	30.9%		
CWC	59	86.8%		
CHILDLINE	51	75.0%		
DCPU	60	88.2%		
DSFAC	7	10.3%		
The total of percentages may exceed 100 due to multiple responses.				
Based on records and responses given by the management of CCIs.				

