# State Report : Karnataka

(Key Findings at a Glance)

### Submitted to:

National Commission for Protection of Child Rights, 5<sup>th</sup> Floor, Chanderlok Building, 36, Janpath, New Delhi 110001

Submitted by:



Laxmanpuri, Faizabad Road, Lucknow-226016
 Phone: 0522-2350825; 2352492; Fax No.: 0522 - 2350466
 Email - ams@amsindia.org; Web.: www.amsindia.org

# State Report : Karnataka

(Key Findings at a Glance)

### Submitted to:

National Commission for Protection of Child Rights, 5th Floor, Chanderlok Building, 36, Janpath, New Delhi 110001

Submitted by:



15, Laxmanpuri, Faizabad Road, Lucknow-226016 Phone: 0522-2350825; 2352492; Fax No.: 0522 - 2350466 Email - ams@amsindia.org; Web.: www.amsindia.org

# **Contents:** List of Tables

Table -1 :	Type of CCIs	1
Table -2 :	Distribution of CCIs by the Gender of Children	1
Table -3 :	Type of Management of CCI	2
Table -4 :	Registration of CCIs under SR/ Trust/ Companies Act	3
Table -5 :	Registration of CCIs under JJ Act	3
Table -6 :	Constitution of Management Committee (MC)	4
Table -7 :	MC Meetings Conducted as per JJ Act	4
Table -8 :	Proportion of CCIs having Adequate Staffing as per JJ Act	5
Table -9 :	Training Organized for the Staff on Key Topics	6
Table -10 :	Physical Infrastructure as per JJ Act	6
Table -11 :	Display of Essential Details	7
Table -12 :	Availability of Clear Guidelines regarding Access of Staff/ Visitors in Identified Areas	8
Table -13 :	Privacy in Toilets and Bathing Areas	9
Table -14 :	Availability of Basic Emergency Medical Care Equipment	9
Table -15 :	Availability of Child Friendly Exclusive Bathrooms/ Bathing Areas as per Norms.	10
Table -16 :	Availability of Child Friendly Exclusive Toilets as per Norms	10
Table -17 :	Availability of Safe & Purified Drinking Water Storage	11
Table -18 :	Availability and Accessibility of Enough/ Safe Toys for Children	11
Table -19 :	Availability and Provision of Individual Beds to Children	12
Table -20 :	Segregation of Children according to Age-Group for Stay & Activities	12
Table -21 :	Availability of Written Child Protection Policy	13
Table -22 :	Adherence to the Child Protection Policy by Staff & Management	13
Table -23 :	Availability of Grievance Redressal Mechanisms	14
Table -24 :	Adequate Measures to Prevent Any Form of Physical/ Emotional Abuse of Children that Results in Mental or Physical Pain/ Discomfort/ Trauma	t 15
Table -25 :	Following of a Daily Routine of Activities	15

Table -26:	Daily routine Prepared in Consultation with the Children's Committee and/ or with	
	Children's Participation	16
Table -27 :	Meals Planned in Consultation with Children	16
Table -28 :	Meals Provided in accordance with Prescribed Norms/ Diet Scale	17
Table -29 :	Provision of Individual, Clean, Seasonal & Age Appropriate Clothes, Articles & Toilet as per Norms	ries 17
Table -30 :	Provision of Individual, Clean, Seasonally Appropriate Mats & Sleeping Materials as Norms	per 18
Table -31:	Health Check-up of Every Child at the Time of Admission	18
Table -32 :	Educational Assessment of Every Child and Addressing their Need based on the Same	19
Table -33 :	Provision of Age appropriate Formal Education to All Children	19
Table -34 :	Availability of Counselor's Report/ Case History of Each Child	20
Table -35:	Availability of Initial Reports of Interaction with the Child	20
Table -36 :	Maintenance of Prescribed Registers	21
Table -37:	Availability of Detailed Information about the Sources of Funding	22
Table -38:	Various Sources of Funding Reported by the CCIs	22
Table -38a:	Number of Sources of Funding Reported by the CCIs	23
Table -38b :	FCRA Funding vis-à-vis FCRA Registration in CCIs	23
Table -39 :	Inspection of the CCIs by the Inspection Committee	24
Table -40 :	Provision of Feedback by the Inspection Committee	25
Table -41 :	Nature of Feedback Provided by the Inspection Committee	25
Table -42:	Inspection of the CCIs by the Child Welfare Committee/ JJ Board	26
Table -43 :	Provision of Feedback by the Child Welfare Committee/ JJ Board	26
Table -44 :	Nature of Feedback Provided by the Child Welfare Committee/ JJ Board	27
Table -45 :	Established Linkages of CCIs for Restoration & Rehabilitation of Children	27

# **Contents:** List of Charts

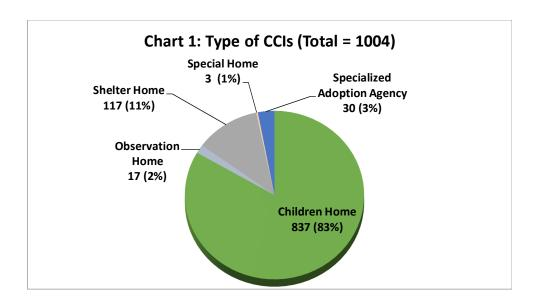
Chart -1:	Type of CCIs	1
Chart -2 :	Distribution of CCIs by the Gender of Children	2
Chart -3:	Type of Management of CCI	2
Chart -4 :	Registration of CCIs under SR/ Trust/ Companies Act	3
Chart -5 :	Registration of CCIs under JJ Act	3
Chart -6 :	Constitution of Management Committee (MC)	4
Chart -7 :	MC Meetings Conducted as per JJ Act	4
Chart -8 :	Proportion of CCIs having Adequate Staffing as per JJ Act	5
Chart -9 :	Training Organized for the Staff on Key Topics	6
Chart -10 :	Physical Infrastructure as per JJ Act	7
Chart -11 :	Display of Essential Details	8
Chart -12 :	Availability of Clear Guidelines regarding Access of Staff/ Visitors in Identified Areas	8
Chart -13 :	Privacy in Toilets and Bathing Areas	9
Chart -14 :	Availability of Basic Emergency Medical Care Equipment	9
Chart -15 :	Availability of Child Friendly Exclusive Bathrooms/ Bathing Areas as per Norms.	10
Chart -16 :	Availability of Child Friendly Exclusive Toilets as per Norms	10
Chart -17 :	Availability of Safe & Purified Drinking Water Storage	11
Chart -18 :	Availability and Accessibility of Enough/ Safe Toys for Children	11
Chart -19 :	Availability and Provision of Individual Beds to Children	12
Chart -20 :	Segregation of Children according to Age-Group for Stay & Activities	12
Chart -21 :	Availability of Written Child Protection Policy	13
Chart -22 :	Adherence to the Child Protection Policy by Staff & Management	13
Chart -23 :	Availability of Grievance Redressal Mechanisms	14
Chart -24 :	Adequate Measures to Prevent Any Form of Physical/ Emotional Abuse of Children that Results in Mental or Physical Pain/ Discomfort/ Trauma	t 15
Chart -25 :	Following of a Daily Routine of Activities	15

Chart -26:	Daily routine Prepared in Consultation with the Children's Committee and/ or with Children's Participation	16
Chart -27 :		16
	Meals Provided in accordance with Prescribed Norms/ Diet Scale	17
Chart -29 :		
	as per Norms	17
Chart -30 :	Provision of Individual, Clean, Seasonally Appropriate Mats & Sleeping Materials as Norms	per 18
Chart -31:	Health Check-up of Every Child at the Time of Admission	18
Chart -32:	Educational Assessment of Every Child and Addressing their Need based on the Same	19
Chart -33:	Provision of Age appropriate Formal Education to All Children	19
Chart -34:	Availability of Counselor's Report/ Case History of Each Child	20
Chart -35:	Availability of Initial Reports of Interaction with the Child	20
Chart -36:	Maintenance of Prescribed Registers	21
Chart -37:	Availability of Detailed Information about the Sources of Funding	22
Chart -38:	Various Sources of Funding Reported by the CCIs	22
Chart -38a:	Number of Sources of Funding Reported by the CCIs	23
Chart -38b :	FCRA Funding vis-à-vis FCRA Registration in CCIs	24
Chart -39 :	Inspection of the CCIs by the Inspection Committee	24
Chart -40 :	Provision of Feedback by the Inspection Committee	25
Chart -41 :	Nature of Feedback Provided by the Inspection Committee	25
Chart -42:	Inspection of the CCIs by the Child Welfare Committee/ JJ Board	26
Chart -43:	Provision of Feedback by the Child Welfare Committee/ JJ Board	26
Chart -44:	Nature of Feedback Provided by the Child Welfare Committee/ JJ Board	27
Chart -45:	Established Linkages of CCIs for Restoration & Rehabilitation of Children	28

### 1. Type of CCIs (Total = 1004)

There are five types of Juvenile Justice Institutions/ Child Care Institutions (CCI) that exist in India – Children's Home/ Fit Facility, Shelter Home/ Open Shelter, Specialized Adoption Agency, Observation Home, and Special Home/ Place of Safety. The following table (Table 1) gives the CCI wise break-up for the state of Karnataka.

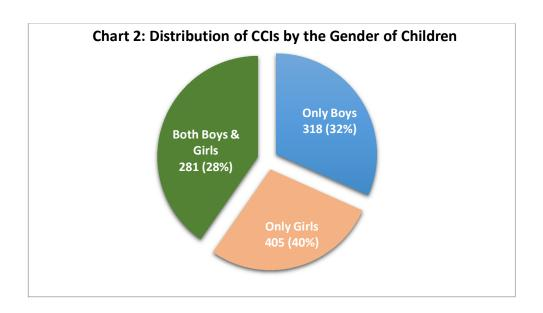
Table 1: Types of CCIs			
CCI Type	Count	%	
Children Home	837	83.4%	
Observation Home	17	1.7%	
Shelter Home	117	11.7%	
Special Home	3	.3%	
Specialized Adoption Agency	30	3.0%	
Based on observation and records of CCIs.			



### 2. Distribution of CCIs by the Gender of Children

Karnataka has a total of 1004 CCIs for accommodating children; either girls or boys or both. The Table below (Table 2) gives details of the distribution of CCIs by the gender of the children.

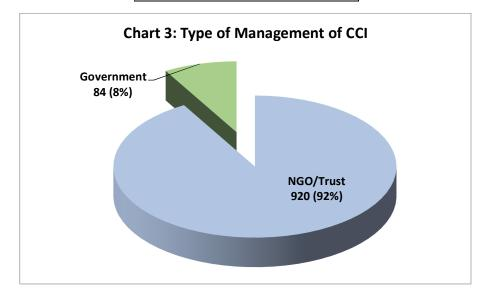
Table 2: Distribution of CCIs by the Gender of Children				
Gender Type	Number	Percent		
Only Boys	318	31.7		
Only Girls	281	28.0		
Both Boys & Girls	405	40.3		
Total 1004 100.0				
Based on observation and records of CCIs.				



### 3. Type of Management of CCI

As per the provisions laid out under Section 50(1) of JJ Act 2015, CCIs could be established by every district or group of districts, either by itself or through voluntary or non-governmental organizations. The CCI wise break-up on basis of type of management is tabulated below (Table 3).

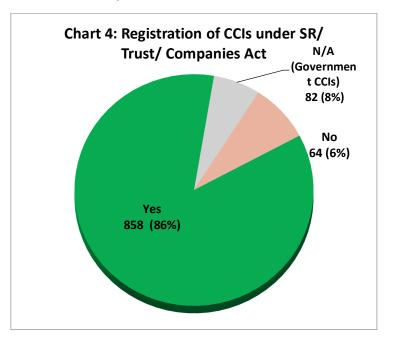
Table 3: Type of Management of CCI			
Management	Number	Percent	
Туре	Number Percent		
NGO, Trust	920	91.6	
Government	84	8.4	
Total	1004	100.0	
Based on responses of the management of CCIs.			



### 4. Registration of CCIs under SR/ Trust/ Companies Act

Table 4 : Registration of CCIs under SR/ Trust/ Companies Act			
Response	Number	Percent	
Yes	858	85.5	
No	64	6.4	
N/A* (Government CCIs)	82	8.2	
Total	1004	100.0	

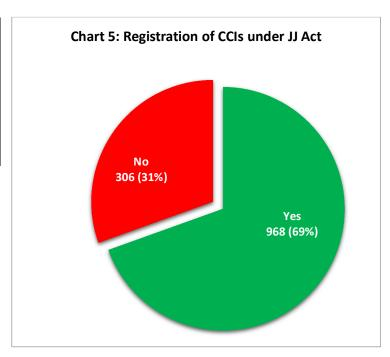
<sup>\*:</sup> Government CCIs need not be registered under SR/ Trust/ Companies Act.
Based on records and responses given by the management of CCIs.



### 5. Registration of CCIs under JJ Act

According to Rule 21 (JJ Model Rules, 2016) and Section 41 (JJ Act, 2015), at the time of registration, the State Government shall determine and record capacity & purpose of the institution; and shall register the institution as a Children's Home/ Open Shelter/ Specialized Adoption Agency/ Observation Home/ Special Home (Place of Safety), as the case may be.

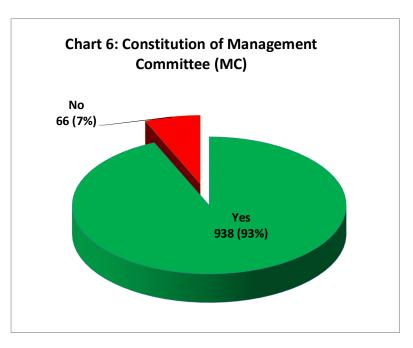
Table 5: Registration of CCIs under JJ Act			
Response	Number	Percent	
Yes	698	69.5	
No	306	30.5	
Total 1004 100.0			
Based on records and responses given by the management of CCIs.			



### 6. Constitution of Management Committee (MC):

According to the JJ Model Rules, 2016; Rule 39(1), every Child Care Institution shall have a Management Committee for the management of the institution and monitoring the progress of every child.

Table 6: Constitution of Management Committee (MC)			
Response	Number	Percent	
Yes	938	93.4	
No	66	6.6	
Total	1004	100.0	
Based on responses given by the management of CCIs.			



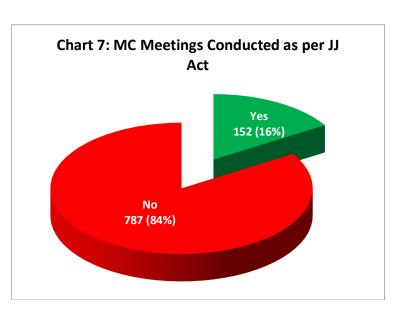
### 7. MC Meetings Conducted as per JJ Act

According to the JJ Model Rules, 2016; Rule 39(4), the Management Committee shall meet at least once every month to consider and review the functioning of Child Care Institution.

Table 7: MC Meetings Conducted as per JJ Act				
MC Meetings				
Conducted	Number	Percent		
as per JJ Act				
Yes	152	16.2		
No	787	83.8		
Total	939	100.0		

<sup>\*:</sup> Total number of CCIs where MC was formed.

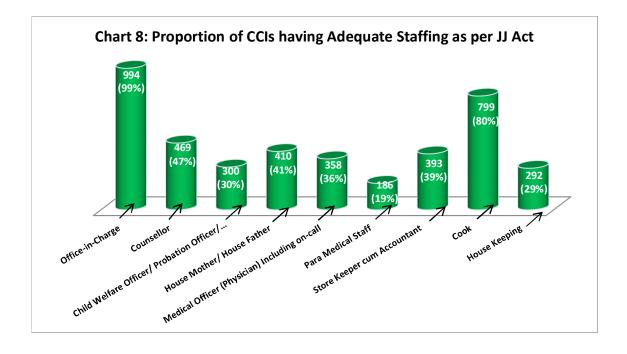
Based on responses given by the management of CCIs.



### 8. Proportion of CCIs having Adequate Staffing as per JJ Act

According to the JJ Model Rules, 2016, staffing pattern for a Child Care Institution has been specified in Rule 26(7). The number of posts in each category of staff shall be fixed on the basis of capacity of the institution and shall proportionately increase with the increase in the capacity of the institution [Rule 26(3)]. Abiding by these rules, the staffing pattern was thus adjusted for Child Care Institutions covered in this study.

Table 8: Proportion of CCIs having Adequate Staffing as per JJ Act			
Staff Personnel	Ye	Yes	
Stan Personner	Count	%	
Office-in-Charge	994	99.0%	
Counsellor	469	46.7%	
Child Welfare Officer/ Probation Officer/ Case Worker	300	29.9%	
House Mother/ House Father	410	40.8%	
Medical Officer (Physician) Including on-call	358	35.7%	
Para Medical Staff	186	18.5%	
Store Keeper cum Accountant	393	39.1%	
Cook	799	79.6%	
House Keeping	292	29.1%	
The total of percentages may exceed 100 due to multiple responses.			
Based on observation and records of CCIs.			

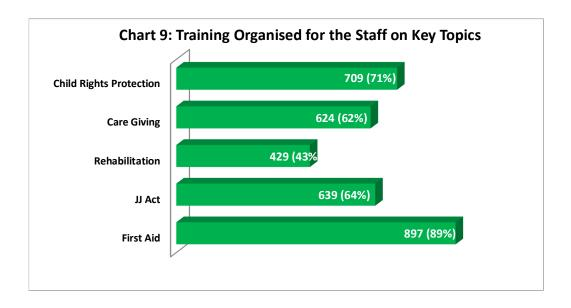


### 9. Training Organized for the Staff on Key Topics

According to Rule 89(1) [JJ Model Rules, 2016], the State Government shall provide for training of personnel appointed under the Act and the rules and each category of staff, keeping in view with their statutory responsibilities and specific job requirements. In addition, Rule 34[3(vi]) suggests that every institution to have first aid kit and all staff to be trained in handling first aid.

Table 9: Training Organized for the Staff on Key Topics		
Key Topics	Yes	
	Count	%
Child Rights Protection	709	70.6%
Care Giving	624	62.2%
Rehabilitation	429	42.7%
JJ Act	639	63.6%
First Aid	897	89.3%

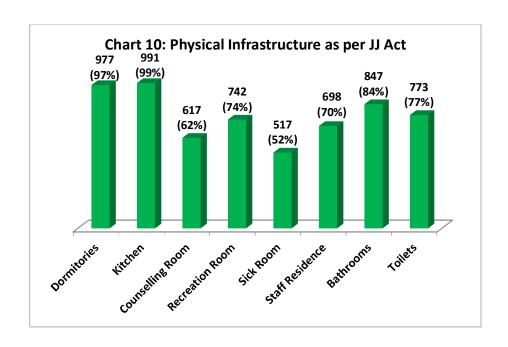
The total of percentages may exceed 100 due to multiple responses. Based on records of CCIs.



### 10. Physical Infrastructure as per JJ Act

According to Rule 10(i) (JJ Model Rules, 2016), all institutions shall make provision of first-aid kit, fire extinguishers in kitchen, recreation room, dormitories, store rooms and counseling room.

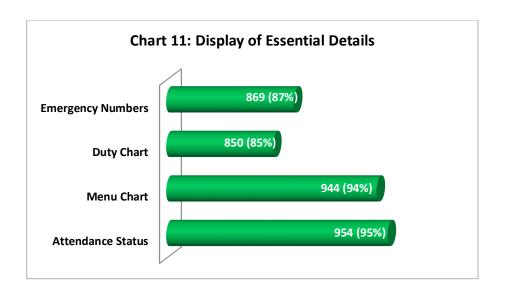
Table 10: Physical Infrastructure as per JJ Act		
Physical	,	Yes
Physical Infrastructure	Count	%
Dormitories	977	97.3%
Kitchen	991	98.7%
Counseling Room	617	61.5%
Recreation Room	742	73.9%
Sick Room	517	51.5%
Staff Residence	698	69.5%
Bathrooms	847	84.4%
Toilets	773	77.0%
The total of percentages may exceed 100 due to multiple responses.  Based on observation of CCIs.		



### 11. Display of Essential Details

- According to Rule 67[5(iii)] (JJ Model Rules, 2016), a duty roster shall be prepared and displayed at some prominent place in the premises of the Child Care Institution by the Person-in-charge.
- According to Rule 33(5) (JJ Model Rules, 2016), the menu for the day shall be prepared in consultation with the Children's Committee and shall be displayed in the dining hall.
- According to Rule 77(1) (JJ Model Rules, 2016), the Person-In-Charge shall maintain registers and forms under the JJ Model rules, 2016.
- According to Rule 36(5) (JJ Model Rules, 2016), regularity of the education programme and attendance of the children shall be ensured.

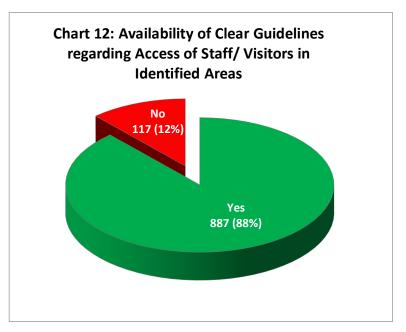
Table 11: Display of Essential Details		
Essential Details	,	⁄es
Essential Details	Count	%
Emergency Numbers	869	86.6%
Duty Chart	850	84.7%
Menu Chart	944	94.0%
Attendance Status	954	95.0%
The total of percentages may exceed 100 due to multiple responses.  Based on observation of CCIs.		



### 12. Availability of Clear Guidelines regarding Access of Staff/ Visitors in Identified Areas

According to Rule 78(5), the Person-In-Charge shall take all steps to inform the visitors to maintain the dignity of the children.

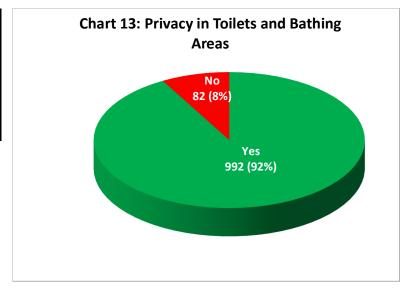
Table 12: Availability of Clear Guidelines regarding Access of Staff/ Visitors in Identified Areas		
Response	Number	Percent
Yes	887	88.3
No	117	11.7
Total	1004	100.0
Based on observation of CCIs.		



### 13. Privacy in Toilets and Bathing Areas

According to Rule 67(12) [JJ Model Rules, 2016], Closed Circuit Television cameras may be installed at all key points such as all entry and exit points to the Child Care Institution, reception, corridors, kitchen, pantry or store room, dormitories, entry and exit points of the washrooms with due regard to the privacy and dignity of the children.

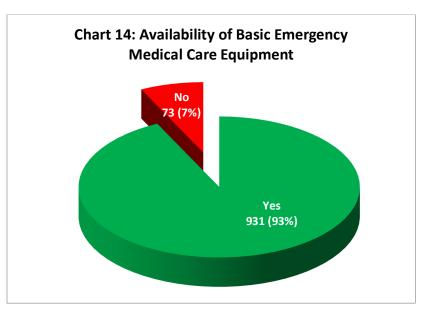
Table 13: Privacy in Toilets and Bathing Areas		
Response	Number	Percent
Yes	922	91.8
No	82	8.2
Total	1004	100.0
Based on observation of CCIs.		



### 14. Availability of Basic Emergency Medical Care Equipment

According to Rule 34(6) [JJ Model Rules, 2016], the State Government through the District Child Protection Unit shall make provisions for those children diagnosed with special problems such as hormonal problems, immuno-compromised diseases, physical and mental disabilities on the recommendation of the medical officer.

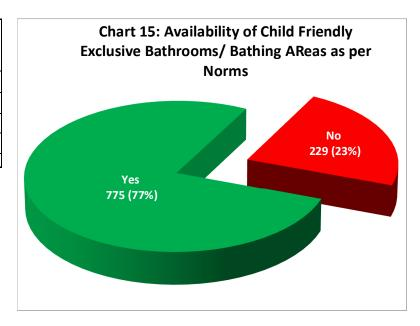
Table 14: Availability of Basic Emergency Medical Care Equipment		
Response	Number	Percent
Yes	931	92.7
No	73	7.3
Total	1004	100.0
Based on observation of CCIs.		



## 15. Availability of Child Friendly Exclusive Bathrooms/ Bathing Areas as per Norms

According to Rule 31[1(viii)] (JJ Model Rules, 2016), every Child Care Institution shall have sufficient number of well-lit and airy bathrooms with proper fittings in the proportion of at least one bath room for ten children.

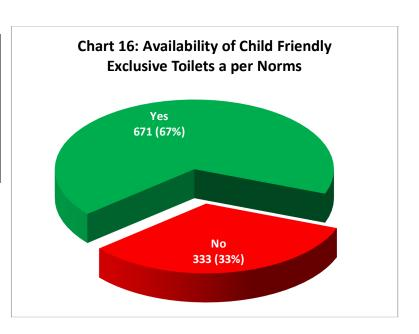
Table 15: Availability of Child Friendly Exclusive Bathrooms/ Bathing Areas as per Norms		
Response	Number	Percent
Yes	775	77.2
No	229	22.8
Total	1004	100.0
Based on observation of CCIs.		



### 16. Availability of Child Friendly Exclusive Toilets as per Norms

According to Rule 31[1(vii)] (JJ Model Rules, 2016), every Child Care Institution shall have sufficient number of well-lit and airy toilets with proper fittings in the proportion of at least one toilet for seven children.


Table 16: Availability of Child Friendly Exclusive Toilets as per Norms		
Response	Number	Percent
Yes	671	66.8
No	333	33.2
Total	1004	100.0
Based on observation of CCIs.		



### 17. Availability of Safe & Purified Drinking Water Storage

According to Rule 31[1(i)] (JJ Model Rules, 2016), every Child Care Institution shall have sufficient treated drinking water; water filters or RO shall be installed at multiple locations in the premises for easy access such as kitchen, dormitory, recreational rooms etc.

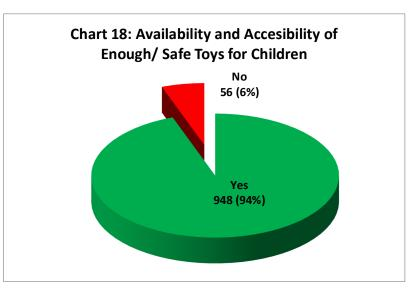
Table 17: Availability of Safe & Purified Drinking Water Storage		
Response	Number	Percent
Yes	921	91.7
No	83	8.3
Total	1004	100.0
Based on observation of CCIs.		



### 18. Availability and Accessibility of Enough/ Safe Toys for Children

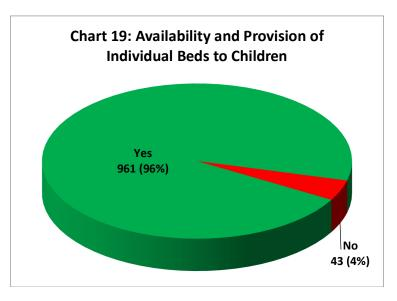
According to Rule 38(2) (JJ Model Rules, 2016), sufficient space shall be made available for outdoor sports and games.

Table 18: Availability and Accessibility of Enough/ Safe Toys for Children		
Response	Number	Percent
Yes	948	94.4
No	56	5.6
Total	1004	100.0
Based on observation of CCIs.		



### 19. Availability and Provision of Individual Beds to Children.

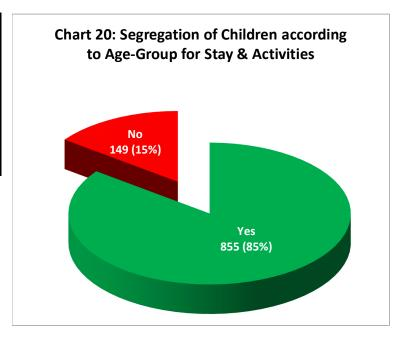
Table 19: Availability and Provision of Individual Beds to Children		
Response	Number	Percent
Yes	961	95.7
No	43	4.3
Total	1004	100.0
Based on observation of CCIs.		



### 20. Segregation of Children according to Age-Group for Stay & Activities

According to Rule 39(2) (JJ Model Rules, 2016), in order to ensure proper care and treatment as per the individual care plans, children shall be grouped on the basis of age, nature of offence or kind of care required, physical and mental health and length of stay.

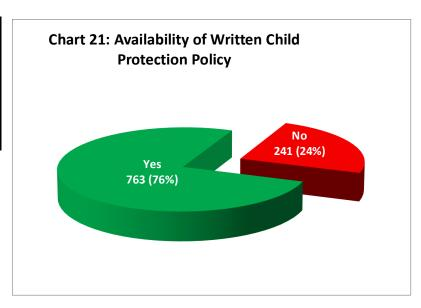
Table 20: Segregation of Children according to Age-Group for Stay & Activities		
Response	Number	Percent
Yes	855	85.2
No	149	14.8
Total	1004	100.0
Based on observation of CCIs.		



### 21. Availability of Written Child Protection Policy

According to Rule 29(3) (JJ Model Rules, 2016), every Child Care Institution shall keep a copy of the Act and the rules framed by the State Government, for use by both the staff and children residing therein.

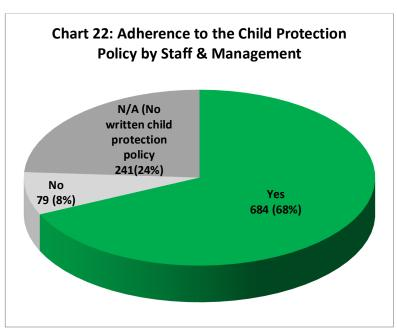
Table 21: Availability of Written Child Protection Policy		
Response	Number	Percent
Yes	763	76.0
No	241	24.0
Total	1004	100.0
Based on observation of CCIs.		



### 22. Adherence to the Child Protection Policy by Staff & Management

According to Rule 29(3) (JJ Model Rules, 2016), every Child Care Institution shall keep a copy of the Act and the rules framed by the State Government, for use by both the staff and children residing therein.

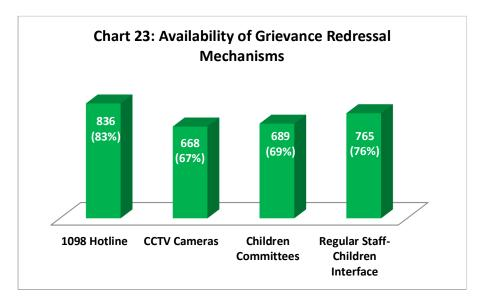
Table 22: Adherence to the Child Protection Policy by Staff & Management		
Response	Number	Percent
Yes	684	68.1
No	79	7.9
N/A (No written child protection policy)	241	24.0
Total	1004	100.0
Based on responses given by the management of CCIs.		



### 23. Availability of Grievance Redressal Mechanisms

According to Rule 39(5) (JJ Model Rules, 2016), the Management Committee shall set up a complaint and redressal mechanism in every Child Care Institution and a Children's Suggestion Box shall be installed in every institution at a place easily accessible to children away from the office set up and closer to the residence or rooms or dormitories of the children.

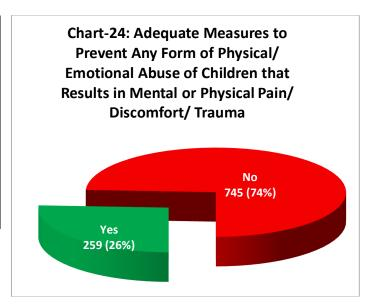
Table 23: Availability of Grievance Redressal Mechanisms		
Grievance	Yes	Yes
Redressal		
Mechanisms	Count	%
1098 Hotline	836	83.3%
CCTV Cameras	668	66.5%
Children Committees	689	68.6%
Regular Staff- Children Interface 765 76.2%		
The total of percentages may exceed 100 due to multiple responses.		
Based on observation and records of CCIs.		



# 24. Adequate Measures to Prevent Any Form of Physical/ Emotional Abuse of Children that Results in Mental or Physical Pain/ Discomfort/ Trauma

According to Rule 76(1) (JJ Model Rules, 2016), every Child Care Institution shall evolve a system of ensuring that there is no abuse, neglect and maltreatment and shall include the staff who is aware of what constitutes abuse, neglect and maltreatment, and their early indication and how to respond to these abuses.

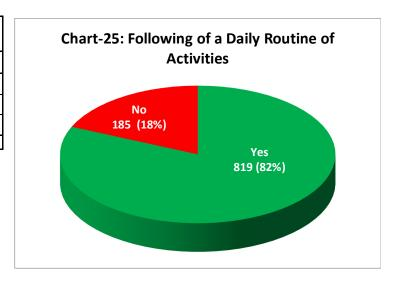
Table 24: Adequate Measures to Prevent Any Form of Physical/ **Emotional Abuse of Children that** Results in Mental or Physical Pain/ **Discomfort/Trauma** Response Number Percent Yes 259 25.8 No 745 74.2 Total 1004 100.0 Based on observation and records of CCIs.



### 25. Following of a Daily Routine of Activities

According to Rule 32(1)/ Rule 69 [L(2)] (JJ Model Rules, 2016), every Child Care Institution shall have a daily routine for children developed in consultation with the Children's Committees, which shall be prominently displayed at various places within the Child Care Institution.

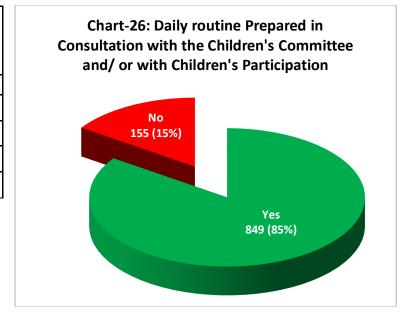
Table 25: Following of a Daily Routine of Activities			
Response	Number	Percent	
Yes	819	81.6	
No	185	18.4	
Total 1004 100.0			
Based on observation of CCIs.			



## 26. Daily routine Prepared in Consultation with the Children's Committee and/ or with Children's Participation

According to Rule 32(1)/ Rule 69 [L(2)] (JJ Model Rules, 2016), every Child Care Institution shall have a daily routine for children developed in consultation with the Children's Committees, which shall be prominently displayed at various places within the Child Care Institution.

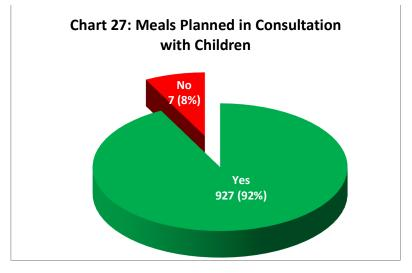
Table 26: Daily routine Prepared in Consultation with the Children's Committee and/ or with Children's Participation			
Response	Number	Percent	
Yes	849	84.6	
No	155	15.4	
Total 1004 100.0			
Based on responses given by the management of CCIs.			



### 27. Meals Planned in Consultation with Children

According to Rule 33(5) (JJ Model Rules, 2016), the menu for the day shall be prepared in consultation with the Children's Committee and shall be displayed in the dining hall.

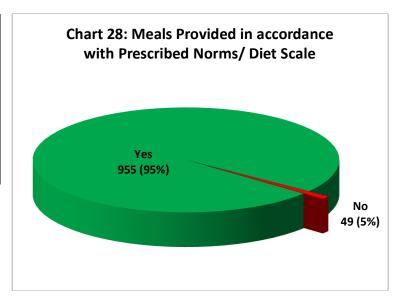
Table 27: Meals Planned in Consultation with Children		
Response	Number	Percent
Yes	927	92.3
No	77	7.7
Total	1004	100.0
Based on observation and responses given by the management of CCIs.		



### 28. Meals Provided in accordance with Prescribed Norms/ Diet Scale

According to Rule 33(1) (JJ Model Rules, 2016), nutrition and diet scale shall be followed by the Child Care Institutions.

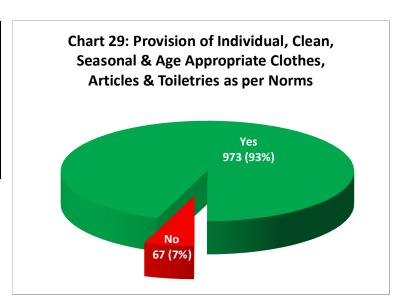
Table 28: Meals Provided in accordance with Prescribed Norms/ Diet Scale			
Response	Number	Percent	
Yes	955	95.1	
No	49	4.9	
Total 1004 100.0			
Based on observation and responses given by the management of CCIs.			



## 29. Provision of Individual, Clean, Seasonal & Age Appropriate Clothes, Articles & Toiletries as per Norms

According to Rule 30(1) (JJ Model Rules, 2016), minimum standards for clothing and bedding shall be as per the scale and climatic conditions.

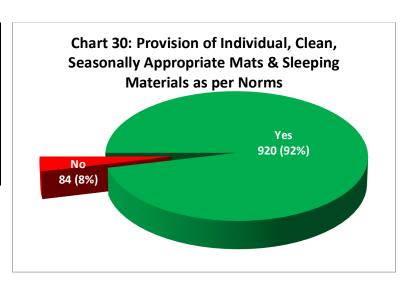
Table 29: Provision of Individual, Clean, Seasonal & Age Appropriate Clothes, Articles & Toiletries as per Norms		
Response	Number	Percent
Yes	937	93.3
No	67	6.7
Total 1004 100.0		
Based on responses given by the management of CCIs.		



## 30. Provision of Individual, Clean, Seasonally Appropriate Mats & Sleeping Materials as per Norms

According to Rule 30(1) (JJ Model Rules, 2016), minimum standards for clothing and bedding shall be as per the scale and climatic conditions.

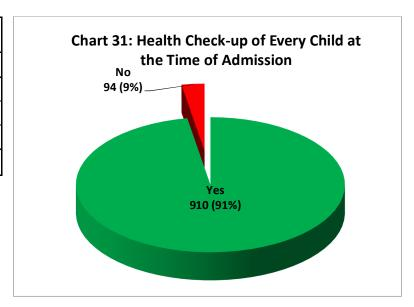
Table 30: Provision of Individual, Clean, Seasonally Appropriate Mats & Sleeping Materials as per Norms		
Response	Number	Percent
Yes	920	91.6
No	84	8.4
Total	1004	100.0
Based on responses given by the management of CCIs.		



### 31. Health Check-up of Every Child at the Time of Admission

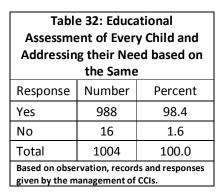
According to Rule 34[3(i)] (JJ Model Rules, 2016), every Child Care Institution shall arrange for medical examination of each child admitted in an institution by the Medical Officer within twenty-four hours of admission and in special cases or medical emergencies immediately.

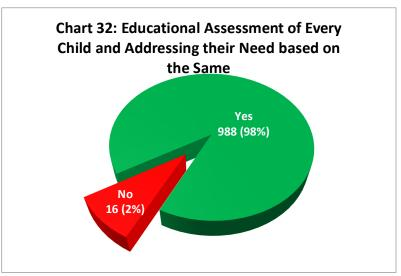
Table 31: Health Check-up of Every Child at the Time of Admission		
Response	Number	Percent
Yes	910	90.6
No	94	9.4
Total	1004	100.0
Based on responses given by the management of CCIs.		



## 32. Educational Assessment of Every Child and Addressing their Need based on the Same

According to Rule 36(4) (JJ Model Rules, 2016), specialized trainers and experts shall be appointed to cater to the educational needs of children with special needs either physical or mental. Learning disorders shall be identified, assessed and reported in the Individual Care Plan. Further assistance shall be given to the child by trained professionals.

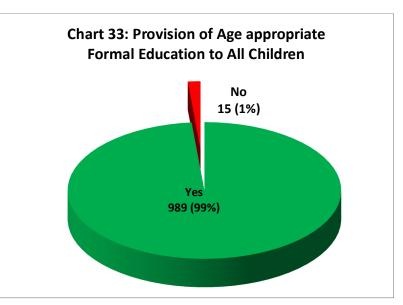




### 33. Provision of Age-appropriate Formal Education to All Children

According to Rule 36(1) (JJ Model Rules, 2016), every child care institution shall provide education to all children according to the age and ability, both inside the institution and outside, as per requirement.

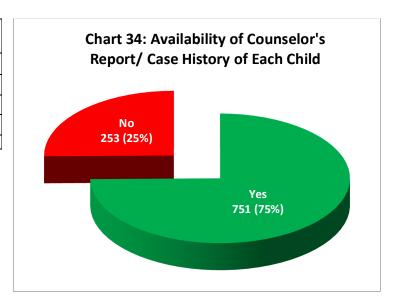
Table 33: Provision of Age appropriate Formal Education to All Children		
Response	Number	Percent
Yes	989	98.5
No	15	1.5
Total	1004	100.0
Based on responses given by the management of CCIs.		



### 34. Availability of Counselor's Report/ Case History of Each Child

- According to Rule 73[3(v)], every Child Care Institution shall maintain Case History form of each child under the JJ Model rules, 2016.
- According to Rule 73[3(vii)], every Child Care Institution shall maintain Counselor's report of each child under the JJ Model rules, 2016.

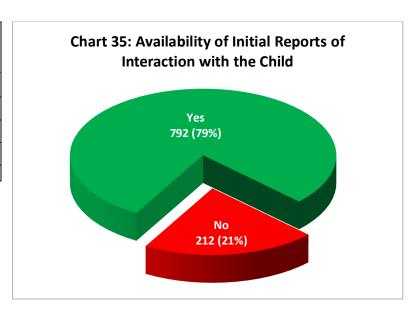
Table 34: Availability of Counselor's Report/ Case History of Each Child		
Response	Number	Percent
Yes	751	74.8
No	253	25.2
Total	1004	100.0
Based on records of CCIs.		



### 35. Availability of Initial Reports of Interaction with the Child

According to Rule 73[1(ix)], every Child Care Institution shall maintain initial reports of interaction with the child under the JJ Model rules, 2016.

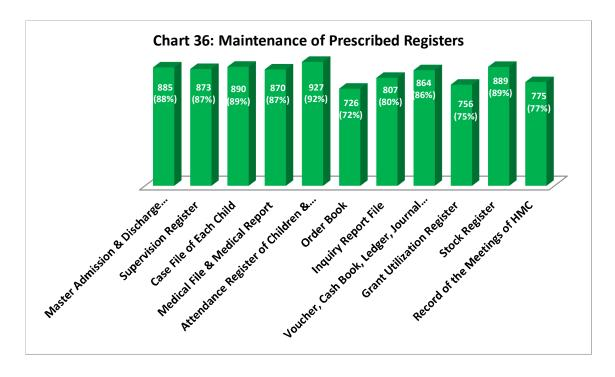
Table 35: Availability of Initial Reports of Interaction with the Child				
Response Number Percent				
Yes	792	78.9		
No	212	21.1		
Total 1004 100.0				
Based on records of CCIs.				



### 36. Maintenance of Prescribed Registers

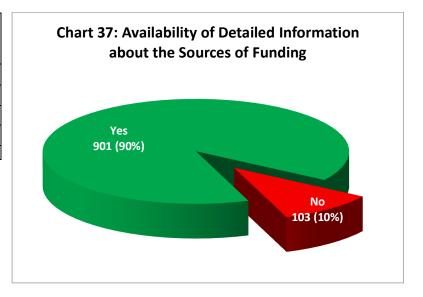
According to Rule 77(1), the Person-In-Charge shall maintain registers and forms under the JJ Model rules, 2016.

Table 36: Maintenance of Prescribed Registers			
Prescribed Registers	Count	%	
Master Admission & Discharge Register	885	88.1%	
Supervision Register	873	87.0%	
Case File of Each Child	890	88.6%	
Medical File & Medical Report	870	86.7%	
Attendance Register of Children & Staff	927	92.3%	
Order Book	726	72.3%	
Inquiry Report File	807	80.4%	
Voucher, Cash Book, Ledger, Journal & Annual Accounts	864	86.1%	
Grant Utilization Register	756	75.3%	
Stock Register	889	88.5%	
Record of the Meetings of HMC	775	77.2%	
The total of percentages may exceed 100 due to multiple responses.  Based on records of CCIs.			



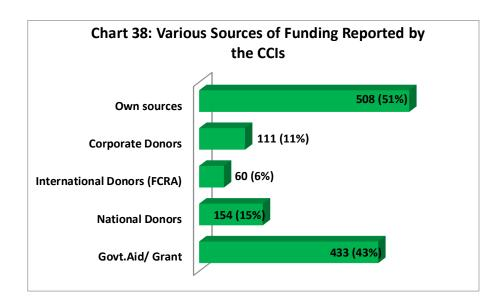
### 37. Availability of Detailed Information about the Sources of Funding

Table 37: Availability of Detailed Information about the Sources of Funding				
Response Number Percent				
Yes	901	89.7		
No 103 10.3				
Total 1004 100.0				
Based on records of CCIs.				



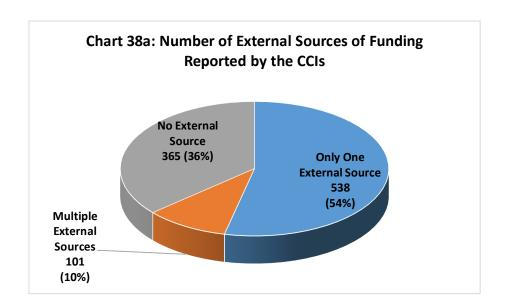
### 38. Various Sources of Funding Reported by the CCIs

Table 38: Various Sources of Funding Reported by the CCIs			
		Yes	
Sources of Funding		Count	%
Govt. Aid/ Grant		433	43.1%
National Donors		154	15.3%
International Donors (FCRA)		60	6.0%
Corporate Donors		111	11.1%
Own sources		508	50.6%
The total of percentages may exceed 100 due to multiple res	ponses.		
Based on responses given by the management of CCIs.			



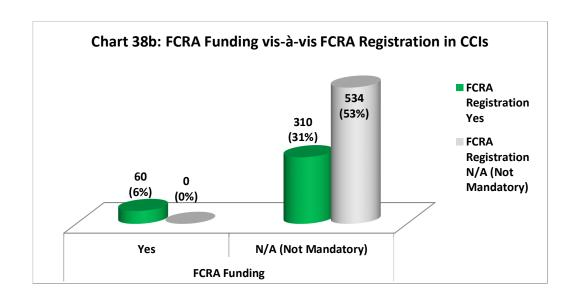
### 38a. Number of External Sources of Funding Reported by the CCIs

Table 38a: Number of External Sources of Funding Reported by the CCIs			
	Y	Yes	
Number of External Sources of Funding	Count	%	
Only One External Source	538	53.6	
Multiple External Sources	101	10.1	
No External Source (Run solely through Own Sources)	365	36.4	
Total	1004	100.0	
Based on records of CCIs.			



### 38b. FCRA Funding vis-à-vis FCRA Registration in CCIs

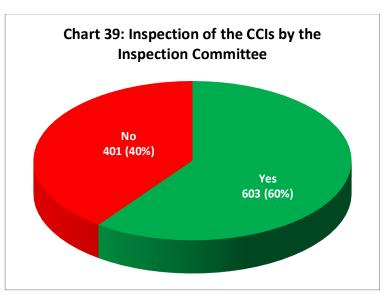
Table 38b: FCRA Funding vis-à-vis FCRA Registration in CCIs				
FCRA Funding			Total	
		Yes N/A (Not Mandatory)		
FCRA	Yes	60	310	370
Registration	N/A (Not Mandatory)	0	634	634
Total 60 944 1004				
Based on records of CCIs.				



### 39. Inspection of the CCIs by the Inspection Committee

According to Rule 73(4), the State Inspection Committee shall carry out random inspections of the institutions housing children to determine whether such institution is housing children in need of care and protection.

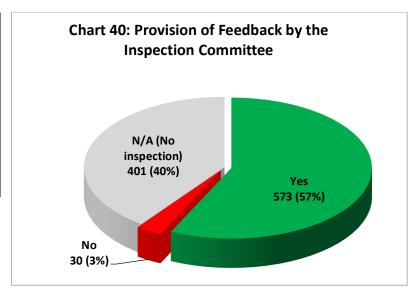
Table 39: Inspection of the CCIs by			
the Inspection Committee			
Response Number Percent			
Yes	603	60.1	
No	401	39.9	
Total	1004	100.0	
Based on records of CCIs.			



### 40. Provision of Feedback by the Inspection Committee

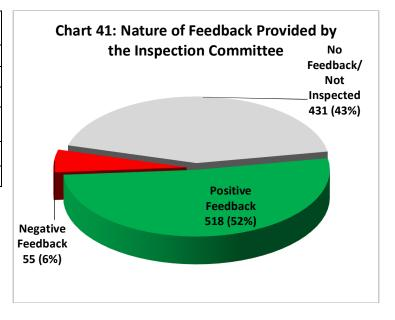
According to Rule 73(4), the State Inspection Committee shall carry out random inspections of the institutions housing children to determine whether such institution is housing children in need of care and protection.

Table 40: Provision of Feedback by the Inspection Committee				
Response	Number	Percent		
Yes	573	57.1		
No	30 3.0			
N/A (No inspection)	401 39.9			
Total 1004 100.0				
Based on records of CCIs.				



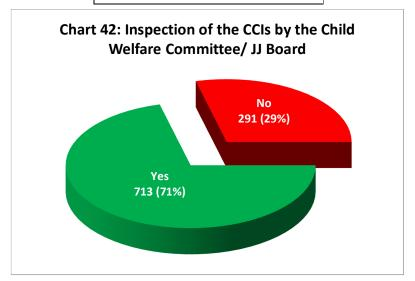
### 41. Nature of Feedback Provided by the Inspection Committee

Table 41: Nature of Feedback Provided by the Inspection Committee				
Feedback Number Percent				
Positive Feedback	518	51.6		
Negative 55 5.5				
No Feedback/Not 431 42.9				
Total 1004 100.0				
Based on observation and records of CCIs.				



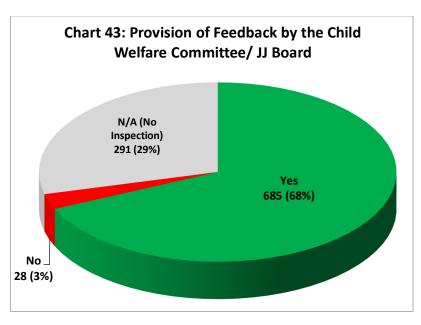
### 42. Inspection of the CCIs by the Child Welfare Committee/ JJ Board

Table 42: Inspection of the CCIs by the Child Welfare Committee/ JJ			
Board			
Response	Number	Percent	
Yes	713	71.0	
No 291 29.0			
Total	1004	100.0	
Based on records of CCIs.			



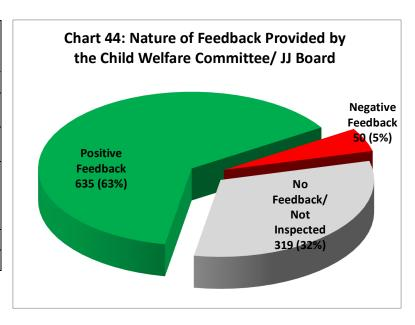
### 43. Provision of Feedback by the Child Welfare Committee/ JJ Board

Table 43: Provision of Feedback by the Child Welfare Committee/ JJ Board			
Response	Number	Percent	
Yes	685	68.2	
No	28	2.8	
N/A (No Inspection)	291 29.0		
Total	1004	100.0	
Based on records of CCIs.			



### 44. Nature of Feedback Provided by the Child Welfare Committee/ JJ Boa

Table 44: Nature of Feedback Provided by the Child Welfare Committee/ JJ Board					
Feedback	Feedback Number Percent				
Positive Feedback	635	63.2			
Negative Feedback	50	5.0			
No Feedback/ Not Inspected 319 31.8					
Total 1004 100.0					
Based on records of CCIs.					



## 45. Established Linkages of CCIs for Restoration & Rehabilitation of Children

Table 45: Established Linkages of CCIs for Restoration & Rehabilitation of Children					
Linkage	Count	%			
Other CCIs	697	69.4%			
CWC	920	91.6%			
CHILDLINE	851	84.8%			
DCPU	949	94.5%			
DSFAC	543	54.1%			

