State Report : Gujarat (Key Findings at a Glance)

Submitted to:

National Commission for Protection of Child Rights, 5th Floor, Chanderlok Building, 36, Janpath, New Delhi - 110001

Submitted by:



Research Consulting Training
15, Laxmanpuri, Faizabad Road, Lucknow-226016
Phone: 0522-2350825; 2352492; Fax No.: 0522 - 2350466
Email - ams@amsindia.org; Web.: www.amsindia.org

State Report : Gujarat (Key Findings at a Glance)

Submitted to:

National Commission for Protection of Child Rights, 5th Floor, Chanderlok Building, 36, Janpath, New Delhi - 110001

Submitted by:



Research | Consulting | Training 15, Laxmanpuri, Faizabad Road, Lucknow-226016 Phone: 0522-2350825; 2352492; Fax No.: 0522 - 2350466 Email - ams@amsindia.org; Web.: www.amsindia.org

Contents: List of Tables

Table -1 :	Type of CCIs	1
Table -2 :	Distribution of CCIs by the Gender of Children	1
Table -3 :	Type of Management of CCI	2
Table -4 :	Registration of CCIs under SR/ Trust/ Companies Act	2
Table -5 :	Registration of CCIs under JJ Act	2
Table -6 :	Constitution of Management Committee (MC)	3
Table -7 :	MC Meetings Conducted as per JJ Act	7
Table -8 :	Proportion of CCIs having Adequate Staffing as per JJ Act	4
Table -9 :	Training Organized for the Staff on Key Topics	5
Table -10 :	Physical Infrastructure as per JJ Act	5
Table -11 :	Display of Essential Details	6
Table -12 :	Availability of Clear Guidelines regarding Access of Staff/ Visitors in Identified Areas	. 7
Table -13 :	Privacy in Toilets and Bathing Areas	7
Table -14 :	Availability of Basic Emergency Medical Care Equipment	8
Table -15 :	Availability of Child Friendly Exclusive Bathrooms/ Bathing Areas as per Norms.	8
Table -16 :	Availability of Child Friendly Exclusive Toilets as per Norms	9
Table -17 :	Availability of Safe & Purified Drinking Water Storage	9
Table -18 :	Availability and Accessibility of Enough/ Safe Toys for Children	10
Table -19 :	Availability and Provision of Individual Beds to Children	10
Table -20 :	Segregation of Children according to Age-Group for Stay & Activities	11
Table -21 :	Availability of Written Child Protection Policy	11
Table -22 :	Adherence to the Child Protection Policy by Staff & Management	11
Table -23 :	Availability of Grievance Redressal Mechanisms	12
Table -24 :	Adequate Measures to Prevent Any Form of Physical/ Emotional Abuse of Children that Results in Mental or Physical Pain/ Discomfort/ Trauma	t 13
Table -25 :	Following of a Daily Routine of Activities	13

Table -26:	Daily routine Prepared in Consultation with the Children's Committee and/ or with Children's Participation	14
Table -27 :	Meals Planned in Consultation with Children	14
Table -28 :	Meals Provided in accordance with Prescribed Norms/ Diet Scale	15
Table -29 :	Provision of Individual, Clean, Seasonal & Age Appropriate Clothes, Articles & Toilet as per Norms	ries 15
Table -30 :	Provision of Individual, Clean, Seasonally Appropriate Mats & Sleeping Materials as Norms	per 15
Table -31:	Health Check-up of Every Child at the Time of Admission	16
Table -32 :	Educational Assessment of Every Child and Addressing their Need based on the Same	16
Table -33 :	Provision of Age appropriate Formal Education to All Children	17
Table -34 :	Availability of Counselor's Report/ Case History of Each Child	17
Table -35:	Availability of Initial Reports of Interaction with the Child	17
Table -36 :	Maintenance of Prescribed Registers	18
Table -37:	Availability of Detailed Information about the Sources of Funding	19
Table -38:	Various Sources of Funding Reported by the CCIs	19
Table -38a:	Number of Sources of Funding Reported by the CCIs	20
Table -38b	FCRA Funding vis-à-vis FCRA Registration in CCIs	20
Table -39 :	Inspection of the CCIs by the Inspection Committee	21
Table -40 :	Provision of Feedback by the Inspection Committee	21
Table -41 :	Nature of Feedback Provided by the Inspection Committee	21
Table -42:	Inspection of the CCIs by the Child Welfare Committee/ JJ Board	22
Table -43 :	Provision of Feedback by the Child Welfare Committee/ JJ Board	22
Table -44 :	Nature of Feedback Provided by the Child Welfare Committee/ JJ Board	22
Table -45 :	Established Linkages of CCIs for Restoration & Rehabilitation of Children	23

Contents: List of Charts

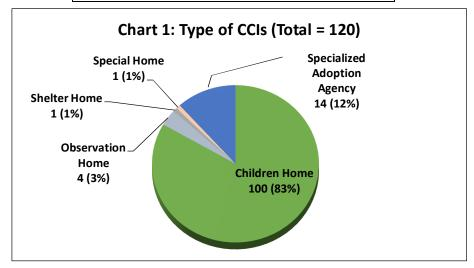
Chart -1:	Type of CCIs	1
Chart -2 :	Distribution of CCIs by the Gender of Children	1
Chart -3:	Type of Management of CCI	2
Chart -4 :	Registration of CCIs under SR/ Trust/ Companies Act	2
Chart -5 :	Registration of CCIs under JJ Act	3
Chart -6 :	Constitution of Management Committee (MC)	3
Chart -7 :	MC Meetings Conducted as per JJ Act	3
Chart -8 :	Proportion of CCIs having Adequate Staffing as per JJ Act	4
Chart -9 :	Training Organized for the Staff on Key Topics	5
Chart -10 :	Physical Infrastructure as per JJ Act	6
Chart -11 :	Display of Essential Details	7
Chart -12 :	Availability of Clear Guidelines regarding Access of Staff/ Visitors in Identified Areas	. 7
Chart -13 :	Privacy in Toilets and Bathing Areas	8
Chart -14 :	Availability of Basic Emergency Medical Care Equipment	8
Chart -15 :	Availability of Child Friendly Exclusive Bathrooms/ Bathing Areas as per Norms.	9
Chart -16 :	Availability of Child Friendly Exclusive Toilets as per Norms	9
Chart -17 :	Availability of Safe & Purified Drinking Water Storage	10
Chart -18 :	Availability and Accessibility of Enough/ Safe Toys for Children	10
Chart -19 :	Availability and Provision of Individual Beds to Children	10
Chart -20 :	Segregation of Children according to Age-Group for Stay & Activities	11
Chart -21 :	Availability of Written Child Protection Policy	11
Chart -22 :	Adherence to the Child Protection Policy by Staff & Management	12
Chart -23 :	Availability of Grievance Redressal Mechanisms	12
Chart -24 :	, , ,	t
	Results in Mental or Physical Pain/ Discomfort/ Trauma	13
Chart -25 :	Following of a Daily Routine of Activities	13

Chart -26:	Daily routine Prepared in Consultation with the Children's Committee and/ or with	
	Children's Participation	14
Chart -27 :	Meals Planned in Consultation with Children	14
Chart -28 :	Meals Provided in accordance with Prescribed Norms/ Diet Scale	15
Chart -29 :	Provision of Individual, Clean, Seasonal & Age Appropriate Clothes, Articles & Toilet	tries
	as per Norms	15
Chart -30 :	Provision of Individual, Clean, Seasonally Appropriate Mats & Sleeping Materials as Norms	per 15
Chart -31:	Health Check-up of Every Child at the Time of Admission	16
Chart -32:	Educational Assessment of Every Child and Addressing their Need based on the Same	16
Chart -33 :	Provision of Age appropriate Formal Education to All Children	17
Chart -34 :	Availability of Counselor's Report/ Case History of Each Child	17
Chart -35:	Availability of Initial Reports of Interaction with the Child	17
Chart -36 :	Maintenance of Prescribed Registers	18
Chart -37:	Availability of Detailed Information about the Sources of Funding	19
Chart -38:	Various Sources of Funding Reported by the CCIs	19
Chart -38a:	Number of Sources of Funding Reported by the CCIs	20
Chart -38b :	FCRA Funding vis-à-vis FCRA Registration in CCIs	20
Chart -39 :	Inspection of the CCIs by the Inspection Committee	21
Chart -40 :	Provision of Feedback by the Inspection Committee	21
Chart -41 :	Nature of Feedback Provided by the Inspection Committee	21
Chart -42:	Inspection of the CCIs by the Child Welfare Committee/ JJ Board	22
Chart -43 :	Provision of Feedback by the Child Welfare Committee/ JJ Board	22
Chart -44 :	Nature of Feedback Provided by the Child Welfare Committee/ JJ Board	22
Chart -45:	Established Linkages of CCIs for Restoration & Rehabilitation of Children	23

1. Type of CCIs (Total = 120)

There are five types of Juvenile Justice Institutions/ Child Care Institutions (CCI) that exist in India – Children's Home/ Fit Facility, Shelter Home/Open Shelter, Specialized Adoption Agency, Observation Home, and Special Home/ Place of Safety. The following table (Table 1) gives the CCI wise break-up for the state of Gujarat.

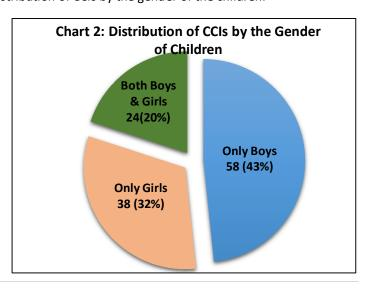
Table 1: Types of CCIs			
CCI Type	Count	%	
Children Home	100	83.3%	
Observation Home	4	3.3%	
Shelter Home	1	0.8%	
Special Home	1	0.8%	
Specialized Adoption Agency	14	11.7%	
Based on observation and records of CCIs.			



2. Distribution of CCIs by the Gender of Children

Gujarat has a total of 120 CCIs for accommodating children; either girls or boys or both. The Table below (Table 2) gives details of the distribution of CCIs by the gender of the children.

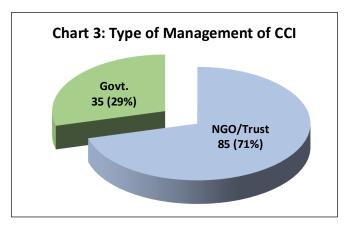
Table 2: Distribution of CCIs by the Gender of Children			
Gender Type	Number	Percent	
Only Boys	58	48.3	
Only Girls	38	31.7	
Both Boys &	24	20.0	
Girls			
Total	120	100.0	
Based on observation and records of CCIs.			



3. Type of Management of CCI

As per the provisions laid out under Section 50(1) of JJ Act 2015, CCIs could be established by every district or group of districts, either by itself or through voluntary or non-governmental organizations. The CCI wise break-up on basis of type of management is tabulated below (Table 3).

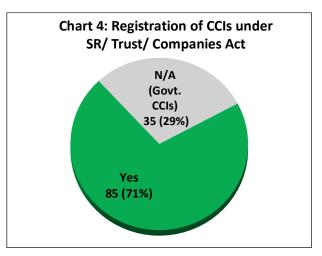
Table 3: Type of Management of CCI			
Management	Number	Percent	
Type NGO, Trust	85	70.8	
Government	35	29.2	
Total	120	100.0	
Based on responses of the management of CCIs.			



4. Registration of CCIs under SR/ Trust/ Companies Act

Table 4 : Registration of CCIs under SR/ Trust/ Companies Act		
Response	Number	Percent
Yes	85	70.8
N/A* (Government CCIs)	35	29.2
Total	120	100.0

^{*:} Government CCIs need not be registered under SR/ Trust/ Companies Act.
Based on records and responses given by the management of CCIs.

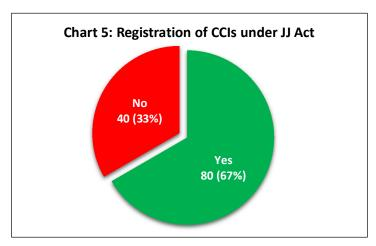


5. Registration of CCIs under JJ Act

According to Rule 21 (JJ Model Rules, 2016) and Section 41 (JJ Act, 2015), at the time of registration, the State Government shall determine and record capacity & purpose of the institution; and shall register the institution as a Children's Home/ Open Shelter/ Specialized Adoption Agency/

Table 5: Registration of CCIs under JJ Act			
Response	Number	Percent	
Yes	80	66.7	
No	40	33.3	
Total	120	100.0	
Based on records and responses given by the management of CCIs.			

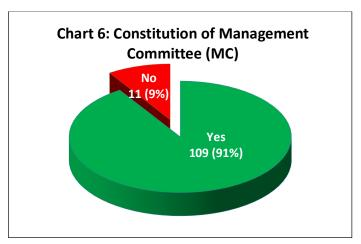
Observation Home/ Special Home (Place of Safety), as the case may be.



6. Constitution of Management Committee (MC):

According to the JJ Model Rules, 2016; Rule 39(1), every Child Care Institution shall have a Management Committee for the management of the institution and monitoring the progress of every child.

Table 6: Constitution of			
Management Committee (MC)			
Response	Number	Percent	
Yes	109	90.8	
No	11	9.2	
Total	120	100.0	
Based on responses given by the management of CCIs.			



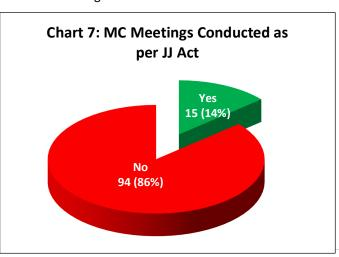
7. MC Meetings Conducted as per JJ Act

According to the JJ Model Rules, 2016; Rule 39(4), the Management Committee shall meet at least once every month to consider and review the functioning of Child Care Institution.

Table 7: MC Meetings Conducted as per JJ Act			
MC Meetings Conducted as per JJ Act	Number	Percent	
Yes	15	13.8	
No	94	86.2	
Total	109	100.0	

^{*:} Total number of CCIs where MC was formed.

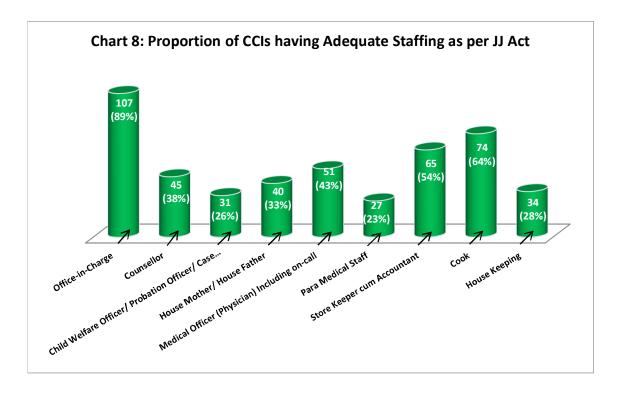
Based on responses given by the management of CCIs.



8. Proportion of CCIs having Adequate Staffing as per JJ Act

According to the JJ Model Rules, 2016, staffing pattern for a Child Care Institution has been specified in Rule 26(7). The number of posts in each category of staff shall be fixed on the basis of capacity of the institution and shall proportionately increase with the increase in the capacity of the institution [Rule 26(3)]. Abiding by these rules, the staffing pattern was thus adjusted for Child Care Institutions covered in this study.

Table 8: Proportion of CCIs having Adequate Staffing as per JJ Act			
Ctoff Domony of	Yes		
Staff Personnel	Count	%	
Office-in-Charge	107	89.2%	
Counsellor	45	37.5%	
Child Welfare Officer/ Probation Officer/ Case Worker	31	25.8%	
House Mother/ House Father	40	33.3%	
Medical Officer (Physician) Including on-call	51	42.5%	
Para Medical Staff	27	22.5%	
Store Keeper cum Accountant	65	54.2%	
Cook	77	64.2%	
House Keeping	34	28.3%	
The total of percentages may exceed 100 due to multiple responses. Based on observation and records of CCIs.			



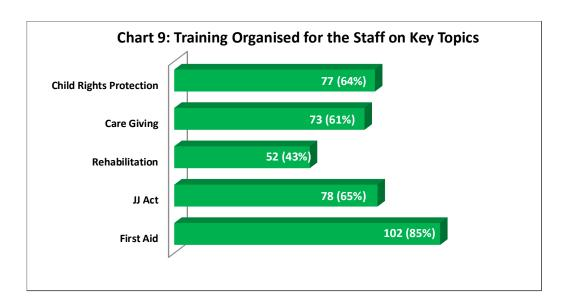
9. Training Organized for the Staff on Key Topics

According to Rule 89(1) [JJ Model Rules, 2016], the State Government shall provide for training of personnel appointed under the Act and the rules and each category of staff, keeping in view with

their statutory responsibilities and specific job requirements. In addition, Rule 34[3(vi]) suggests that every institution to have first aid kit and all staff to be trained in handling first aid.

Table 9: Training Organized for the Staff on Key Topics		
Kan Tania	Yes	
Key Topics	Count	%
Child Rights Protection	77	64.2%
Care Giving	73	60.8%
Rehabilitation	52	43.3%
JJ Act	78	65.0%
First Aid	102	85.0%

The total of percentages may exceed 100 due to multiple responses. Based on records of CCIs.

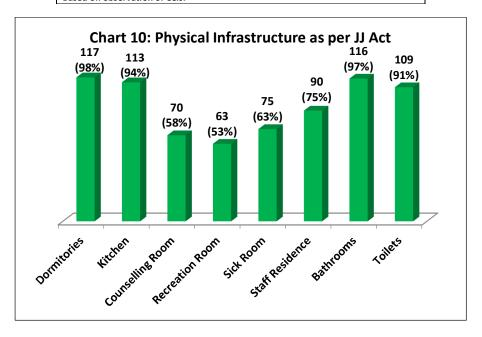


10. Physical Infrastructure as per JJ Act

According to Rule 10(i) (JJ Model Rules, 2016), all institutions shall make provision of first-aid kit, fire extinguishers in kitchen, recreation room, dormitories, store rooms and counseling room.

Table 10: Physical Infrastructure as per JJ Act			
Physical	Yes		
Infrastructure	Count	%	
Dormitories	117	97.5%	
Kitchen	113	94.2%	
Counseling Room	70	58.3%	
Recreation Room	63	52.5%	
Sick Room	75	62.5%	
Staff Residence	90	75.0%	
Bathrooms	116	96.7%	
Toilets	109	90.8%	

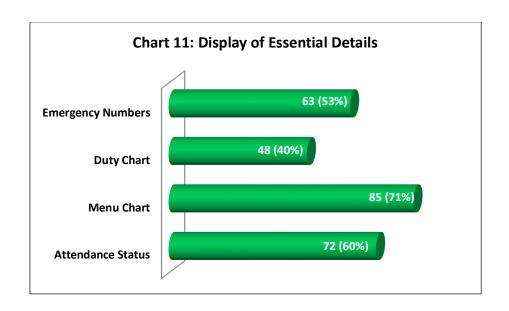
The total of percentages may exceed 100 due to multiple responses. Based on observation of CCIs.



11. Display of Essential Details

- According to Rule 67[5(iii)] (JJ Model Rules, 2016), a duty roster shall be prepared and displayed at some prominent place in the premises of the Child Care Institution by the Person-in-charge.
- According to Rule 33(5) (JJ Model Rules, 2016), the menu for the day shall be prepared in consultation with the Children's Committee and shall be displayed in the dining hall.
- According to Rule 77(1) (JJ Model Rules, 2016), the Person-In-Charge shall maintain registers and forms under the JJ Model rules, 2016.
- According to Rule 36(5) (JJ Model Rules, 2016), regularity of the education programme and attendance of the children shall be ensured.

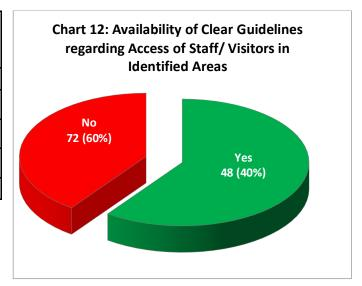
Table 11: Display of Essential Details		
Faccatial Dataila	Yes	
Essential Details	Count	%
Emergency Numbers	63	52.5%
Duty Chart	48	40.0%
Menu Chart	85	70.8%
Attendance Status	72	60.0%
The total of percentages may exceed 100 due to make a on observation of CCIs.	nultiple responses.	



12. Availability of Clear Guidelines regarding Access of Staff/ Visitors in Identified Areas

According to Rule 78(5), the Person-In-Charge shall take all steps to inform the visitors to maintain the dignity of the children.

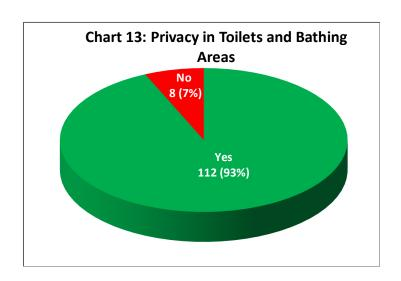
Table 12: Availability of Clear Guidelines regarding Access of Staff/ Visitors in Identified Areas		
Response	Number	Percent
Yes	72	60.0
No	48	40.0
Total	120	100.0
Based on observation of CCIs.		



13. Privacy in Toilets and Bathing Areas

According to Rule 67(12) [JJ Model Rules, 2016], Closed Circuit Television cameras may be installed at all key points such as all entry and exit points to the Child Care Institution, reception, corridors, kitchen, pantry or store room, dormitories, entry and exit points of the washrooms with due regard to the privacy and dignity of the children.

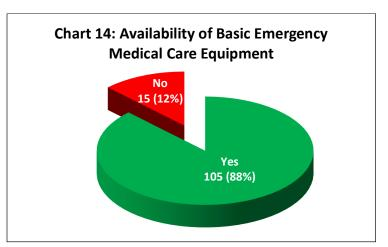
Table 13: Privacy in Toilets and Bathing Areas			
Response	Number	Percent	
Yes	112	93.3	
No	8	6.7	
Total	120	100.0	
Based on observation of CCIs.			



14. Availability of Basic Emergency Medical Care Equipment

According to Rule 34(6) [JJ Model Rules, 2016], the State Government through the District Child Protection Unit shall make provisions for those children diagnosed with special problems such as hormonal problems, immuno-compromised diseases, physical and mental disabilities on the recommendation of the medical officer.

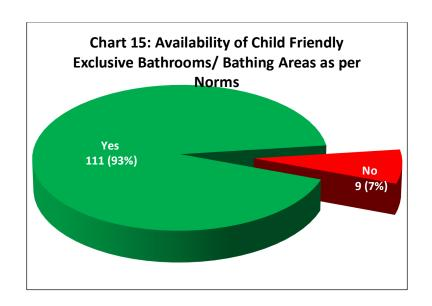
Table 14: Availability of Basic Emergency Medical Care Equipment		
Response	Number	Percent
Yes	105	87.5
No	15	12.5
Total	120	100.0
Based on observation of CCIs.		



15. Availability of Child Friendly Exclusive Bathrooms/ Bathing Areas as per Norms

According to Rule 31[1(viii)] (JJ Model Rules, 2016), every Child Care Institution shall have sufficient number of well-lit and airy bathrooms with proper fittings in the proportion of at least one bath room for ten children.

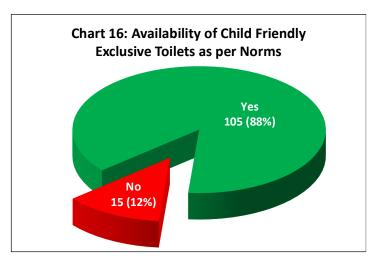
Table 15: Availability of Child Friendly Exclusive Bathrooms/ Bathing Areas as per Norms			
Response	Number	Percent	
Yes	111	92.5	
No 9 7.5			
Total 120 100.0			
Based on observation of CCIs.			



16. Availability of Child Friendly Exclusive Toilets as per Norms

According to Rule 31[1(vii)] (JJ Model Rules, 2016), every Child Care Institution shall have sufficient number of well-lit and airy toilets with proper fittings in the proportion of at least one toilet for seven children.

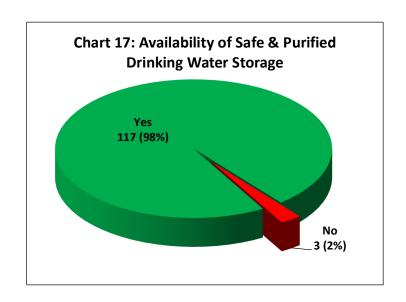
Table 16: Availability of Child Friendly Exclusive Toilets as per Norms			
Response	Number	Percent	
Yes	105	87.5	
No	15	12.5	
Total 120 100.0			
Based on observation of CCIs.			



17. Availability of Safe & Purified Drinking Water Storage

According to Rule 31[1(i)] (JJ Model Rules, 2016), every Child Care Institution shall have sufficient treated drinking water; water filters or RO shall be installed at multiple locations in the premises for easy access such as kitchen, dormitory, recreational rooms etc.

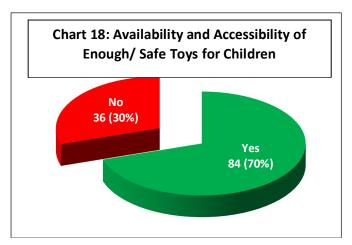
Table 17: Availability of Safe & Purified Drinking Water Storage			
Response	Number	Percent	
Yes	117	97.5	
No	3	2.5	
Total 120 100.0			
Based on observation of CCIs.			



18. Availability and Accessibility of Enough/ Safe Toys for Children

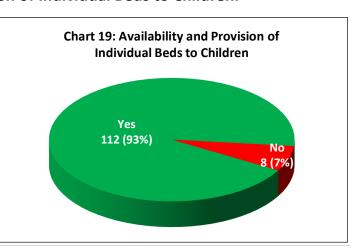
According to Rule 38(2) (JJ Model Rules, 2016), sufficient space shall be made available for outdoor sports and games.

Table 18: Availability and Accessibility of Enough/ Safe Toys for Children		
Response	Number	Percent
Yes	84	70.0
No	36	30.0
Total	120	100.0
Based on observation of CCIs.		



19. Availability and Provision of Individual Beds to Children.

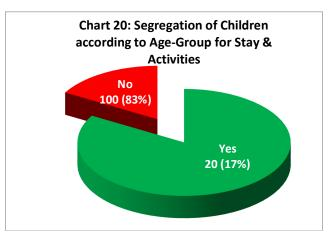
Table 19: Availability and Provision of Individual Beds to Children		
Response	Number	Percent
Yes	112	93.3
No	8	6.7
Total	120	100.0
Based on observation of CCIs.		



20. Segregation of Children according to Age-Group for Stay & Activities

According to Rule 39(2) (JJ Model Rules, 2016), in order to ensure proper care and treatment as per the individual care plans, children shall be grouped on the basis of age, nature of offence or kind of care required, physical and mental health and length of stay.

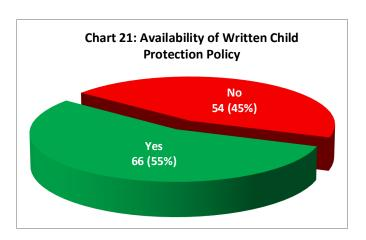
Table 20: Segregation of Children according to Age-Group for Stay & Activities		
Response	Number	Percent
Yes	100	83.3
No	20	16.7
Total 120 100.0		
Based on observation of CCIs.		



21. Availability of Written Child Protection Policy

According to Rule 29(3) (JJ Model Rules, 2016), every Child Care Institution shall keep a copy of the Act and the rules framed by the State Government, for use by both the staff and children residing therein.

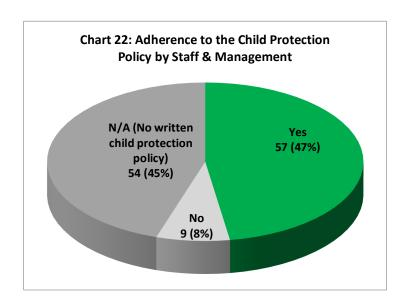
Table 21: Availability of Written Child Protection Policy			
Response	Number	Percent	
Yes	66	55.0	
No 54 45.0			
Total	120	100.0	
Based on observation of CCIs.			



22. Adherence to the Child Protection Policy by Staff & Management

According to Rule 29(3) (JJ Model Rules, 2016), every Child Care Institution shall keep a copy of the Act and the rules framed by the State Government, for use by both the staff and children residing therein.

Table 22: Adherence to the Child Protection Policy by Staff & Management		
Response	Number	Percent
Yes	57	47.5
No	9	7.5
N/A (No written child policy) 54 45.0		
Total 120 100.0		
Based on responses given by the management of CCIs.		



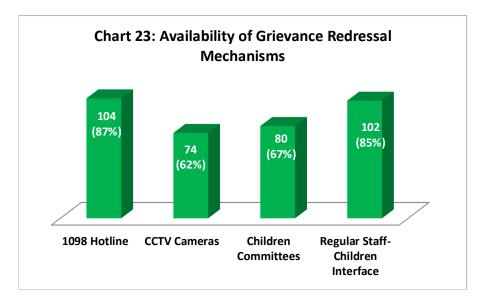
23. **Availability of Grievance Redressal Mechanisms**

According to Rule 39(5) (JJ Model Rules, 2016), the Management Committee shall set up a complaint and redressal mechanism in every Child Care Institution and a Children's Suggestion Box shall be installed in every institution at a place easily accessible to children away from the office set up and closer to the residence or rooms or dormitories of the children.

Table 23: Availability of Grievance Redressal Mechanisms		
	Yes	Yes
Grievance Redressal		
Mechanisms	Count	%
1098 Hotline	104	86.7%
CCTV Cameras	74	61.7%
Children Committees	80	66.7%
Regular Staff-Children Interface	102	85.0%
IIILEITACE		

The total of percentages may exceed 100 due to multiple responses.

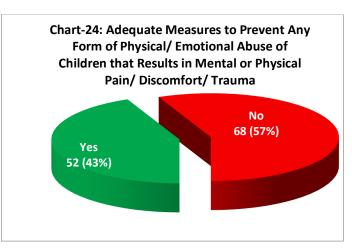
Based on observation and records of CCIs.



24. Adequate Measures to Prevent Any Form of Physical/ Emotional Abuse of Children that Results in Mental or Physical Pain/ Discomfort/ Trauma

According to Rule 76(1) (JJ Model Rules, 2016), every Child Care Institution shall evolve a system of ensuring that there is no abuse, neglect and maltreatment and shall include the staff who is aware of what constitutes abuse, neglect and maltreatment, and their early indication and how to respond to these abuses.

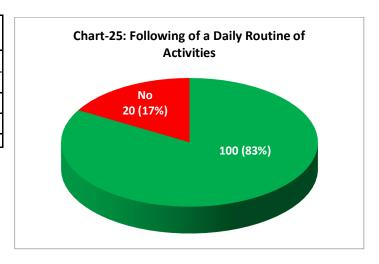
Table 24: Adequate Measures to Prevent Any Form of Physical/ **Emotional Abuse of Children that** Results in Mental or Physical Pain/ **Discomfort/Trauma** Response Number Percent 52 43.3 Yes No 56.7 68 120 100.0 Total Based on observation and records of CCIs.



25. Following of a Daily Routine of Activities

According to Rule 32(1)/ Rule 69 [L(2)] (JJ Model Rules, 2016), every Child Care Institution shall have a daily routine for children developed in consultation with the Children's Committees, which shall be prominently displayed at various places within the Child Care Institution.

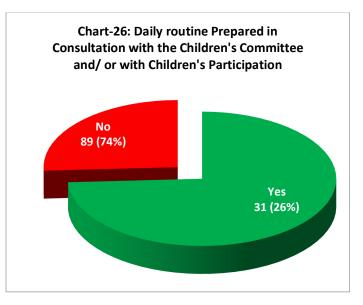
Table 25: Following of a Daily Routine of Activities		
Response	Number	Percent
Yes	100	83.3
No	20	16.7
Total	120	100.0
Based on observation of CCIs.		



26. Daily routine Prepared in Consultation with the Children's Committee and/ or with Children's Participation

According to Rule 32(1)/ Rule 69 [L(2)] (JJ Model Rules, 2016), every Child Care Institution shall have a daily routine for children developed in consultation with the Children's Committees, which shall be prominently displayed at various places within the Child Care Institution.

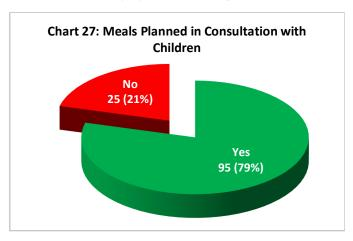
Table 26: Daily routine Prepared in Consultation with the Children's Committee and/ or with Children's Participation		
Response	Number	Percent
Yes	89	74.2
No	31	25.8
Total 120 100.0		
Based on responses given by the management of CCIs.		



27. Meals Planned in Consultation with Children

According to Rule 33(5) (JJ Model Rules, 2016), the menu for the day shall be prepared in consultation with the Children's Committee and shall be displayed in the dining hall.

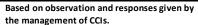
Table 27: Meals Planned in Consultation with Children			
Response	Number	Percent	
Yes	95	79.2	
No	25	20.8	
Total 120 100.0			
Based on observation and responses given by the management of CCIs.			

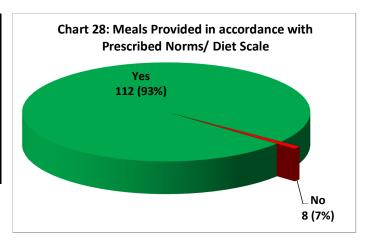


28. Meals Provided in accordance with Prescribed Norms/ Diet Scale

According to Rule 33(1) (JJ Model Rules, 2016), nutrition and diet scale shall be followed by the Child Care Institutions.

Table 28: Meals Provided in accordance with Prescribed Norms/ Diet Scale		
Response	Number	Percent
Yes	112	93.3
No	8	6.7
Total	120	100.0
Based on observation and responses given by		

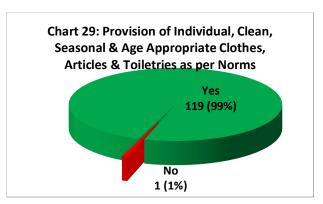




29. Provision of Individual, Clean, Seasonal & Age Appropriate Clothes, Articles & Toiletries as per Norms

According to Rule 30(1) (JJ Model Rules, 2016), minimum standards for clothing and bedding shall be as per the scale and climatic conditions.

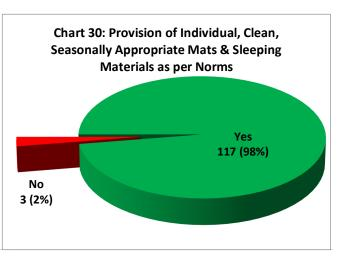
Table 29: Provision of Individual, Clean, Seasonal & Age Appropriate Clothes, Articles & Toiletries as per Norms		
Response	Number	Percent
Yes	119	99.2
No 1 0.8		
Total	120	100.0
Based on responses given by the management of CCIs.		



30. Provision of Individual, Clean, Seasonally Appropriate Mats & Sleeping Materials as per Norms

According to Rule 30(1) (JJ Model Rules, 2016), minimum standards for clothing and bedding shall be as per the scale and climatic conditions.

Table 30: Provision of Individual, Clean, Seasonally Appropriate Mats & Sleeping Materials as per Norms		
Response	Number	Percent
Yes	117	97.5
No	3	2.5
Total	120	100.0
Based on responses given by the management of CCIs.		

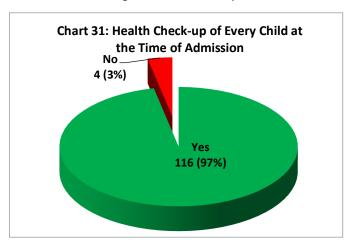


31. Health Check-up of Every Child at the Time of Admission

According to Rule 34[3(i)] (JJ Model Rules, 2016), every Child Care Institution shall arrange for medical examination of each child admitted in an institution by the Medical Officer within twenty-four hours of admission and in special cases or medical emergencies immediately.

Table 31: Health Check-up of Every Child at the Time of Admission		
Response	Number	Percent
Yes	116	96.7
No	4	3.3
Total	120	100.0
Based on responses given by the management		

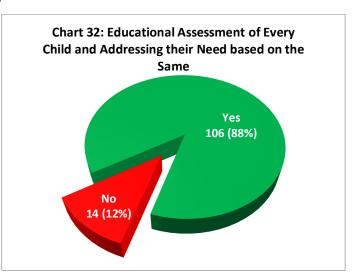
of CCIs.



32. Educational Assessment of Every Child and Addressing their Need based on the Same

According to Rule 36(4) (JJ Model Rules, 2016), specialized trainers and experts shall be appointed to cater to the educational needs of children with special needs either physical or mental. Learning disorders shall be identified, assessed and reported in the Individual Care Plan. Further assistance shall be given to the child by trained professionals.

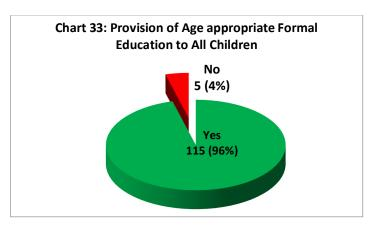
Table 32: Educational Assessment of Every Child and Addressing their Need based on			
the Same			
Response	Number	Percent	
Yes	106	88.3	
No	14	11.7	
Total 120 100.0			
Based on observation, records and responses given by the management of CCIs.			



33. Provision of Age-appropriate Formal Education to All Children

According to Rule 36(1) (JJ Model Rules, 2016), every child care institution shall provide education to all children according to the age and ability, both inside the institution and outside, as per requirement.

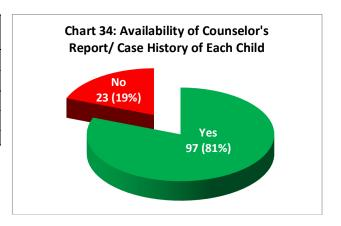
Table 33: Provision of Age appropriate Formal Education to All Children		
Response	Number	Percent
Yes	115	95.8
No	5	4.2
Total	120	100.0
Based on responses given by the management of CCIs.		



34. Availability of Counselor's Report/ Case History of Each Child

- According to Rule 73[3(v)], every Child Care Institution shall maintain Case History form of each child under the JJ Model rules, 2016.
- According to Rule 73[3(vii)], every Child Care Institution shall maintain Counselor's report of each child under the JJ Model rules, 2016.

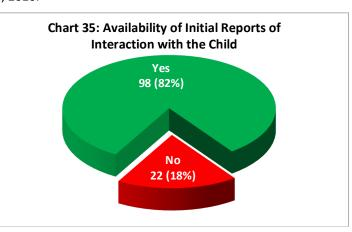
Table 34: Availability of Counselor's Report/ Case History of Each Child				
Response Number Percent				
Yes	97	80.8		
No 23 19.2				
Total 120 100.0				
Based on records of CCIs.				



35. Availability of Initial Reports of Interaction with the Child

According to Rule 73[1(ix)], every Child Care Institution shall maintain initial reports of interaction with the child under the JJ Model rules, 2016.

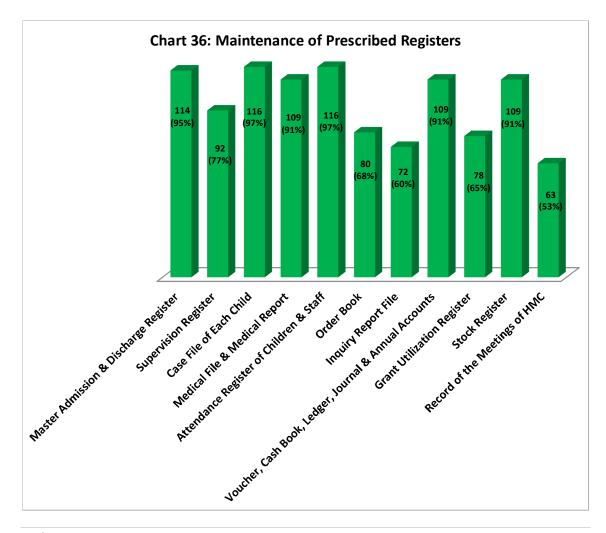
Table 35: Availability of Initial Reports of Interaction with the Child				
Response	Number	Percent		
Yes	98	81.7		
No 22 18.3				
Total 120 100.0				
Based on records of CCIs.				



36. Maintenance of Prescribed Registers

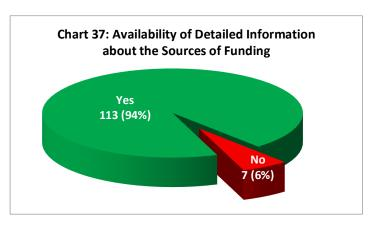
According to Rule 77(1), the Person-In-Charge shall maintain registers and forms under the JJ Model rules, 2016.

Table 36: Maintenance of Prescribed Registers			
Prescribed Registers	Count	%	
Master Admission & Discharge Register	114	95.0%	
Supervision Register	92	76.7%	
Case File of Each Child	116	96.7%	
Medical File & Medical Report	109	90.8%	
Attendance Register of Children & Staff	116	96.7%	
Order Book	80	66.7%	
Inquiry Report File	72	60.0%	
Voucher, Cash Book, Ledger, Journal & Annual Accounts	109	90.8%	
Grant Utilization Register	78	65.0%	
Stock Register	109	90.8%	
Record of the Meetings of HMC	63	52.5%	
The total of percentages may exceed 100 due to multiple responses. Based on records of CCIs.			



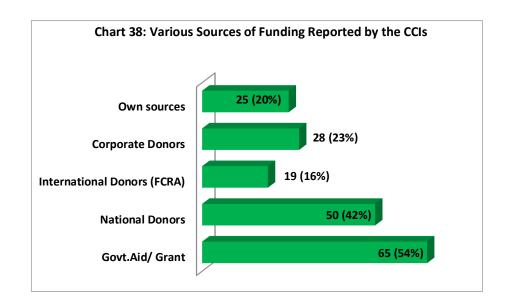
37. Availability of Detailed Information about the Sources of Funding

Table 37: Availability of				
Detailed Information about				
the Sources of Funding				
Response Number Percent				
Yes 113 94.2				
No 7 5.8				
Total 120 100.0				
Based on records of CCIs.				



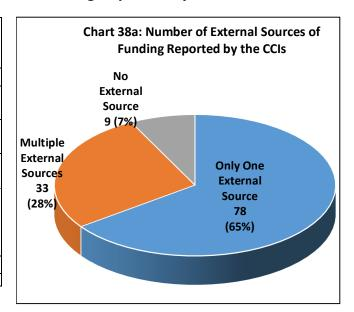
38. Various Sources of Funding Reported by the CCIs

Table 38: Various Sources of Funding Reported by the CCIs			
		Yes	
Sources of Funding	Cor	unt	%
Govt. Aid/ Grant	6	5	54.2%
National Donors	5	0	41.7%
International Donors (FCRA)	1	.9	15.8%
Corporate Donors	2	.8	23.3%
Own sources	2	.5	20.8%
The total of percentages may exceed 100 due to multiple res	ponses.		
Based on responses given by the management of CCIs.			



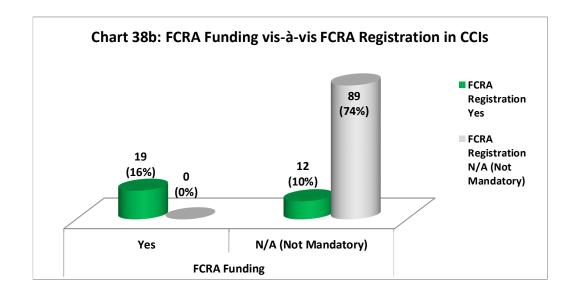
38a. Number of External Sources of Funding Reported by the CCIs

Table 38a: Number of External Sources of Funding Reported by the CCIs		
Number of	Υ	'es
External Sources of		
Funding	Count	%
Only One External	78	65.0
Source	76	03.0
Multiple External	33	27.5
Sources	33	27.3
No External Source		
(Run solely	9	7.5
through Own	9	7.5
Sources)		
Total	120	100.0
Based on records of CCIs.		



38b. FCRA Funding vis-à-vis FCRA Registration in CCIs

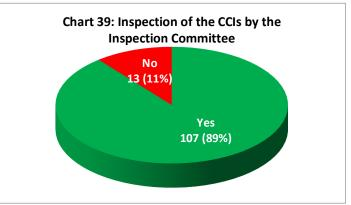
Table 38b: FCRA Funding vis-à-vis FCRA Registration in CCIs				
		FCRA Funding		Tatal
		Yes N/A (Not Mandatory)		Total
FCRA	Yes	19	12	31
Registration	N/A (Not Mandatory)	0 89 89		
Total 19 101 120				
Based on records of CCIs.				



39. Inspection of the CCIs by the Inspection Committee

According to Rule 73(4), the State Inspection Committee shall carry out random inspections of the institutions housing children to determine whether such institution is housing children in need of care and protection.

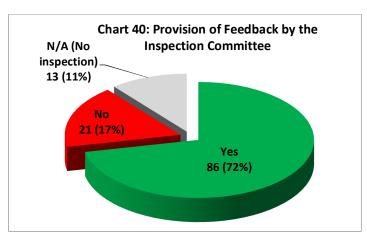
Table 39: Inspection of the CCIs by the Inspection Committee				
Response	Number	Percent		
Yes	107	89.2		
No 13 10.8				
Total 120 100.0				
Based on records of CCIs.				



40. Provision of Feedback by the Inspection Committee

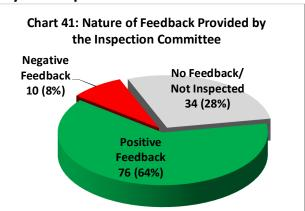
According to Rule 73(4), the State Inspection Committee shall carry out random inspections of the institutions housing children to determine whether such institution is housing children in need of care and protection.

Table 40: Provision of Feedback by the Inspection Committee			
Response	Number	Percent	
Yes	86	71.7	
No	21	17.5	
N/A (No inspection)	· 1 13 10 X		
Total 120 100.0			
Based on records of CCIs.			



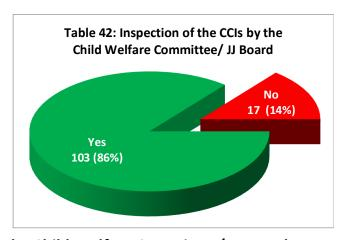
41. Nature of Feedback Provided by the Inspection Committee

Table 41: Nature of Feedback Provided				
by the Inspect	ion Commi	ttee		
Feedback	Feedback Number Percent			
Positive Feedback	76	63.3		
Negative 10 8.3				
Negative 34 28.3				
Total 120 100.0				
Based on observation and records of CCIs.				



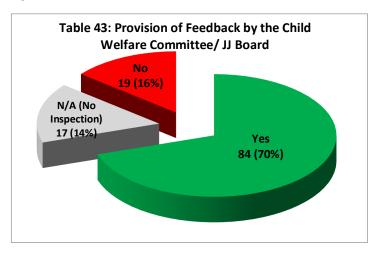
42. Inspection of the CCIs by the Child Welfare Committee/ JJ Board

Table 42: Inspection of the CCIs by the Child Welfare Committee/ JJ				
	Board			
Response	Number	Percent		
Yes	103	85.8		
No 17 14.2				
Total 120 100.0				
Based on records of CCIs.				



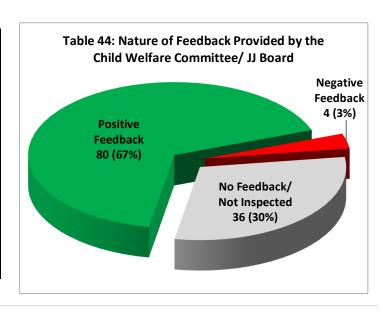
43. Provision of Feedback by the Child Welfare Committee/ JJ Board

Table 43: Provision of Feedback by the Child Welfare Committee/ JJ Board				
Response	Number	Percent		
Yes	84	70.0		
No	19 15.8			
N/A (No Inspection) 17 14.2				
Total 120 100.0				
Based on records of CCIs.				



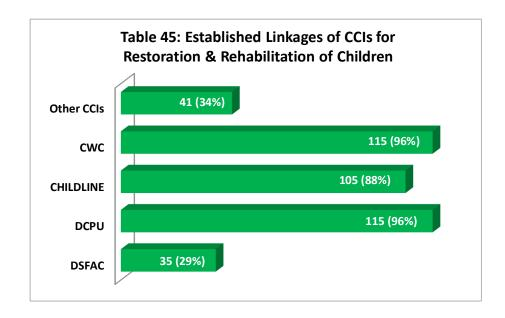
44. Nature of Feedback Provided by the Child Welfare Committee/ JJ Board

Table 44: Nature of Feedback Provided by the Child Welfare Committee/ JJ Board					
Feedback	Number	Percent			
Positive Feedback	80	66.7			
Negative Feedback	4	3.3			
No Feedback/ Not Inspected	36	30.0			
Total	120	100.0			
Based on records of CCIs.					



45. Established Linkages of CCIs for Restoration & Rehabilitation of Children

Table 45: Established Linkages of CCIs for Restoration & Rehabilitation of Children					
Linkage	Count	%			
Other CCIs	41	34.2%			
CWC	115	95.8%			
CHILDLINE	105	87.5%			
DCPU	115	95.8%			
DSFAC	35	29.2%			
The total of percentages may exceed 100 due to multiple responses. Based on records and responses given by the management of CCIs.					



* * * * *