# State Report : Delhi (Key Findings at a Glance)

Submitted to :

National Commission for Protection of Child Rights, 5<sup>th</sup> Floor, Chanderlok Building, 36, Janpath, New Delhi 110001

Submitted by :



Social Audit of CCIs

# State Report : Delhi (Key Findings at a Glance)

Submitted to :

National Commission for Protection of Child Rights, 5<sup>th</sup> Floor, Chanderlok Building, 36, Janpath, New Delhi 110001

Submitted by :



# **Contents:** List of Tables

Table -1 :	Type of CCIs	1
Table -2 :	Distribution of CCIs by the Gender of Children	1
Table -3 :	Type of Management of CCI	2
Table -4 :	Registration of CCIs under SR/ Trust/ Companies Act	2
Table -5 :	Registration of CCIs under JJ Act	2
Table -6 :	Constitution of Management Committee (MC)	3
Table -7 :	MC Meetings Conducted as per JJ Act	3
Table -8 :	Proportion of CCIs having Adequate Staffing as per JJ Act	4
Table -9 :	Training Organised for the Staff on Key Topics	5
Table -10 :	Physical Infrastructure as per JJ Act	5
Table -11 :	Display of Essential Details	6
Table -12 :	Availability of Clear Guidelines regarding Access of Staff/ Visitors in Identified Are	as 7
Table -13 :	Privacy in Toilets and Bathing Areas	7
Table -14 :	Availability of Basic Emergency Medical Care Equipment	8
Table -15 :	Availability of Child Friendly Exclusive Bathrooms/ Bathing Areas as per Norms.	8
Table -16 :	Availability of Child Friendly Exclusive Toilets as per Norms	9
Table -17 :	Availability of Safe & Purified Drinking Water Storage	9
Table -18 :	Availability and Accessibility of Enough/ Safe Toys for Children	10
Table -19 :	Availability and Provision of Individual Beds to Children	10
Table -20 :	Segregation of Children according to Age-Group for Stay & Activities	10
Table -21 :	Availability of Written Child Protection Policy	11
Table -22 :	Adherence to the Child Protection Policy by Staff & Management	11
Table -23 :	Availability of Grievance Redressal Mechanisms	12
Table -24 :	Adequate Measures to Prevent Any Form of Physical/ Emotional Abuse of Children th Results in Mental or Physical Pain/ Discomfort/ Trauma	nat 12
Table -25 :	Following of a Daily Routine of Activities	13

Table -26:	Daily routine Prepared in Consultation with the Children's Committee and/ or with	
	Children's Participation	13
Table -27 :	Meals Planned in Consultation with Children	14
Table -28 :	Meals Provided in accordance with Prescribed Norms/ Diet Scale	14
Table -29 :	Provision of Individual, Clean, Seasonal & Age Appropriate Clothes, Articles & Toilet as per Norms	ries 14
Table -30 :	Provision of Individual, Clean, Seasonally Appropriate Mats & Sleeping Materials as Norms	per 15
Table -31:	Health Check-up of Every Child at the Time of Admission	15
Table -32 :	Educational Assessment of Every Child and Addressing their Need based on the Same	16
Table -33 :	Provision of Age appropriate Formal Education to All Children	16
Table -34 :	Availability of Counselor's Report/ Case History of Each Child	17
Table -35:	Availability of Initial Reports of Interaction with the Child	17
Table -36 :	Maintenance of Prescribed Registers	18
Table -37:	Availability of Detailed Information about the Sources of Funding	19
Table -38:	Various Sources of Funding Reported by the CCIs	19
Chart -38a:	Number of Sources of Funding Reported by the CCIs	20
Chart -38b :	FCRA Funding vis-à-vis FCRA Registration in CCIs	20
Table -39 :	Inspection of the CCIs by the Inspection Committee	21
Table -40 :	Provision of Feedback by the Inspection Committee	21
Table -41 :	Nature of Feedback Provided by the Inspection Committee	22
Table -42:	Inspection of the CCIs by the Child Welfare Committee/ JJ Board	22
Table -43 :	Provision of Feedback by the Child Welfare Committee/ JJ Board	22
Table -44 :	Nature of Feedback Provided by the Child Welfare Committee/ JJ Board	23
Table -45 :	Established Linkages of CCIs for Restoration & Rehabilitation of Children	23

# **Contents:** List of Charts

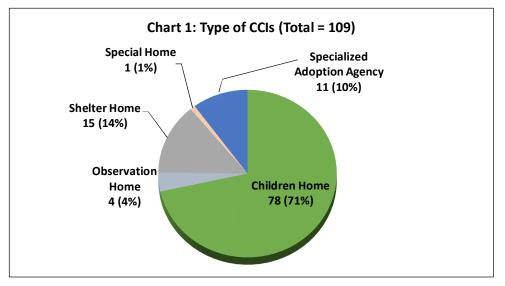
Chart -1 :	Type of CCIs	1
Chart -2 :	Distribution of CCIs by the Gender of Children	2
Chart -3 :	Type of Management of CCI	2
Chart -4 :	Registration of CCIs under SR/ Trust/ Companies Act	3
Chart -5 :	Registration of CCIs under JJ Act	3
Chart -6 :	Constitution of Management Committee (MC)	4
Chart -7 :	MC Meetings Conducted as per JJ Act	4
Chart -8 :	Proportion of CCIs having Adequate Staffing as per JJ Act	5
Chart -9 :	Training Organized for the Staff on Key Topics	6
Chart -10 :	Physical Infrastructure as per JJ Act	7
Chart -11 :	Display of Essential Details	8
Chart -12 :	Availability of Clear Guidelines regarding Access of Staff/ Visitors in Identified Are	eas 8
Chart -13 :	Privacy in Toilets and Bathing Areas	9
Chart -14 :	Availability of Basic Emergency Medical Care Equipment	9
Chart -15 :	Availability of Child Friendly Exclusive Bathrooms/ Bathing Areas as per Norms.	10
Chart -16 :	Availability of Child Friendly Exclusive Toilets as per Norms	11
Chart -17 :	Availability of Safe & Purified Drinking Water Storage	11
Chart -18 :	Availability and Accessibility of Enough/ Safe Toys for Children	12
Chart -19 :	Availability and Provision of Individual Beds to Children	12
Chart -20 :	Segregation of Children according to Age-Group for Stay & Activities	13
Chart -21 :	Availability of Written Child Protection Policy	13
Chart -22 :	Adherence to the Child Protection Policy by Staff & Management	14
Chart -23 :	Availability of Grievance Redressal Mechanisms	14
Chart -24 :	Adequate Measures to Prevent Any Form of Physical/ Emotional Abuse of Children th Results in Mental or Physical Pain/ Discomfort/ Trauma	hat 15
Chart -25 :	Following of a Daily Routine of Activities	15

Daily routine $\ensuremath{Prepared}$ in Consultation with the Children's Committee and/ or with	
Children's Participation	16
Meals Planned in Consultation with Children	16
Meals Provided in accordance with Prescribed Norms/ Diet Scale	17
Provision of Individual, Clean, Seasonal & Age Appropriate Clothes, Articles & Toilet as per Norms	ries 17
Provision of Individual, Clean, Seasonally Appropriate Mats & Sleeping Materials as Norms	per 18
Health Check-up of Every Child at the Time of Admission	18
Educational Assessment of Every Child and Addressing their Need based on the Same	19
Provision of Age appropriate Formal Education to All Children	19
Availability of Counselor's Report/ Case History of Each Child	20
Availability of Initial Reports of Interaction with the Child	20
Maintenance of Prescribed Registers	21
Availability of Detailed Information about the Sources of Funding	22
Various Sources of Funding Reported by the CCIs	22
Number of Sources of Funding Reported by the CCIs	23
FCRA Funding vis-à-vis FCRA Registration in CCIs	24
Inspection of the CCIs by the Inspection Committee	24
Provision of Feedback by the Inspection Committee	25
Nature of Feedback Provided by the Inspection Committee	25
Inspection of the CCIs by the Child Welfare Committee/ JJ Board	26
Provision of Feedback by the Child Welfare Committee/ JJ Board	27
Nature of Feedback Provided by the Child Welfare Committee/ JJ Board	27
Established Linkages of CCIs for Restoration & Rehabilitation of Children	28
	Children's Participation Meals Planned in Consultation with Children Meals Provided in accordance with Prescribed Norms/ Diet Scale Provision of Individual, Clean, Seasonal & Age Appropriate Clothes, Articles & Toilet as per Norms Provision of Individual, Clean, Seasonally Appropriate Mats & Sleeping Materials as Norms Health Check-up of Every Child at the Time of Admission Educational Assessment of Every Child and Addressing their Need based on the Same Provision of Age appropriate Formal Education to All Children Availability of Counselor's Report/ Case History of Each Child Maintenance of Prescribed Registers Availability of Initial Reports of Interaction with the Child Maintenance of Prescribed Registers Availability of Detailed Information about the Sources of Funding. Various Sources of Funding Reported by the CCIs Number of Sources of Funding Reported by the CCIs Inspection of the CCIs by the Inspection Committee Nature of Feedback by the Inspection Committee Nature of Feedback Provided by the Inspection Committee Inspection of the CCIs by the Child Welfare Committee/ JJ Board Nature of Feedback Provided by the Child Welfare Committee/ JJ Board Nature of Feedback Provided by the Child Welfare Committee/ JJ Board

### 1. Type of CCIs (Total = 109)

There are five types of Juvenile Justice Institutions/ Child Care Institutions (CCI) that exist in India – Children's Home/ Fit Facility, Shelter Home/ Open Shelter, Specialized Adoption Agency, Observation Home, and Special Home/ Place of Safety. The following table (Table 1) gives the CCI wise break-up for the state of Delhi.

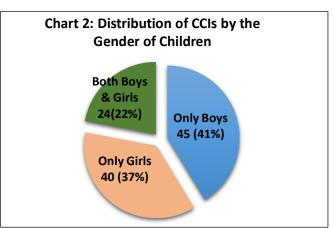
Table 1: Types of CCIs			
CCI Type	Count	%	
Children Home	78	71.6%	
Observation Home	4	3.7%	
Shelter Home	15	13.8%	
Special Home	1	0.9%	
Specialized Adoption Agency	11	10.1%	
Based on observation and records of CCIs.			



### 2. Distribution of CCIs by the Gender of Children

Delhi has a total of 109 CCIs for accommodating children; either girls or boys or both. The Table below (Table 2) gives details of the distribution of CCIs by the gender of the children.

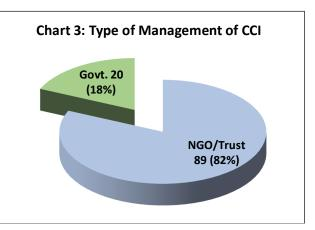
Table 2: Distribution of CCIs by the Gender of Children				
Gender Type	Number	Percent		
Only Boys	45	41.3		
Only Girls	40	36.7		
Both Boys &	24	22.0		
Girls				
Total	109	100.0		
Based on observation and records of CCIs.				



### 3. Type of Management of CCI

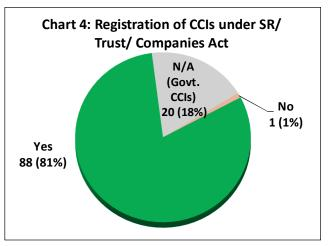
As per the provisions laid out under Section 50(1) of JJ Act 2015, CCIs could be established by every district or group of districts, either by itself or through voluntary or non-governmental organizations. The CCI wise break-up on basis of type of management is tabulated below (Table 3).

Table 3: Type of Management of CCI			
Management Type	Number	Percent	
NGO/ Trust	89	81.7	
Government	20	18.3	
Total	109	100.0	
Based on responses of the management of CCIs.			



### 4. Registration of CCIs under SR/ Trust/ Companies Act

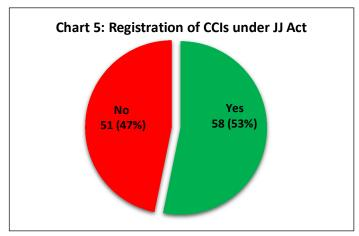
Table 4: Registration of CCIs under SR/ Trust/ Companies Act			
Response	Number	Percent	
Yes	88	80.7	
No	1	0.9	
N/A* (Government CCIs)	20	18.3	
Total	109	100.0	
*: Government CCIs need not be registered under SR/ Trust/ Companies Act. Based on records and responses given by the management of CCIs.			



### 5. Registration of CCIs under JJ Act

According to Rule 21 (JJ Model Rules, 2016) and Section 41 (JJ Act, 2015), at the time of registration, the State Government shall determine and record capacity & purpose of the institution; and shall register the institution as a Children's Home/Open Shelter/Specialized Adoption Agency/ Observation Home/ Special Home (Place of Safety), as the case may be.

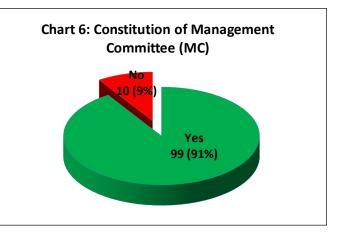
Table 5: Registration of CCIs under JJ Act			
Response	Number	Percent	
Yes	58	53.2	
No	51	46.8	
Total 109 100.0			
Based on records and responses given by the management of CCIs.			



### 6. Constitution of Management Committee (MC):

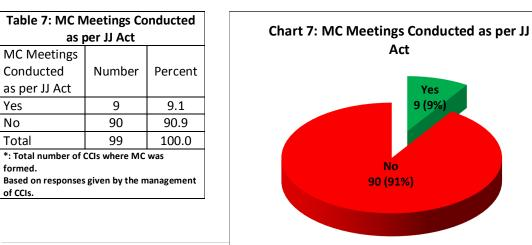
According to the JJ Model Rules, 2016; Rule 39(1), every Child Care Institution shall have a Management Committee for the management of the institution and monitoring the progress of every child.

Table 6: Constitution of Management Committee (MC)			
Response	Number	Percent	
Yes	99	90.8	
No	10	9.2	
Total	109	100.0	
Based on responses given by the management of CCIs.			



### 7. MC Meetings Conducted as per JJ Act

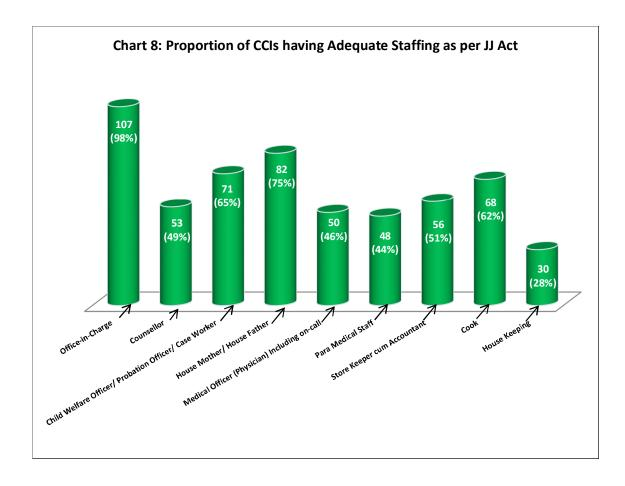
According to the JJ Model Rules, 2016; Rule 39(4), the Management Committee shall meet at least once every month to consider and review the functioning of Child Care Institution.



### 8. Proportion of CCIs having Adequate Staffing as per JJ Act

According to the JJ Model Rules, 2016, staffing pattern for a Child Care Institution has been specified in Rule 26(7). The number of posts in each category of staff shall be fixed on the basis of capacity of the institution and shall proportionately increase with the increase in the capacity of the institution [Rule 26(3)]. Abiding by these rules, the staffing pattern was thus adjusted for Child Care Institutions covered in this study.

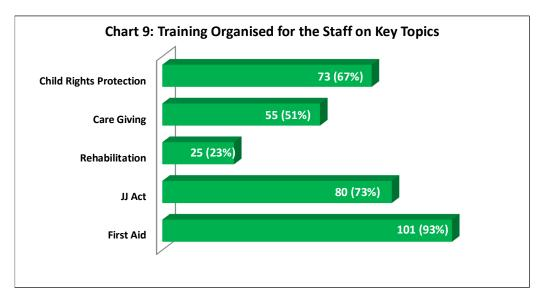
Table 8 : Proportion of CCIs having Adequate Staffing as per JJ Act			
Ctoff Demonsel	Ye	Yes	
Staff Personnel	Count	%	
Office-in-Charge	107	98.2%	
Counsellor	53	48.6%	
Child Welfare Officer/ Probation Officer/ Case Worker	71	65.1%	
House Mother/ House Father	82	75.2%	
Medical Officer (Physician) Including on-call	50	45.9%	
Para Medical Staff	48	44.0%	
Store Keeper cum Accountant	56	51.4%	
Cook	68	62.4%	
House Keeping	30	27.5%	
The total of percentages may exceed 100 due to multiple responses. Based on observation and records of CCIs.			



### 9. Training Organized for the Staff on Key Topics

According to Rule 89(1) [JJ Model Rules, 2016], the State Government shall provide for training of personnel appointed under the Act and the rules and each category of staff, keeping in view with their statutory responsibilities and specific job requirements. In addition, Rule 34[3(vi]) suggests that every institution to have first aid kit and all staff to be trained in handling first aid.

Table 9: Training Organized for the Staff on Key Topics				
Kay Tanica	Yes			
Key Topics	Count	%		
Child Rights Protection	73	67.0%		
Care Giving	55	50.5%		
Rehabilitation	25	22.9%		
JJ Act	80	73.4%		
First Aid 101 92.7%				
The total of percentages may exceed 100 due to multiple responses. Based on records of CCIs.				

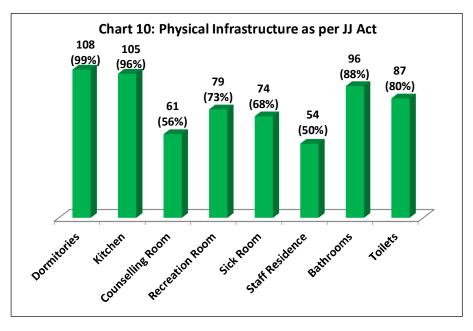


### 10. Physical Infrastructure as per JJ Act

According to Rule 10(i) (JJ Model Rules, 2016), all institutions shall make provision of first-aid kit, fire extinguishers in kitchen, recreation room, dormitories, store rooms and counseling room.

Table 10: Physical Infrastructure as per JJ Act		
Physical Infrastructure	Yes	
	Count	%
Dormitories	108	99.1%
Kitchen	105	96.3%
Counseling Room	61	56.0%
Recreation Room	79	72.5%
Sick Room	74	67.9%

Table 10: Physical Infrastructure as per JJ Act			
Physical Infrastructure		Yes	
	Count	%	
Staff Residence	54	49.5%	
Bathrooms	96	88.1%	
Toilets	87	79.8%	
The total of percentages may exceed 100 due to multiple responses.			
Based on observation of CCIs.			

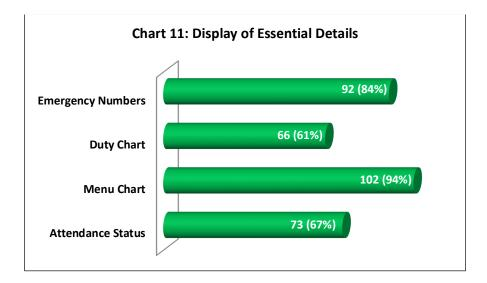


### **11.** Display of Essential Details

- According to Rule 67[5(iii)] (JJ Model Rules, 2016), a duty roster shall be prepared and displayed at some prominent place in the premises of the Child Care Institution by the Person-in-charge.
- According to Rule 33(5) (JJ Model Rules, 2016), the menu for the day shall be prepared in consultation with the Children's Committee and shall be displayed in the dining hall.

Table 11: Display of Essential Details			
Essential Details	Yes		
	Count	%	
Emergency Numbers	92	84.4%	
Duty Chart	66	60.6%	
Menu Chart	102	93.6%	
Attendance Status 73 67.0%			
The total of percentages may exceed 100 due to multiple responses. Based on observation of CCIs.			


- According to Rule 77(1) (JJ Model Rules, 2016), the Person-In-Charge shall maintain registers and forms under the JJ Model rules, 2016.
- According to Rule 36(5) (JJ Model Rules, 2016), regularity of the education programme and attendance of the children shall be ensured.



### **12.** Availability of Clear Guidelines regarding Access of Staff/ Visitors in Identified Areas

According to Rule 78(5), the Person-In-Charge shall take all steps to inform the visitors to maintain the dignity of the children.

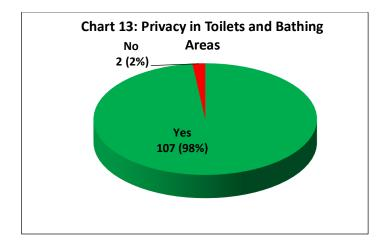
Table 12: Availability of Clear Guidelines regarding Access of Staff/ Visitors in Identified Areas		
Response	Number	Percent
Yes	66	60.6
No 43 39.4		
Total 109 100.0		
Based on observation of CCIs.		



### 13. Privacy in Toilets and Bathing Areas

According to Rule 67(12) [JJ Model Rules, 2016], Closed Circuit Television cameras may be installed at all key points such as all entry and exit points to the Child Care Institution, reception, corridors, kitchen, pantry or store room, dormitories, entry and exit points of the washrooms with due regard to the privacy and dignity of the children.

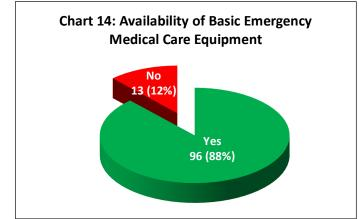
Table 13: Privacy in Toilets and Bathing Areas		
Response	Number	Percent
Yes	107	98.2
No	2	1.8
Total	109	100.0
Based on observation of CCIs.		



### 14. Availability of Basic Emergency Medical Care Equipment

According to Rule 34(6) [JJ Model Rules, 2016], the State Government through the District Child Protection Unit shall make provisions for those children diagnosed with special problems such as hormonal problems, immuno-compromised diseases, physical and mental disabilities on the recommendation of the medical officer.

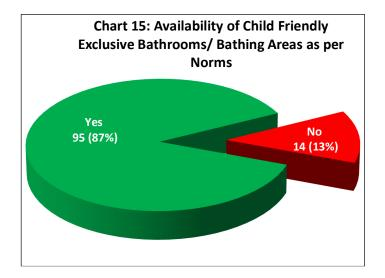
Table 14: Availability of Basic Emergency Medical Care Equipment		
Response	Number	Percent
Yes	96	88.1
No	13	11.9
Total 109 100.0		
Based on observation of CCIs.		



## 15. Availability of Child Friendly Exclusive Bathrooms/ Bathing Areas as per Norms

According to Rule 31[1(viii)] (JJ Model Rules, 2016), every Child Care Institution shall have sufficient number of well-lit and airy bathrooms with proper fittings in the proportion of at least one bath room for ten children.

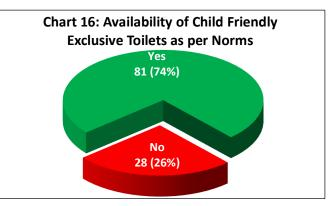
Table 15: Availability of Child Friendly Exclusive Bathrooms/ Bathing Areas as per Norms			
Response	Number	Percent	
Yes	95	87.2	
No 14 12.8			
Total	109	100.0	
Based on observation of CCIs.			



### 16. Availability of Child Friendly Exclusive Toilets as per Norms

According to Rule 31[1(vii)] (JJ Model Rules, 2016), every Child Care Institution shall have sufficient number of well-lit and airy toilets with proper fittings in the proportion of at least one toilet for seven children.

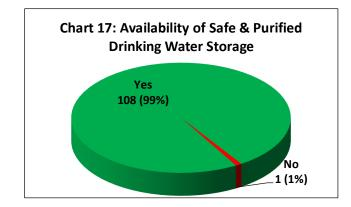
Table 16: Availability of Child Friendly Exclusive Toilets as per Norms		
Response	Number	Percent
Yes	81	74.3
No	28	25.7
Total	109	100.0
Based on observation of CCIs.		



### 17. Availability of Safe & Purified Drinking Water Storage

According to Rule 31[1(i)] (JJ Model Rules, 2016), every Child Care Institution shall have sufficient treated drinking water; water filters or RO shall be installed at multiple locations in the premises for easy access such as kitchen, dormitory, recreational rooms etc.

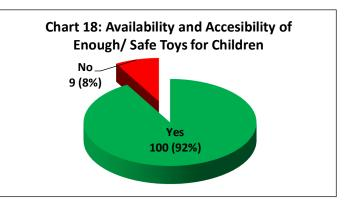
Table 17: Availability of Safe & Purified Drinking Water Storage		
Response	Number	Percent
Yes	108	99.1
No	1	0.9
Total	109	100.0
Based on observation of CCIs.		



### 18. Availability and Accessibility of Enough/ Safe Toys for Children

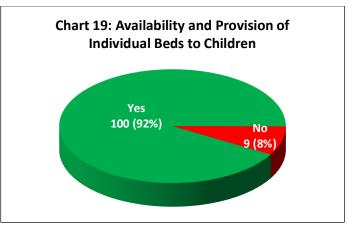
According to Rule 38(2) (JJ Model Rules, 2016), sufficient space shall be made available for outdoor sports and games.

Percent		
91.7		
8.3		
100.0		
Based on observation of CCIs.		



### 19. Availability and Provision of Individual Beds to Children

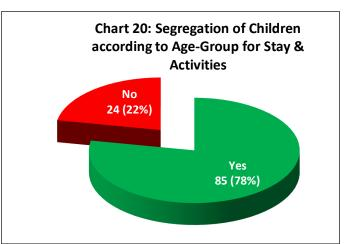
Table 19: Availability and Provision of Individual Beds to Children		
Response	Number	Percent
Yes	100	91.7
No 9 8.3		
Total	109	100.0
Based on observation of CCIs.		



### 20. Segregation of Children according to Age-Group for Stay & Activities

According to Rule 39(2) (JJ Model Rules, 2016), in order to ensure proper care and treatment as per the individual care plans, children shall be grouped on the basis of age, nature of offence or kind of care required, physical and mental health and length of stay.

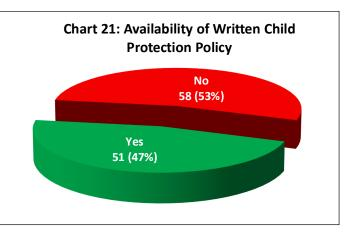
Table 20: Segregation of Children according to Age- Group for Stay & Activities		
Response	Number	Percent
Yes	85	78.0
No	24	22.0
Total 109 100.0		
Based on observation of CCIs.		



### 21. Availability of Written Child Protection Policy

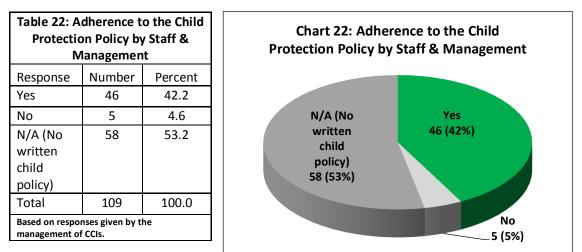
According to Rule 29(3) (JJ Model Rules, 2016), every Child Care Institution shall keep a copy of the Act and the rules framed by the State Government, for use by both the staff and children residing therein.

Table 21: Availability of Written Child Protection Policy		
Response	Number	Percent
Yes	51	46.8
No	58	53.2
Total	109	100.0
Based on observation of CCIs.		



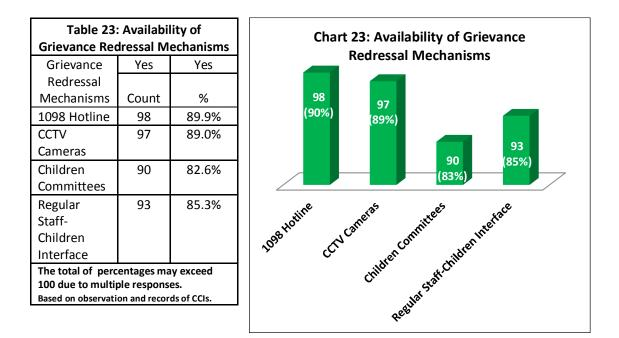
### 22. Adherence to the Child Protection Policy by Staff & Management

According to Rule 29(3) (JJ Model Rules, 2016), every Child Care Institution shall keep a copy of the Act and the rules framed by the State Government, for use by both the staff and children residing therein



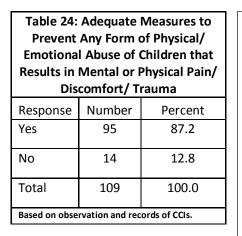
### 23. Availability of Grievance Redressal Mechanisms

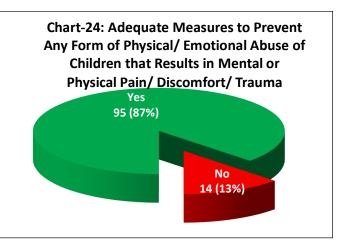
According to Rule 39(5) (JJ Model Rules, 2016), the Management Committee shall set up a complaint and redressal mechanism in every Child Care Institution and a Children's Suggestion Box shall be installed in every institution at a place easily accessible to children away from the office set up and closer to the residence or rooms or dormitories of the children.



### 24. Adequate Measures to Prevent Any Form of Physical/ Emotional Abuse of Children that Results in Mental or Physical Pain/ Discomfort/ Trauma

According to Rule 76(1) (JJ Model Rules, 2016), every Child Care Institution shall evolve a system of ensuring that there is no abuse, neglect and maltreatment and shall include the staff who is aware of what constitutes abuse, neglect and maltreatment, and their early indication and how to respond to these abuses.

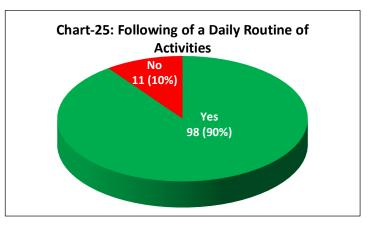




### 25. Following of a Daily Routine of Activities

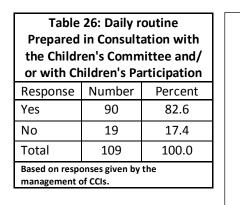
According to Rule 32(1)/ Rule 69 [L(2)] (JJ Model Rules, 2016), every Child Care Institution shall have a daily routine for children developed in consultation with the Children's Committees, which shall be prominently displayed at various places within the Child Care Institution.

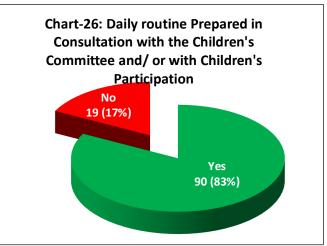
Table 25: Following of a Daily Routine of Activities		
Response	Number	Percent
Yes	98	89.9
No	11	10.1
Total	109	100.0
Based on observation of CCIs.		



### 26. Daily routine Prepared in Consultation with the Children's Committee and/or with Children's Participation

According to Rule 32(1)/ Rule 69 [L(2)] (JJ Model Rules, 2016), every Child Care Institution shall have a daily routine for children developed in consultation with the Children's Committees, which shall be prominently displayed at various places within the Child Care Institution.

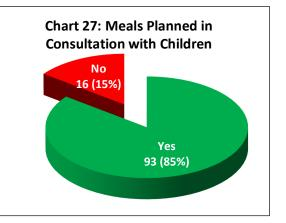




#### 27. Meals Planned in Consultation with Children

According to Rule 33(5) (JJ Model Rules, 2016), the menu for the day shall be prepared in consultation with the Children's Committee and shall be displayed in the dining hall.

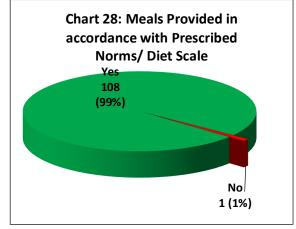
Table 27: Meals Planned in Consultation with Children		
Response	Number	Percent
Yes	93	85.3
No	16	14.7
Total 109 100.0		
Based on observation and responses given by the management of CCIs.		



### 28. Meals Provided in accordance with Prescribed Norms/ Diet Scale

According to Rule 33(1) (JJ Model Rules, 2016), nutrition and diet scale shall be followed by the Child Care Institutions.

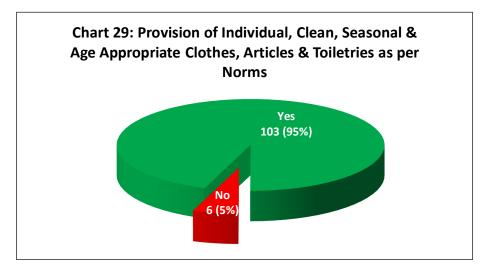
Table 28: Meals Provided in accordance with Prescribed Norms/ Diet Scale			
Response	Response Number Percent		
Yes	108	99.1	
No	1	0.9	
Total	109	100.0	
Based on observation and responses given by the management of CCIs.			



### 29. Provision of Individual, Clean, Seasonal & Age Appropriate Clothes, Articles & Toiletries as per Norms

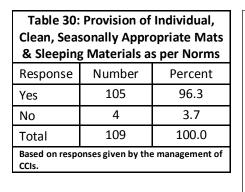
According to Rule 30(1) (JJ Model Rules, 2016), minimum standards for clothing and bedding shall be as per the scale and climatic conditions.

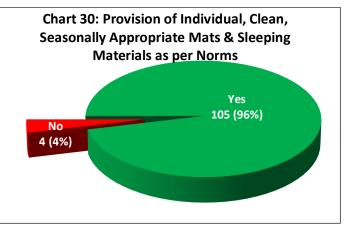
Table 29: Provision of Individual, Clean, Seasonal & Age   Appropriate Clothes, Articles & Toiletries as per Norms			
Response	Number	Percent	
Yes	103	94.5	
No 6 5.5			
Total 109 100.0			
Based on responses given by the management of CCIs.			



### **30.** Provision of Individual, Clean, Seasonally Appropriate Mats & Sleeping Materials as per Norms

According to Rule 30(1) (JJ Model Rules, 2016), minimum standards for clothing and bedding shall be as per the scale and climatic conditions.

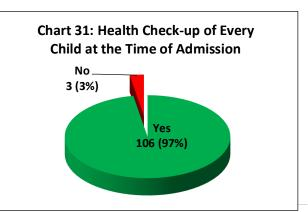




### 31. Health Check-up of Every Child at the Time of Admission

According to Rule 34[3(i)] (JJ Model Rules, 2016), every Child Care Institution shall arrange for medical examination of each child admitted in an institution by the Medical Officer within twenty-four hours of admission and in special cases or medical emergencies immediately.

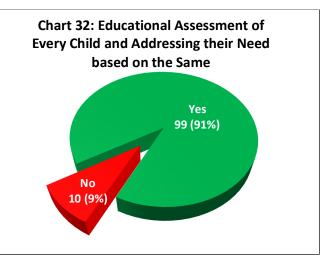
Table 31: Health Check-up of Every Child at the Time of Admission			
Response	Number	Percent	
Yes	106	97.2	
No	3	2.8	
Total 109 100.0			
Based on responses given by the management of CCIs.			



## **32.** Educational Assessment of Every Child and Addressing their Need based on the Same

According to Rule 36(4) (JJ Model Rules, 2016), specialized trainers and experts shall be appointed to cater to the educational needs of children with special needs either physical or mental. Learning disorders shall be identified, assessed and reported in the Individual Care Plan. Further assistance shall be given to the child by trained professionals.

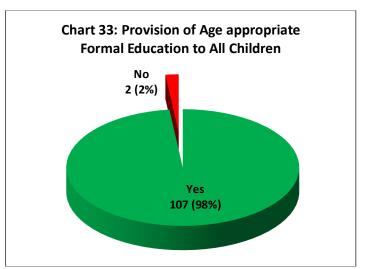
Table 32: Educational Assessment of Every Child and Addressing their Need based on the Same			
Response	Number	Percent	
Yes	99	90.8	
No 10 9.2			
Total 109 100.0			
Based on observation, records and responses given by the management of CCIs.			



### 33. Provision of Age-appropriate Formal Education to All Children

According to Rule 36(1) (JJ Model Rules, 2016), every child care institution shall provide education to all children according to the age and ability, both inside the institution and outside, as per requirement.

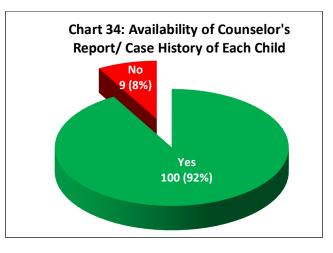
Table 33: Provision of Age appropriate Formal Education to All Children			
Response	Number	Percent	
Yes	107	98.2	
No	2	1.8	
Total 109 100.0			
Based on responses given by the management of CCIs.			



### 34. Availability of Counselor's Report/ Case History of Each Child

- According to Rule 73[3(v)], every Child Care Institution shall maintain Case History form of each child under the JJ Model rules, 2016.
- According to Rule 73[3(vii)], every Child Care Institution shall maintain Counselor's report of each child under the JJ Model rules, 2016.

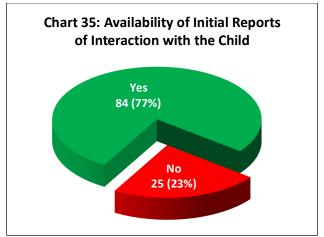
Table 34: Availability of Counselor's Report/ Case History of Each Child		
Response	Number	Percent
Yes	100	91.7
No	9	8.3
Total	109	100.0
Based on records of CCIs.		



### 35. Availability of Initial Reports of Interaction with the Child

According to Rule 73[1(ix)], every Child Care Institution shall maintain initial reports of interaction with the child under the JJ Model rules, 2016.

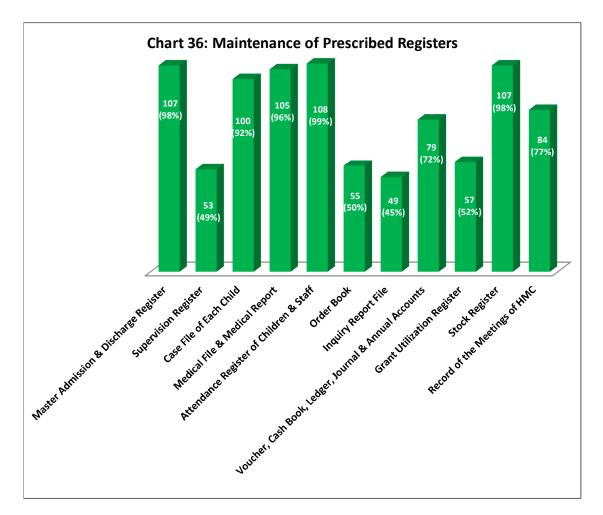
Table 35: Availability of Initial Reports of Interaction with the Child		
Response	Number	Percent
Yes	84	77.1
No	25	22.9
Total	109	100.0
Based on records of CCIs.		



### 36. Maintenance of Prescribed Registers

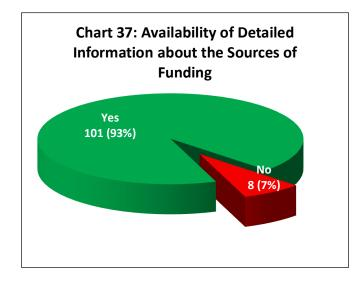
According to Rule 77(1), the Person-In-Charge shall maintain registers and forms under the JJ Model rules, 2016.

Table 36: Maintenance of Prescribed Registers		
Prescribed Registers	Count	%
Master Admission & Discharge Register	107	98.2%
Supervision Register	53	48.6%
Case File of Each Child	100	91.7%
Medical File & Medical Report	105	96.3%
Attendance Register of Children & Staff	108	99.1%
Order Book	55	50.5%
Inquiry Report File	49	45.0%
Voucher, Cash Book, Ledger, Journal & Annual Accounts	79	72.5%
Grant Utilization Register	57	52.3%
Stock Register	107	98.2%
Record of the Meetings of HMC	84	77.1%
The total of percentages may exceed 100 due to multiple responses. Based on records of CCIs.		



#### 37. Availability of Detailed Information about the Sources of Funding

Table 37: Availability of Detailed Information about the Sources of Funding			
Response Number Percent			
Yes	101	92.7	
No	8	7.3	
Total 109 100.0			
Based on records of CCIs.			



#### **38.** Various Sources of Funding Reported by the CCIs

Table 38: Various Sources of Funding Reported by the CCIs			
Sources of Funding		Yes	
Sources of Funding		Count	%
Govt. Aid/ Grant		44	40.4%
National Donors		38	34.9%
International Donors (FCRA)		42	38.5%
Corporate Donors		35	32.1%
Own sources		40	36.7%
The total of percentages may exceed 100 due to multiple resp	ponses.		

Based on responses given by the management of CCIs.

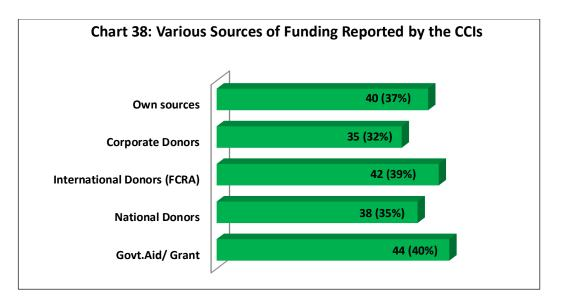
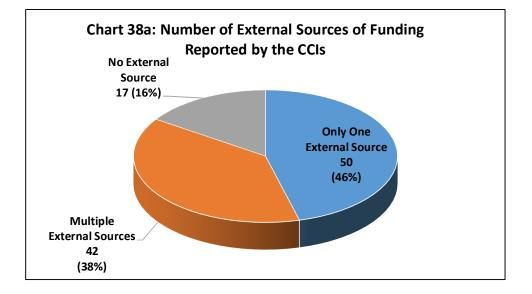


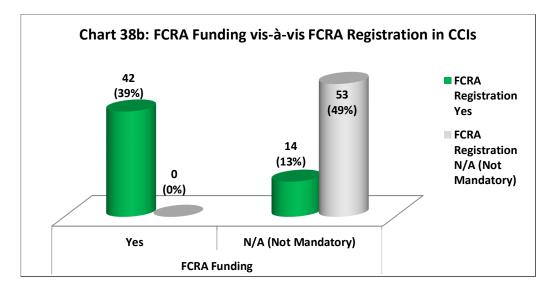
Table 38a: Number of External Sources of Funding Reported by the CCIs		
Number of External Sources of Funding	Yes	
Number of External Sources of Funding	Count	%
Only One External Source	50	45.9
Multiple External Sources	42	38.5
No External Source (Run solely through Own Sources)	17	15.6
Total	109	100.0
Based on records of CCIs.	·	•

### **38a.** Number of External Sources of Funding Reported by the CCIs



### 38b. FCRA Funding vis-à-vis FCRA Registration in CCIs

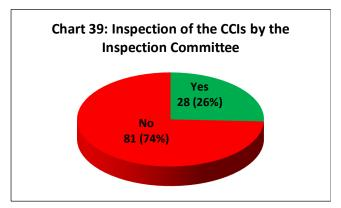
Table 38b: FCRA Funding vis-à-vis FCRA Registration in CCIs				
		FCRA Funding		Tatal
		Yes N/A (Not Mandatory)		Total
FCRA	Yes	42	14	56
Registration	N/A (Not Mandatory)	0	53	53
	Total	42	67	109
Based on records	of CCls.			



### 39. Inspection of the CCIs by the Inspection Committee

According to Rule 73(4), the State Inspection Committee shall carry out random inspections of the institutions housing children to determine whether such institution is housing children in need of care and protection.

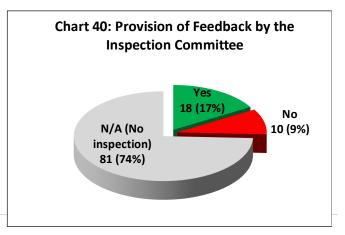
Table 39: Inspection of the CCIs by the Inspection Committee		
Response	Number	Percent
Yes	28	25.7
No	81	74.3
Total	109	100.0
Based on records of CCIs.		



### 40. Provision of Feedback by the Inspection Committee

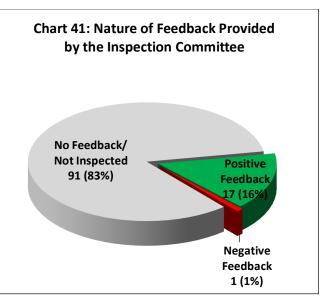
According to Rule 73(4), the State Inspection Committee shall carry out random inspections of the institutions housing children to determine whether such institution is housing children in need of care and protection.

Table 40: Provision of Feedback by the Inspection Committee		
Response	Number	Percent
Yes	18	16.5
No	10	9.2
N/A (No	81	74.3
inspection)		
Total	109	100.0
Based on records of CCIs.		



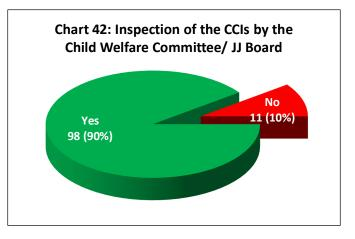
#### 41. Nature of Feedback Provided by the Inspection Committee

Table 41: Nature of Feedback Provided by the Inspection Committee		
Feedback	Number	Percent
Positive	17	15.6
Feedback		
Negative	1	0.9
Feedback		
No Feedback/	91	83.5
Not Inspected		
Total	109	100.0
Based on observation and records of CCIs.		



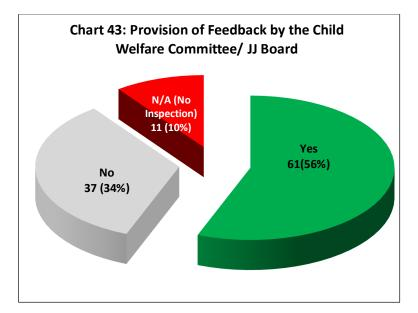
### 42. Inspection of the CCIs by the Child Welfare Committee/ JJ Board

Table 42: Inspection of the CCIs		
by the Child Welfare		
Committee/ JJ Board		
Response	Number	Percent
Yes	98	89.9
No	11	10.1
Total	109	100.0
Based on records of CCIs.		

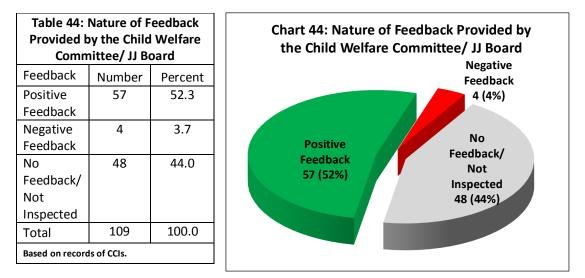


### 43. Provision of Feedback by the Child Welfare Committee/ JJ Board

Table 43: Provision of Feedback by the Child Welfare Committee/ JJ Board		
Response	Number	Percent
Yes	61	56.0
No	37	33.9
N/A (No Inspection)	11	10.1
Total	109	100.0
Based on records of CCIs.		

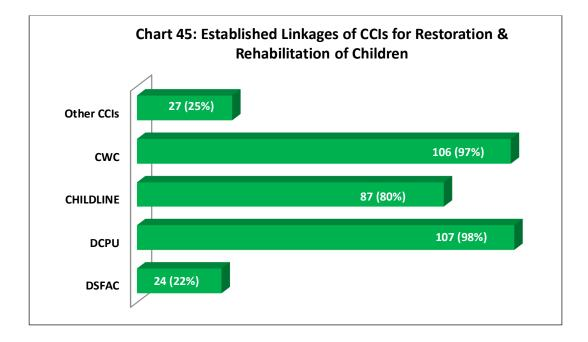


44. Nature of Feedback Provided by the Child Welfare Committee/ JJ Board



### 45. Established Linkages of CCIs for Restoration & Rehabilitation of Children

Linkage	Count	%
Other CCIs	27	24.8%
CWC	106	97.2%
CHILDLINE	87	79.8%
DCPU	107	98.2%
DSFAC	24	22.0%



\* \* \* \*